



#### Introduction

- New presentation format
- Regular information to be presented:
  - Project highlights
  - Month activities
  - Upcoming milestones
  - Project organization key updates
  - Safety and security
  - PCEP construction update

- Wireless Optimization project update
- Schedule
- Risk
- Budget
- Contingency, risk, incentive draw down
- Funding update
- Upcoming JPB action items



### Program Overview



#### **Program Overview**

- San Francisco to San Jose (Tamien Station)
- 51 miles
- Project Cost: \$2.44B
- Revenue Service: Fall 2024



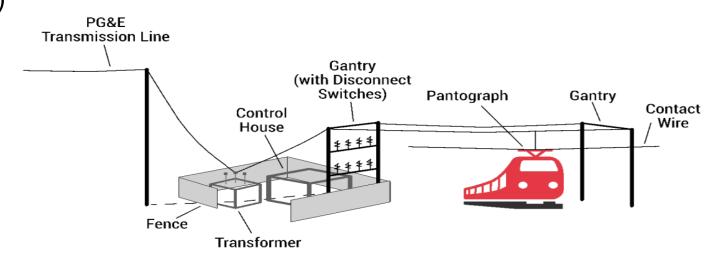


#### **Project Elements**

#### Electrification

- Overhead Contact System (OCS)
- Traction Power Facilities
- Signal System
- Electric Trains
  - 19 7-car train sets (133 cars)

(Note: 96 cars funded by project; 37 cars funded by State TIRCP)



### **Project Benefits**



### **Project Summary**



#### Highlights

- Revenue service date remains fall 2024
- No impact to new adopted budget
- No draw to BBII risk pool, contingency and incentive
- Funding team identified to pursue state and federal resources
- New team organization implemented



#### **December Activities**

- BBII rebaseline schedule
- Started weekly meetings with BBII to manage and mitigate shared risk
- Partnering
  - First executive partnering held December 2021
  - Project level partnering January 2022
- JPB/BBII organization change to address shift from civil to systems integration and testing
- Segment 4 Readiness Review workshop



### **Upcoming Milestones**

Item	Date
Finalize FTA Recovery Plan	January 2022
All Foundations Installed	Winter 2022
Energization of Segment 4	Winter 2022
Major Signal System Cutovers in Segment 2	March 2022
Arrival of First Trainset	Spring 2022
Completion of Segment 4	Spring 2022
Revenue Service Date	Fall 2024



#### Reset Program Organization

- Resources focused on System Integration & Rail Activation
- New executive leadership
  - Acting Executive Director
  - Project Chief
- Legal representation Olson Remcho
- New Program Director and responsible functions:
  - System Integration & Testing
  - Project Delivery
  - Program Controls
  - Rail Activation and Startup

#### Safety and Security

Time Period	Reportable Injury Rate		
Year-to-Date	1.48		
Since Project Start (2017 to Today)	1.95		

Note: National Average Reportable Injury Rate is 2.50

- Public awareness safety campaign January 2022
- Caltrain employees OCS safety awareness training January 2022
- BBII OCS safety awareness training (Look Up and Live) February 2022
- OCS awareness included in TASI roadway worker protection training
- OCS awareness training transit police
- Continued collaboration with San Jose / Santa Clara Fire Departments
- Contractors / subcontractors COVID-19 plans meeting federal, state and local requirements




### Construction Update



#### **Overhead Contact System**

- Foundations (3,092 total)
  - Segments 2, 3 and 4: Complete
  - Segment 1: 25 Foundations Remaining
- Poles (2,587 total)
  - Segments 3, 4 and CEMOF: Complete
  - Segments 1 and 2: 758 Poles Remaining
- Wire (1.5M linear feet total)
  - Segments 3 and 4: Complete
  - Segments 1 and 2: 571K Linear Feet Remaining



#### **Traction Power Facilities and PG&E**

- Traction Power Facilities (10 Facilities)
  - Approximately 80% Complete
  - Work Remaining: Energization, Commissioning, Testing
  - All work is anticipated to be completed by fall 2022
- PG&E
  - Single Phase Study
  - Availability of temporary power
  - Availability of permanent power
  - Completion of interconnect testing



## Signal System and Communication (2 Speed Check)

- Segment 4
  - Complete
- Segment 2
  - Major cutover mid-March
  - Complete remaining activities November 2022
- Segments 1 and 3
  - Work remaining: power drops, field installation, testing and cutover
  - Signal and communication work anticipated to be complete by winter 2023



#### **Electric Trains**

- Completion of 4,000 mile testing first trainset in Pueblo, CO
- First trainset to be shipped March 2022
- Rebaseline of production schedule
- 14<sup>th</sup> trainset anticipated arrival winter 2023 for revenue service fall 2024
- 19<sup>th</sup> trainset anticipated arrival summer 2024



# Crossing Optimization Project



#### **Project Goal**

- Implement wireless activation system
- Improve grade crossing warning system performance
- Reduce crossing system activations
- Reduce gate down time
- 2SC to become necessary back-up

#### Work Completed to Date

- Concept of Operations including FRA reviews
- Submitted crossing optimization test request for FRA approval (public comment period ends February 2022)
- Completed throughput & communications readiness studies
- Completed optimization on-board system design

#### **Upcoming Major Activities**

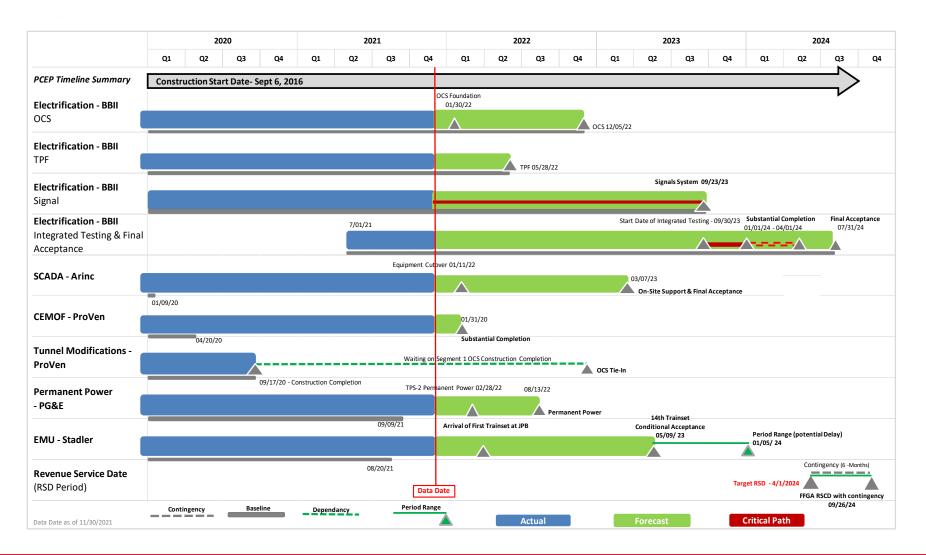
- Proof of Concept: Perform pilot cutover at Virginia and Auzerais crossings Winter 2022
- Review, negotiate and approve additional work proposal with Wabtec
- Seek Change Management Board approval February 2022
- Finalize implementation schedule and total project cost March 2022

### Program Management



#### Program Master Schedule

**Revenue Service Date Remains Fall 2024** 





#### Top Risks

**Green = Mitigations/actions identified and no impact to budget/schedule** 

Yellow = Mitigations/actions identified and potential impact to budget/schedule

Red = Impact to budget/schedule

Delay of two speed check design, installation and testing

\$410M funding gap

Late PG&E approval of signal Phase Study Impact to Overhead Contact System/Traction Power

System commissioning

Delays in parts supply chain affecting vehicle production

System integration and interface with existing operational systems testing duration and resources

Different site condition resulting duct bank construction delay impacting signal cutover schedule

Caltra

### **Program Budget**

Description of Work	Current Budget (1)	Cost for Month (2)	Cost to Date (3)	Estimate to Complete	Project Total
Electrification	\$1,749,139,438	\$38,595,734	\$1,084,939,492	\$664,199,946	\$1,749,139,438
EMU	\$693,551,258	\$6,686,809	\$317,117,736	\$376,433,523	\$693,551,258
Program Total	\$2,442,690,696	\$45,282,542	\$1,402,057,228	\$1,040,633,468	\$2,442,690,696

#### Notes:

- 1 "Current Budget" includes executed change orders and awarded contracts
- 2 "Cost This Month" represents cost of work performed November 2021
- 3 "Cost To Date" includes actuals (amount paid) and accruals (amount of work performed) as of November 2021



#### Contingency, Risk and Incentive

	Project Contingency	BBI Shared Risk Pool	BBII Incentive Pool*	Total
Baseline Amount as of 12/6/21	\$40.0M	\$50.0M	\$18.5M	\$108.5M
Usage through 12/31/21	(\$0.0M)	(\$0.0M)	(\$0.0M)	(\$0.0M)
Remaining Balance	\$40.0M	\$50.0M	\$18.5M	\$108.5M

<sup>\*</sup>Note: Total incentive includes carryover from original budget and \$15M from BBII global settlement

#### **Funding Update**

#### Develop \$410M Funding Plan

- Identified consultant support and prepare federal /state funding action plan
- Developing collateral materials (jobs map, etc.)

#### Federal Update

- Tracking Notice of Funding Availability (NOFA) / administration push for significant awards in 2022
- Continuing to meet with federal delegation and funding agencies regarding project need
- Seeking clarity on Capital Investment Grants funding eligibility
- Advocating for FY22 appropriations language to maximize funding for Full Funding Grant Agreement projects in need

#### Funding Update, cont.

#### State Update

- Tracking Notice of Funding Availabilities (NOFAs)
- Meeting with state delegation and funding agencies regarding project need
- Indication Northern CA funding proposal using geographic targets and existing funding formula well received
- Key Milestone: January 10, 2022 State Budget

#### **Upcoming Board Actions**

- No upcoming JPB actions forecasted
- Future reporting items
  - Draw down of contingency, risk and incentive
  - Contract capacity/budget actions

#### FOR MORE INFORMATION

WWW.CALTRAIN.COM

