

# Modernization Program Peninsula Corridor Electrification Project (PCEP)

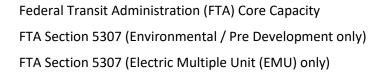


# February 2020 Monthly Progress Report

February 29, 2020

# **Funding Partners**







Prop 1B (Public Transportation Modernization & Improvement Account)
Caltrain Low Carbon Transit Operations Cap and Trade



Proposition 1A

California High Speed Rail Authority (CHSRA) Cap and Trade



Carl Moyer Fund



Bridge Tolls (Funds Regional Measure (RM) 1/RM2)



San Francisco County Transportation Authority (SFCTA)/San Francisco Municipal Transportation Agency (SFMTA)



San Mateo County Transportation Authority (SMCTA) Contribution SMCTA Measure A



Santa Clara Valley Transportation Authority (VTA) Measure A VTA Contribution



City and County of San Francisco (CCSF) Contribution



# **Table of Contents**

		Page
1.0	Background	1-1
2.0	Executive Summary	2-1
	2.1. Monthly Dashboards	2-2
	2.2. Funding Partners Participation in PCEP	2-5
	2.3. Schedule	2-7
	2.4. Budget	2-9
	2.5. Board Actions	2-9
	2.6. Government and Community Affairs	2-10
3.0	Electrification – Infrastructure	3-1
	3.1. Electrification	3-1
	3.2. Supervisory Control and Data Acquisition	3-2
	3.3. Tunnel Modification	3-3
4.0	Electric Multiple Units	4-1
	4.1. Electric Multiple Units	4-1
	4.2. Centralized Equipment Maintenance and Operations Facility Modific	ations 4-1
5.0	Safety	5-1
6.0	Quality Assurance	6-1
7.0	Schedule	7-1
8.0	Budget and Expenditures	8-1
9.0	Change Management	9-1
10.0	Funding	10-1
11.0	Risk Management	11-1
12.0	Environmental	12-1
	12.1. Permits	12-1
	12.2. Mitigation Monitoring and Reporting Program (MMRP)	12-1
13.0	Utility Relocation	13-1
14.0	Real Estate	14-1
15.0	Third Party Agreements	15-1
16.0	Government and Community Affairs	16-1
17.0	Disadvantaged Business Enterprise (DBE) Participation and Labor Statistics	
18.0	Procurement	
19.0	Timeline of Major Project Accomplishments	19-1

# **List of Tables**

	Page
Table 2-1 Schedule Status	2-9
Table 2-2 Budget and Expenditure Status	2-9
Table 3-1 Work Progress by Segment	3-1
Table 6-1 Quality Assurance Audit Summary	6-2
Table 7-1 Schedule Status	7-1
Table 7-2 Critical Path Summary	7-2
Table 7-3 Schedule Hold Points	7-2
Table 8-1 Electrification Budget & Expenditure Status	8-1
Table 8-2 EMU Budget & Expenditure Status	8-2
Table 8-3 PCEP Budget & Expenditure Status	8-2
Table 8-4 Third Party Improvements/CNPA Budget & Expenditure Status	8-2
Table 8-5 Budget Transfers of Contingency	8-3
Table 15-1 Third-Party Agreement Status	15-1
List of Figures	
	Page
Figure 2-1 PCEP Work Segments	2-1
Figure 2-2 Expenditure – Planned vs. Actual	
Figure 2-3 Spending Rate vs Required	
Figure 2-4 Construction Contract Budgets	
Figure 2-5 OCS Foundation Production	
Figure 2-6 Contractor Completion Schedule	
Figure 10-1 Funding Plan	
Figure 11-1 Monthly Status of Risks	
Figure 11-2 Risk Classification	
Figure 17-1 DBE Participation	
Link of Annuardiana	
List of Appendices	Page
Appendix A – Acronyms	A-1
Appendix B – Funding Partner Meetings	
Appendix C – Schedule	
Appendix D – Standard Cost Codes	
Appendix E – Change Order Logs	
Appendix F – Risk Table	
Appendix G – MMRP Status Log	G-1

February 29, 2020

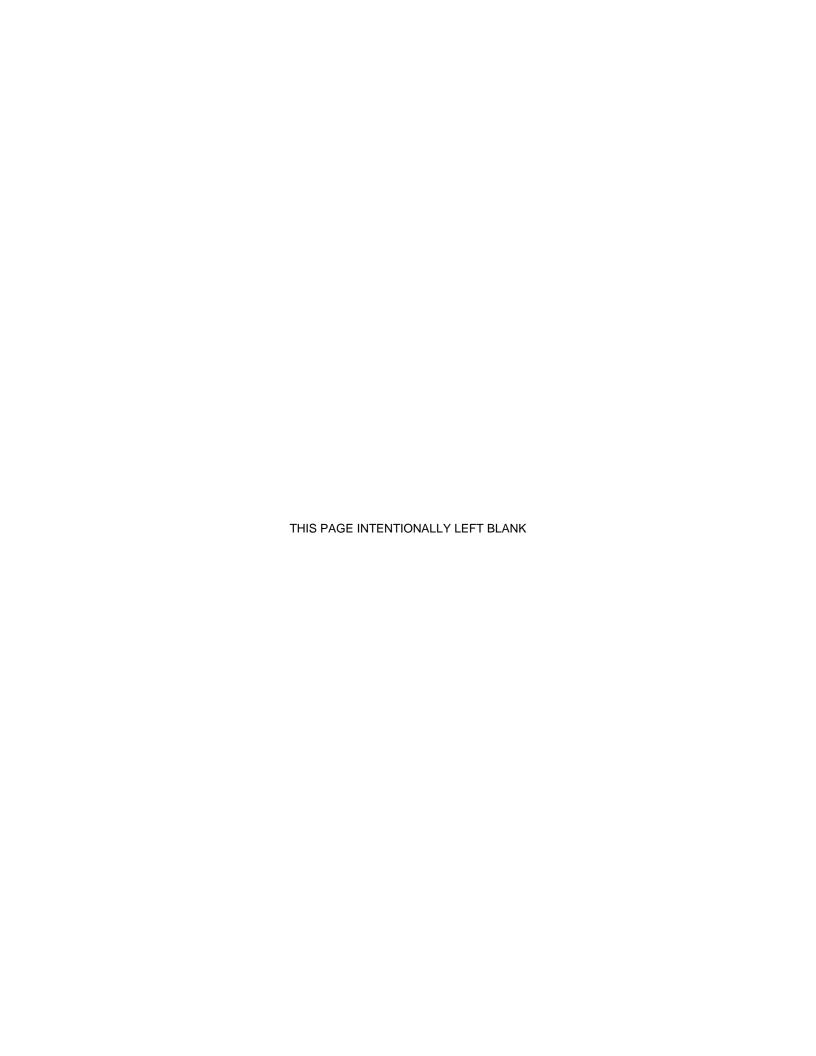
# 1.0 BACKGROUND

Over the last decade, Caltrain has experienced a substantial increase in ridership and anticipates further increases in ridership demand as the San Francisco Bay Area's population grows. The Caltrain Modernization (CalMod) Program, scheduled to be implemented by 2021, will electrify and upgrade the performance, operating efficiency, capacity, safety, and reliability of Caltrain's commuter rail service.

The PCEP is a key component of the CalMod Program and consists of converting Caltrain from diesel-hauled to Electric Multiple Unit (EMU) trains for service between the San Francisco Station (at the intersection of Fourth and King Streets in San Francisco) and the Tamien Station in San Jose. Caltrain will continue Gilroy service and support existing tenants.

An electrified Caltrain will better address Peninsula commuters' vision of environmentally friendly, fast and reliable service. Electrification will modernize Caltrain and make it possible to increase service while offering several advantages in comparison with existing diesel power use, including:

- Improved Train Performance, Increased Ridership Capacity and Increased Service: Electrified trains can accelerate and decelerate more quickly than dieselpowered trains, allowing Caltrain to run more efficiently. In addition, because of their performance advantages, electrified trains will enable more frequent and/or faster train service to more riders.
- **Increased Revenue and Reduced Fuel Cost:** An electrified Caltrain will increase ridership and fare revenues while decreasing fuel costs.
- Reduced Engine Noise Emanating from Trains: Noise from electrified train
  engines is measurably less than noise from diesel train engines. Train horns will
  continue to be required at grade crossings, adhering to current safety regulations.
- Improved Regional Air Quality and Reduced Greenhouse Gas Emissions:
   Electrified trains will produce substantially less corridor air pollution compared with
   diesel trains even when the indirect emissions from electrical power generation are
   included. Increased ridership will reduce automobile usage, resulting in additional
   air quality benefits. In addition, the reduction of greenhouse gas emissions will
   improve our regional air quality, and will also help meet the state's emission
   reduction goals.



# 2.0 EXECUTIVE SUMMARY

The Monthly Progress Report is intended to provide an overview of the PCEP and provide funding partners, stakeholders, and the public an overall update on the progress of the project. This document provides information on the scope, cost, funding, schedule, and project implementation. Work along the Caltrain Electrification Corridor has been divided into four work segments and respective work areas (WA) as shown in Figure 2-1. PCEP activities are described and summarized by segments and work areas.



**Figure 2-1 PCEP Work Segments** 

In February, signal design progressed with review of submittals with the design-build contractor, Balfour Beatty Infrastructure, Inc. (BBII). Preparations are underway for the upcoming first signal cutover. The 90% design package for Traction Power Substation (TPS) TPS-1 is under review. Other Traction Power Facilities work included progress of the TPS interconnection design for TPS-1 and TPS-2, and design of redundant fiber at TPS-2. JPB and BBII jointly developed a schedule that shows foundation installation will be completed by the end of the year.

The first weekend tunnel shutdown saw the successful completion of drop tube installation and installation of the portal termination structures at all tunnels. Static and feeder wire were installed, and masonry was completed.

EMU progress in February included debugging of software in preparation of upcoming formal testing, quality assurance audits, finalization of the bike car flip-up seats and barrier design, and the design of the high-level door plugs.

# 2.1. Monthly Dashboards

Dashboard progress charts are included below to summarize construction progress.

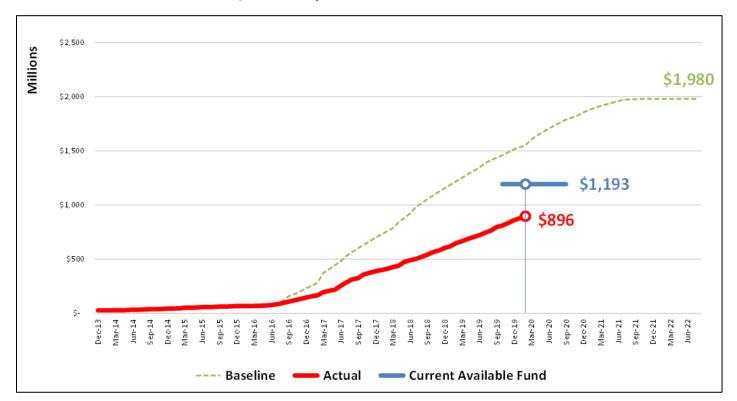


Figure 2-2 Expenditure - Planned vs. Actual

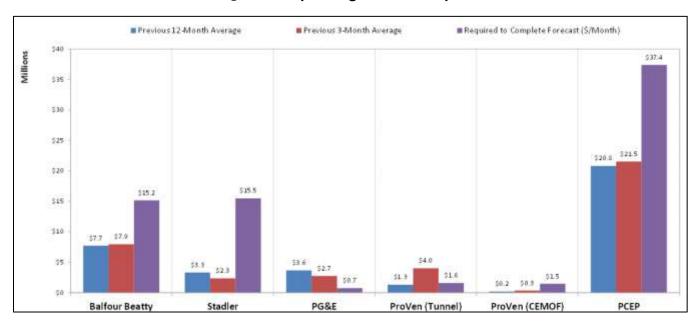
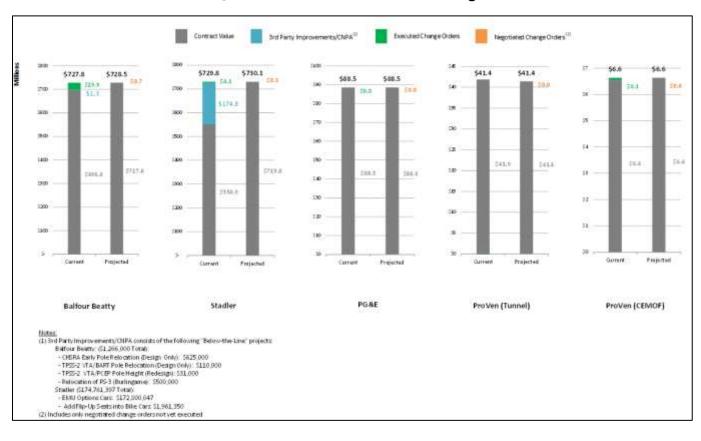
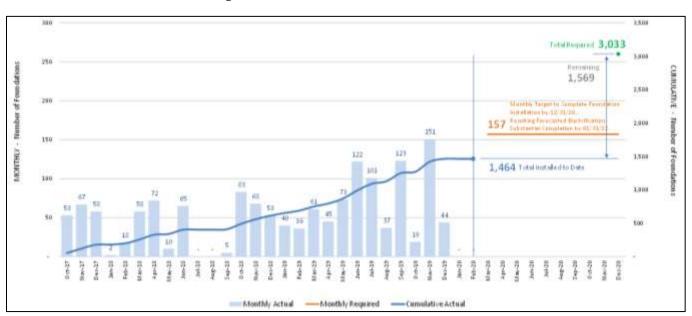


Figure 2-3 Spending Rate vs. Required

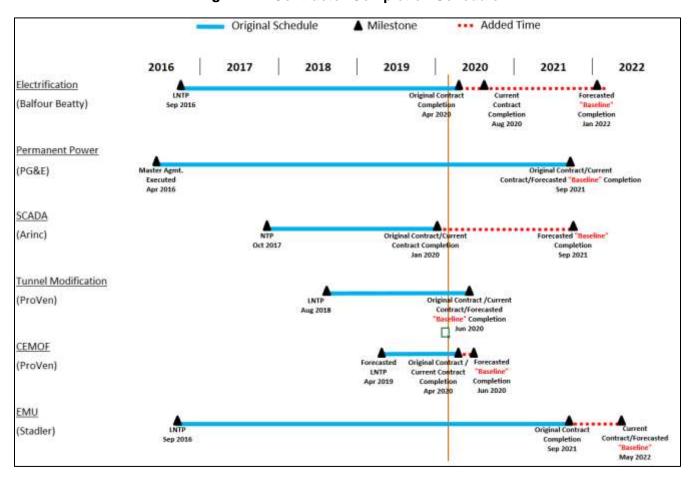
**Figure 2-4 Construction Contract Budgets** 





**Figure 2-5 OCS Foundation Production** 





# 2.2. Funding Partners Participation in PCEP

The PCEP has a series of weekly, biweekly, monthly and quarterly meetings to coordinate all aspects of the program. The meetings are attended by project staff with participation by our funding partners in accordance with the Funding Partners Oversight Protocol. A summary of funding partner meetings and invitees can be found in Appendix B.

This section of the report provides a summary of the discussions and decisions made at the meetings and a list of funding partners who attended the meetings.

# **Electrification – Engineering Meeting – Weekly**

Purpose: To discuss status, resolution and tracking of Balfour Beatty Infrastructure, Inc. (BBII) and electrification design-related issues, to discuss Supervisory Control and Data Acquisition (SCADA), the Tunnel Modification Project, and monitor the progress of utility relocation compared to schedule, and to discuss third-party coordination activities with Pacific Gas and Electric (PG&E), CHSRA, Union Pacific Rail Road (UPRR), Bay Area Rapid Transit, California State Department of Transportation (Caltrans), Positive Train Control (PTC) and others.

# Activity this Month

Funding Partners: None

Continued discussions on resolution of outstanding issues for the Design-Build (DB) contract, such as:

- Future structure of this meeting and potential to split into separate topic meetings.
- Grade crossing designs, including progress of design and ongoing meetings with key stakeholders such as the Federal Railroad Administration (FRA), California Public Utilities Commission (CPUC) and local jurisdictions
- Overhead Catenary System (OCS) foundation design, potholing status, and foundation installation sequencing
- Key right of way (ROW) acquisition issues as related to construction activities
- Review of key actions from weekly BBII progress meetings, status of critical submittals or Requests for Information (RFI), open non-conformance reports, and open critical issues from the Design Build (DB) contract
- The progression of the PG&E interconnections design and material procurement status, including interface with VTA on the design of Traction Power Substation (TPS) TPS-2 interconnection into PG&E's FMC Substation
- The progression of the PG&E single phase study, which will be required for the energization of the system
- Open design and construction issues on Traction Power Facilities
- Key interface points (foundation installation, signal design, etc.) between the PCEP and other major Peninsula Corridor Joint Powers Board (JPB) projects such as South San Francisco Station Project, 25<sup>th</sup> Avenue Grade Separation Project, and Broadway Grade Separation Project

- The utility relocation status
- Status of the upcoming work for the Tunnel OCS
- Updates on DB and program schedule, including key foundation and traction power facility milestones, PG&E Infrastructure buildout and power quality study status
- Upcoming changes to the contract in preparation for the Change Management Board (CMB) and specific contract change orders that require technical review and input

# PCEP Delivery Coordination Meeting - Bi-Weekly

Purpose: To facilitate high-level coordination and information sharing between crossfunctional groups regarding the status of the work for which they are responsible.

# Activity this Month

Funding Partners: SFCTA: Luis Zurinaga

The next Federal Transit Administration (FTA) Quarterly and Funding Partners Quarterly updates are both scheduled to occur on April 7. The first two-year option term for contract 14-PCJPB-P-006 (LTK) - EMU Rail Vehicle Support Services was executed on January 31 for an increase in contract value and extension of term. Per Federal Railroad Administration (FRA) request, employees were re-trained on the shunting procedure at the February BBII All Hands Safety Meeting. The EMU propulsion gearbox re-test has been scheduled for the week of March 10, and LTK will witness the post-test gearbox disassembly and inspection. The next design review with the FRA is scheduled for the week of April 20 in Salt Lake City, Utah. At the Centralized Equipment Maintenance and Operations Facility (CEMOF), the focus is on foundation work for the Parts Storage Warehouse and ongoing resolution of utility issues for the pit. There is continued planning of off-track foundations in S3WA2 with ongoing site preparations and the pending approval of permits. The SCADA Factory Acceptance Test (FAT) is expected to be conducted in April and ARINC is progressing the development of the database and the required test procedures. The OCS termination poles were completed for the Tunnel Modification Project on February 2 and the drop tube installation was completed on February 9. Archstone work will be performed during the first weekend shutdown on February 22 and is expected to be completed by February 29.

# Systems Integration Meeting – Bi-Weekly

Purpose: To discuss and resolve issues with inter-system interfaces and to identify and assign Action Item Owners for interface points that have yet to be addressed.

# Activity this Month

Funding Partners: None

Bi-weekly PCEP interface meetings are held to monitor and determine appropriate resolution for systems integration issues. The systems integration database is being reviewed. Data was recovered from a corrupted database. The recovered data is now in a spreadsheet and is being updated. The Action Items spreadsheet is the primary tracking method while review and System Integration matrix updates are in progress.

The electrification contractor now has a representative invited to attend the Bi-Weekly Systems Integration Meeting. The Systems Integration Lead also maintains contact with the EMU procurement team. The Traction Power SCADA team also holds bi-weekly status meetings. Coordination with the EMU procurement, PTC and Caltrain Capital Project managers responsible for delivery of the 25<sup>th</sup> Avenue Grade Separation Project, Marin Napoleon Bridge Rehabilitation Project, and the South San Francisco Station Project is ongoing. There is coordination with the Tunnel Modification Project and the CEMOF upgrades as well. Progress on activities including systems integration testing activities, FRA, FTA and safety certification are being tracked. Systems Integration is working with the JPB Rail Activation Committee.

# Master Program Schedule (MPS) Meeting – Monthly

Purpose: To review the status of the MPS and discuss the status of major milestones, critical and near critical paths, upcoming Board review items, and progress with the contracts, among others.

#### Activity this Month

Funding Partners: CHSRA: Wai-On Su; VTA: Manolo Gonzalez-Estay, SFCTA: Luis Zurinaga

The overall schedule remains unchanged from last month. The forecasted Revenue Service Date (RSD) remains May 2022. The addition of approximately three and a half months of contingency yields an RSD of August 2022. The program critical path runs through the manufacturing and testing of EMU trainsets.

#### Risk Assessment Meeting – Monthly

Purpose: To identify risks and corresponding mitigation measures. For each risk on the risk register, mitigation measures have been identified and are being implemented. Progress in mitigating these risks is confirmed at the ongoing risk monitoring and monthly risk assessment meetings.

#### Activity this Month

Funding Partners: SFCTA: Luis Zurinaga; Metropolitan Transportation Commission (MTC): Trish Stoops

Two risks were retired, one risk regraded, and one risk added. . .

#### Change Management Board (CMB) – Monthly

Purpose: To review, evaluate and authorize proposed changes to PCEP over \$200,000.

#### Activity this Month

The CMB was held on January 22.

Funding Partners: CHSRA: Boris Lipkin and Simon Whitehorn; VTA: Edwin Castillo; SFCTA: Luis Zurinaga and Anna Harvey; SMCTA: Joe Hurley; MTC: Kenneth Folan and Trish Stoops

The CMB discusses major topics including potential changes to PCEP contracts, contingency usage, track access delays and Differing Site Conditions (DSC) field order updates.

Potential contract changes will follow the PCEP Change Order Procedure. Once approved changes are executed, they will be reported in the Change Management section (Section 9) of this report.

#### **BBII Contract**

One change was approved.

# **CEMOF Contract**

No changes were identified for consideration.

#### **Stadler Contract**

One change was approved.

# **SCADA Contract**

No changes were identified for consideration

# **Tunnel Modification Contract**

One change was approved.

# **Amtrak Contract**

No changes were identified for consideration.

#### Other

One change was approved.

# 2.3. Schedule

The overall schedule remains unchanged from last month. The forecasted Revenue Service Date (RSD) remains as May 2022. The program critical path runs through the manufacturing and testing of EMU trainsets.

BBII continues to report an overall delay to substantial completion. JPB is working with BBII on the issue and is urging BBII to accelerate resolution.

Table 2-1 indicates major milestone dates for the MPS.

**Table 2-1 Schedule Status** 

Milestones	Program Plan	Progress Schedule (February 2020) <sup>1</sup>
Arrival of First Vehicle in Pueblo, CO	N/A	09/01/2020
Arrival of First Vehicle at JPB (after Pueblo Testing)	N/A	02/26/2021
Segment 4 Completion	11/21/2019	02/14/20212
<ul> <li>Interconnection from PG&amp;E Substation to Traction Power Substation (TPS)</li> </ul>	N/A	09/30/2020 <sup>2</sup>
PG&E Provides Permanent Power	09/09/2021	09/09/2021
Electrification Substantial Completion	08/10/2020	01/31/20222
Start Phased Revenue Service	N/A	02/01/2022 <sup>2</sup>
RSD (w/o Risk Contingency)	12/09/2021	05/06/2022
FFGA RSD (w/ Risk Contingency)	08/22/2022	08/22/2022

#### Note:

#### 2.4. **Budget**

A summary of the overall budget and expenditure status for the PCEP is provided in Table 2-2 below.

**Table 2-2 Budget and Expenditure Status** 

Description of Work	Budget (A)	Current Budget (B) <sup>1</sup>	Cost This Month (C) <sup>2</sup>	Cost To Date (D)³	Estimate To Complete (E)	Estimate At Completion (F) = (D) + (E)
Electrification Subtotal	\$1,316,125,208	\$1,316,125,208	\$17,087,408	\$696,445,055	\$619,680,152	\$1,316,125,208
EMU Subtotal	\$664,127,325	\$664,127,325	\$1,247,834	\$199,489,248	\$464,638,077	\$664,127,325
PCEP TOTAL	\$1,980,252,533	\$1,980,252,533	\$18,335,242	\$895,934,303	\$1,084,318,229	\$1,980,252,533

Notes regarding tables above:

Dates may shift slightly as the update of this month's Progress Schedule is still in process.
 See "Notable Variances" in Section 7 for explanation on date shift.

<sup>&</sup>lt;sup>1.</sup> Column B "Current Budget" includes executed change orders and awarded contracts.

<sup>&</sup>lt;sup>2.</sup> Column C "Cost This Month" represents the cost of work performed this month.

<sup>3.</sup> Column D "Cost To Date" includes actuals (amount paid) and accruals (amount of work performed) to date.

# 2.5. Board Actions

 Amendment Number 2 to Supplemental Agreement Number 2 with Pacific Gas and Electric for construction of 115 kilovolt interconnections

# Future anticipated board actions include:

- Shunt wire construction
- PG&E interconnect construction
- EMU Pantograph Inspection & Monitoring System contract

# 2.6. Government and Community Affairs

There were two outreach events this month.

# 3.0 ELECTRIFICATION - INFRASTRUCTURE

This section reports on the progress of the Electrification, SCADA, and Tunnel Modification components. A brief description on each of the components is provided below.

#### 3.1. Electrification

The Electrification component of the PCEP includes installation of 138 miles of wire and overhead catenary system (OCS) for the distribution of electrical power to the EMUs. The OCS will be powered from a 25 kilovolt (kV), 60-Hertz, single phase, alternating current supply system consisting of two traction power substations (TPS), one switching station (SWS), and seven paralleling stations (PS). Electrification infrastructure will be constructed using a DB delivery method.

# **Activity This Month**

- Continued to install OCS poles, down guys, assemblies, and balance weights in Segment 3.
- Conducted pole ground testing in all Segments.
- Potholed at proposed OCS locations and utility locations in all Segments in advance of foundation installation. BBII and PCEP also continued to resolve conflicts found during the potholing process, such as loose concrete, asphalt, and other debris, and continued designing solutions for those conflicts that cannot be avoided. The conflicts must be resolved before installation of foundations at those locations.
- Held meetings with BBII to update and review schedule of foundation installations, including design, potholing, and restart of foundation installation. The goal is to complete all foundations by the end of the year.
- Relocated signal cables and remove abandoned facilities found in conflict with planned OCS foundations as conflicts were identified.
- Continued to install formwork, rebar and high-voltage cable at TPS-2.
- Continued to install ductbank and manholes, drainage, and form and rebar work at TPS-1.
- Continued to install ductbank and manholes at PS-6.
- Continued grading work at PS-7.
- Continued to install ductbanks and manholes at SWS-1.
- Continued clearing and grubbing at PS-4.
- Continued to install signal ductbank and conduits in Segment 4.
- Performed case installation at CP Bird and signal equipment kit installation at CP Coast Remote.
- Continued drilling of rails for impedance bond connections in Segments 1, 2, 3 and 4 at various control points and crossings.
- Continued installation of insulated joints (IJs) corridor wide.

- Progressed the OCS design with BBII in all segments, which included submittal and review of Design Change Notices for revised foundation locations.
- Coordinated design review with local jurisdictions for the OCS, traction power facilities, and bridge attachments design, including responses to comments from jurisdictions.
- Continued to review and coordinate signal and communication design submittals with BBII.
- Continued discussions with FRA and CPUC on grade crossing design.
- Continued to progress the TPS interconnection design for TPS-1 and TPS-2.
   Continued design on redundant fiber at TPS-2 and reviewed TPS-1 90% design package.
- Worked with BBII through Site Specific Work Plans (SSWP) for upcoming field work.
- Continued to work with PG&E and Silicon Valley Power (SVP) for the finalization of single phase studies.
- PG&E continued work at East Grand and FMC substations.

A summary of the work progress by segment is provided in Table 3-1 below.

**Foundations** Poles Segment Work Area Completed Completed Completed Completed Requiredable Required<sup>ab</sup> this Month to Date this Month to Date Tunnels Α В Α В **CEMOF** Total 3,152 1,464 2,565 

**Table 3-1 Work Progress by Segment** 

Note:

- Restart installation of foundation and update foundation installation schedule with a target completion of the end of the year.
- Continue resolution of DSCs.

<sup>&</sup>lt;sup>a.</sup> Foundations required do not match poles required as guy foundations are needed in some locations for extra support.

b. The number of required poles and foundations fluctuate due to design changes.

<sup>55</sup> foundations in S2WA5 will be installed by South San Francisco and 64 foundations in S2WA3 will be installed by 25th Avenue.

- Continue to install protective steel plates for protection of utilities during foundation installation.
- Continue to install OCS poles and assemblies in all Segments where available.
- Continue work with BBII on field investigation activities and designs, which will include the progression of the OCS, traction power, bonding and grounding, signal systems, and other civil infrastructure such as overhead bridge protections.
- Pothole and clear obstructions at proposed OCS locations. Potholing will concentrate in Segments 3 and 4, as well areas of potential ROW needs in Segments 1 and 2.
- Continue construction at TPS-1 and TPS-2.
- Continue construction at PS-7, PS-4, PS-6, and the Switching Station.
- Continue to install conduit and foundations for signal and wayside power cubicle (WPC) units in Segment 4.
- Continue to install impedance bond connections.
- · Continue to install IJs.
- Continue to install bridge attachments.
- Continue to coordinate with stakeholders on the consistent warning time solution and advance location-specific design.
- Continue to progress location-specific design for grade crossing system.
- Continue planning process for signal cutovers.
- Review BBII work plans for upcoming construction activities.
- Progress TPS-2 and TPS-1 Interconnection Design to Issued for Construction.
- Coordinate with PG&E on final design and construction for PG&E infrastructure.
- Coordinate with local jurisdictions to review designs.
- Continue tree pruning and removals.

# 3.2. Supervisory Control and Data Acquisition

SCADA is a system that monitors and controls field devices for electrification, including traction power substations (TPS), wayside power cubicles (WPC), and the OCS. SCADA will be integrated with the base operating system for Caltrain Operations and Control, which is the Rail Operations Center System. A separate control console will be established for the Power Director.

# **Activity This Month**

- Submitted formal schedule for review and Monthly Progress Report.
- Worked on addressing comments to test procedures (ongoing).
- Demonstration conducted 2020 at Collins Aerospace facility.
- Returned comments to Collins Aerospace ARINC on five of the previously submitted test procedures.

 Returned Statement of No Objection status on one of the submitted test procedures.

# **Activity Next Month**

- Prepare and deliver the Monthly Report and the Monthly Schedule Update.
- Attend project status meetings.
- Support ongoing discussions concerning RFIs.
- Continue working to complete the database and display to 100% for all locations.
- Continue development of Test Procedures and respond to comments received from JPB.

#### 3.3. Tunnel Modification

Tunnel modifications will be required on the four tunnels located in San Francisco. This effort is needed to accommodate the required clearance for the OCS to support electrification of the corridor. Outside of the PCEP scope, Caltrain Engineering has requested the PCEP team to manage completion of design and construction for the Tunnel 1 and Tunnel 4 Drainage and Track Rehabilitation Project. The Tunnel Drainage and Track Rehabilitation Project is funded separately from PCEP.

# **Activity This Month**

- Completed the installation of the drop tubes.
- Continued review of and prepared responses for submittals and RFIs.
- Completed installation of the Portal Termination Structures at all tunnels.
- Installed the static and feeder wire.
- Completed the masonry scope.

- Review and respond to submittals, RFIs, and SSWPs as needed.
- Terminate feeder wire.
- Install conductor rail.
- Install contact wire.
- Install fencing above tunnels.

# 4.0 ELECTRIC MULTIPLE UNITS

This section reports on the progress of the Electric Multiple Units (EMU) procurement and the Centralized Equipment Maintenance and Operations Facility (CEMOF) modifications.

# 4.1. Electric Multiple Units

The procurement of EMUs, or trainsets, from Stadler consists of a Base Order of 96 railcars, plus an Option Order of an additional 37 railcars, for a total of 133 railcars. The cars from these two orders will be combined and delivered as 19 seven-car Trainsets. The Base Order is funded from PCEP, and Option Order funded by a Transit and Intercity Rail Capital Program (TIRCP) grant. One more Option for additional cars is available.

# **Activity This Month**

- FDRs remain to be completed for three systems. These software-based systems include 'Train Control,' 'Monitoring and Diagnostics,' and 'Car Control.' Completion is scheduled for early '2020 and must be performed before design conformance Type Testing commences in April 2020.
- FAIs continue to have their paperwork formalized and closed out.
- Trainset No. 1 train and system level control software is being loaded and checked. Sub suppliers are onsite in Salt Lake City downloading software and debugging in preparation of upcoming formal testing.
- Car production rate continued to improve as parts and resource shortages are addressed.
- 28 car shells have been shipped from Stadler Switzerland and 25 are onsite in Stadler's Salt Lake City facility. No change from last report, but consistent with Project Schedule.
- Two waiver requests remain with the FRA for review and disposition. One pertains
  to train alternate crashworthiness design standards and the other for a passenger
  emergency door opening system that is safer for the Caltrain System. No change
  from last month.
- Quality Assurance Audit at USA-based sub-suppliers commenced with four of the eight scheduled audits conducted with mixed results. Stadler and suppliers are addressing findings.
- Bike car flip-up seat and barrier design finalized.
- High-level door plug design finalized.
- PCEP, Caltrain and Stadler Management representative met in Salt Lake City with favorable results.

- Continue to close out system level FDRs and FAIs.
- Continue Quality Assurance (QA) audits on critical USA-based sub-suppliers.
- Work with the FRA on closing out remaining waiver requests and open items.

- Re-baseline Stadler trainset delivery and testing schedule on Caltrain property.
- PCEP and Caltrain Management meeting in Salt Lake City.

# 4.2. Centralized Equipment Maintenance and Operations Facility Modifications

The CEMOF Modifications Project will provide work areas to perform maintenance on new EMUs.

# **Activity This Month**

- Continued processing submittals, RFIs, and SSWPs.
- Installed conduit at the maintenance building near Track 5.
- Removed existing oil line.
- Added back fill for the fire suppression/water line.
- Conducted soil testing at Parts Storage Warehouse (PSW).

- Compact subgrade at PSW.
- Install baserock at PSW.
- Install sand and 10 millimeter membrane at PSW.
- Install rebar at PSW.
- Continue to install conduit at the maintenance building at Track 5


#### 5.0 SAFETY

Safety and Security requirements and plans are necessary to comply with applicable laws and regulations related to safety, security, and emergency response activities. Safety staff coordinates with contractors to review and plan the implementation of contract program safety requirements. Safety project coordination meetings continue to be conducted on a monthly basis to promote a clear understanding of project safety requirements as defined in contract provisions and program safety documents.

# **Activity This Month**

- Project staff provided input and continued its participation in the BBII contractor workforce safety meetings. Project incidents continue to be reviewed with project staff to reinforce the application of recommended safety mitigation measures.
- Continued to review 2019 employee injury incidents with BBII Safety in conjunction with its annual safety incentive submittal.
- Coordinated with VTA Safety Office on work to be performed adjacent to its tracks in Mountain View. Scheduled designated project staff and attended the VTA safety training class in advance of the work to be performed.
- Continued to provide input and oversight of the contractor SSWP safety provisions and ongoing safety construction oversight and inspections.
- Conducted the monthly project Safety and Security Certification and Fire/Life Safety Meetings.
- Participated with internal stakeholders in Rail Activation Committee meetings.
- Investigated project incident occurrences and worked with the contractor representatives to identify incident root causes and develop and implement safety and security mitigation measures.
- Conducted ongoing safety inspections of contractor field activities and performed pre-work site hazards assessment walks with BBII and subcontractor staff.
- Participated in weekly project coordination meetings with the contractor to review open issues and recommended action items.

- Monthly safety communication meetings continue to be scheduled for the Project Safety and Security Certification Committee, Fire/Life Safety Committee, Rail Activation Committee, and other project-related contractor and JPB safety meetings to discuss safety priorities.
- Continue focus on performing site safety inspections on the OCS foundations, pole installations, potholing, Tunnel, and CEMOF work to assess safety work practices and identify additional opportunities for improvement. Conduct contractor equipment inspections as needed.
- Continue to meet with the PCEP contractors, JPB safety, and TransitAmerica Services, Inc. (TASI) to identify opportunities to further improve project safety performance and continue to reinforce lessons learned safety mitigation recommendations resulting from prior project incidents.
- Provide safety and security updates to Project Management Oversight Contractor.
- Coordinate with JPB Safety with the application of mitigation measures in response to the evolving COVID-19 virus.



# 6.0 QUALITY ASSURANCE

The Quality Assurance (QA) staff performs technical reviews for planning, implementing, evaluating, and maintaining an effective program to verify that all equipment, structures, components, systems, and facilities are designed, procured, constructed, installed, and maintained in accordance with established criteria and applicable codes and standards throughout the design, construction, startup and commissioning of the PCEP.

# **Activity This Month**

- Staff meetings with BBII QA/Quality Control (QC) management representatives continue weekly.
- Continued review of BBII-generated Nonconformance Reports (NCR) and Construction Discrepancy Reports for proper discrepancy condition, cause, disposition, corrective and preventive action and verification of closure.
- Continued review and approval of Design Variance Requests for BBII and PGH Wong for QA/QC and inspection issues/concerns.
- Continued review of BBII QC Inspectors Daily Reports, Construction QC Reports and Surveillance Reports for work scope, performance of required duties, adequacy, non-conformances, test/inspection results, follow-up on unresolved issues, and preciseness.
- Continued review of BBII Material Receipt Reports, Certificates of Conformance, Certified Tests Reports, and Certificates of Analysis to ensure delivered project materials conform to specifications, and that contractually required quality and test support documents are adequate and reflect concise conditions per the purchase order requirements.
- Continued regularly scheduled design reviews and surveillances on project design packages.
- Conducted an audit of BBII Field Activities Rail Welding on second shift. Audit still on-going.
- Conducted three design package audits of PGH Wong with no Findings.

Table 6-1 below provides details on the status of audits performed through the reporting period.

**Table 6-1 Quality Assurance Audit Summary** 

Quality Assurance Activity	This Reporting Period	Total to Date				
Audits Conducted	3	109				
Audit Findings						
Audit Findings Issued	3	68				
Audit Findings Open	3	3				
Audit Findings Closed	0	65				
Non-Conformances						
Non-Conformances Issued	0	10				
Non-Conformances Open	0	1				
Non-Conformances Closed	0	9				

- Conduct audits of three PGH Wong design packages.
- · Complete audit of rail welding activities.
- Submit FTA required review and report of the adequacy of the Quality Management Plan implementation.

# 7.0 SCHEDULE

The overall schedule remains unchanged from last month. The forecasted Revenue Service Date (RSD) remains as May 2022. The program critical path runs through the manufacturing and testing of EMU trainsets.

Shown below, Table 7-1 indicates major milestone dates for the MPS.

**Table 7-1 Schedule Status** 

Milestones	Program Plan	Progress Schedule (February 2020) <sup>1</sup>
Arrival of First Vehicle in Pueblo, CO	N/A	09/01/2020
Arrival of First Vehicle at JPB (after Pueblo testing)	N/A	02/26/2021
Segment 4 Completion	11/21/2019	02/14/2021 <sup>2</sup>
<ul> <li>Interconnection from PG&amp;E Substation to Traction Power Substation (TPS)</li> </ul>	N/A	09/30/2020 <sup>2</sup>
PG&E Provides Permanent Power	09/09/2021	09/09/2021
Electrification Substantial Completion	08/10/2020	01/31/20222
Start Phased Revenue Service	N/A	02/01/20222
RSD (w/o Risk Contingency)	12/09/2021	05/06/2022
FFGA RSD (w/ Risk Contingency)	08/22/2022	08/22/2022

Note:

#### **Notable Variances**

BBII continues to report an overall delay to substantial completion. JPB is working with BBII on the issue and is urging BBII to accelerate resolution.

Within the month of February, the variances relative to the BBII schedule are due to signal design progressing slower than baseline, and no OCS foundations installations completed. JPB and BBII have jointly developed a schedule that shows foundation installation will be completed by the end of the year.

<sup>&</sup>lt;sup>1.</sup> Dates may shift slightly as the update of this month's Progress Schedule is still in process.

<sup>&</sup>lt;sup>2.</sup> See "Notable Variances" for explanation on date shift.

Items listed in Table 7-2 reflect the critical path activities/milestones for the PCEP.

**Table 7-2 Critical Path Summary** 

Activity	Start	Finish
Manufacturing, Testing & Acceptance of Trainsets 1 - 14	08/13/2018	05/06/2022
RSD w/out Risk Contingency	05/06/2022	05/06/2022
FFGA RSD w/ Risk Contingency	08/22/2022	08/22/2022

# **Schedule Hold Points**

Schedule Hold Points (SHP) represent key milestones on or near a schedule's critical path that are used as measurement points with respect to contingency drawdown. Delays to these key milestones have the potential to require a program to utilize available contingency. Table 7-3 below reflects the SHPs for the PCEP program schedule. The dates indicated reflect the planned completion dates for each SHP.

**Table 7-3 Schedule Hold Points** 

Schedule Hold Point (SHP)	Date
FTA/PMOC Risk Refresh	08/30/2016 (A)
Begin EMU Manufacturing	12/04/2017 (A)
Arrival of 1st Trainset in Salt Lake City	02/04/2019 (A)
Arrival of 1 <sup>st</sup> Trainset in Pueblo, CO	09/01/2020
Arrival of 1 <sup>st</sup> Trainset at JPB	02/26/2021
Segment 4 Completion	02/14/2021
Conditional Acceptance of 1st Trainset	04/09/2021
System Electrified	01/31/2022
Begin Phased Revenue Service	02/01/2022
Conditional Acceptance of 14th Trainset	05/06/2022
FFGA RSD w/ Risk Contingency	08/22/2022

Note: "(A)" denotes an actual completion

# 8.0 BUDGET AND EXPENDITURES

The summary of overall budget and expenditure status for the PCEP and Third Party Improvements is shown in the following tables. Table 8-1 reflects the Electrification budget, Table 8-2 the EMU budget, Table 8-3 the overall PCEP budget, and Table 8-4 Third Party Improvements budget. Table 8-5 summarizes the budget transfers of contingency completed this month.

**Table 8-1 Electrification Budget & Expenditure Status** 

Description of Work	Budget	Current Budget	Cost This Month	Cost To Date	Estimate To Complete	Estimate At Completion		
	(A)	(B) <sup>1</sup>	(C) <sup>2</sup>	(D) <sup>3</sup>	(E)	(F) = (D) + (E)		
ELECTRIFICATION	ELECTRIFICATION							
Electrification (4)	\$696,610,558	\$726,521,565	\$5,446,508	\$377,694,447	\$348,827,117	\$726,521,565		
SCADA	\$0	\$3,446,917	\$0	\$1,934,371	\$1,512,546	\$3,446,917		
Tunnel Modifications	\$11,029,649	\$41,408,610	\$4,585,206	\$36,664,271	\$4,744,339	\$41,408,610		
Real Estate	\$28,503,369	\$28,503,369	\$127,061	\$20,931,895	\$7,571,474	\$28,503,369		
Private Utilities	\$63,515,298	\$92,451,380	\$3,327,013	\$79,333,471	\$13,117,909	\$92,451,380		
Management Oversight (5)	\$141,506,257	\$144,957,684	\$2,103,235	\$133,586,247	\$11,371,438	\$144,957,684		
Executive Management	\$7,452,866	\$9,214,226	\$158,018	\$7,979,972	\$1,234,254	\$9,214,226		
Planning	\$7,281,997	\$6,281,997	\$26,812	\$5,793,711	\$488,286	\$6,281,997		
Community Relations	\$2,789,663	\$1,789,663	\$13,544	\$1,558,888	\$230,775	\$1,789,663		
Safety & Security	\$2,421,783	\$3,691,387	\$95,021	\$3,147,519	\$543,867	\$3,691,387		
Project Management Services	\$19,807,994	\$16,807,994	\$171,021	\$12,489,366	\$4,318,628	\$16,807,994		
Engineering & Construction	\$11,805,793	\$11,805,793	\$254,072	\$10,003,122	\$1,802,672	\$11,805,793		
Electrification Eng & Mgmt	\$50,461,707	\$50,461,707	\$638,550	\$46,822,057	\$3,639,651	\$50,461,707		
Construction Management	\$0	\$2,790,608	\$427,787	\$2,801,499	(\$10,891)	\$2,790,608		
IT Support	\$312,080	\$407,170	\$0	\$407,170	\$0	\$407,170		
Operations Support	\$1,445,867	\$2,380,632	\$126,937	\$2,440,835	(\$60,203)	\$2,380,632		
General Support	\$4,166,577	\$5,566,577	\$108,484	\$5,406,876	\$159,701	\$5,566,577		
Budget / Grants / Finance	\$1,229,345	\$1,429,345	\$1,932	\$1,351,750	\$77,595	\$1,429,345		
Legal	\$2,445,646	\$2,445,646	\$18,122	\$4,497,454	(\$2,051,808)	\$2,445,646		
Other Direct Costs	\$5,177,060	\$5,177,060	\$62,934	\$4,178,148	\$998,912	\$5,177,060		
Prior Costs 2002 - 2013	\$24,707,878	\$24,707,878	\$0	\$24,707,878	\$0	\$24,707,878		
TASI Support	\$55,275,084	\$57,475,084	\$1,498,385	\$36,465,173	\$21,009,911	\$57,475,084		
Insurance	\$3,500,000	\$4,543,588	\$0	\$4,543,588	\$0	\$4,543,588		
Environmental Mitigations	\$15,798,320	\$14,972,644	\$0	\$691,777	\$14,280,868	\$14,972,644		
Required Projects	\$17,337,378	\$14,253,335	\$0	\$833,272	\$13,420,063	\$14,253,335		
Maintenance Training	\$1,021,808	\$1,021,808	\$0	\$0	\$1,021,808	\$1,021,808		
Finance Charges	\$5,056,838	\$6,137,156	\$0	\$3,766,544	\$2,370,612	\$6,137,156		
Contingency	\$276,970,649	\$180,432,067	N/A	N/A	\$91,915,368	\$91,915,368		
Forecasted Costs and Changes	\$0	\$0	N/A	N/A	\$88,516,699	\$88,516,699		
ELECTRIFICATION SUBTOTAL	\$1,316,125,208	\$1,316,125,208	\$17,087,408	\$696,445,055	\$619,680,152	\$1,316,125,208		

Notes regarding tables above:

<sup>&</sup>lt;sup>1.</sup> Column B "Current Budget" includes executed change orders and awarded contracts.

<sup>&</sup>lt;sup>2.</sup> Column C "Cost This Month" represents the cost of work performed this month.

<sup>3.</sup> Column D "Cost To Date" includes actuals (amount paid) and accruals (amount of work performed) to date.

<sup>4.</sup> Cost To Date for "Electrification" includes 5% for Contractor's retention until authorization of retention release.

<sup>&</sup>lt;sup>5.</sup> The agency labor is actual through January 2020 and accrued for February 2020.

**Table 8-2 EMU Budget & Expenditure Status** 

Description of Work	Budget	Current Budget	Cost This Month	Cost To Date	Estimate To Complete	Estimate At Completion	
ENALL	(A)	(B) <sup>1</sup>	(C) <sup>2</sup>	(D) <sup>3</sup>	(E)	(F) = (D) + (E)	
EMU							
EMU	\$550,899,459	\$555,034,909	\$0	\$152,219,402	\$402,815,507	\$555,034,909	
CEMOF Modifications	\$1,344,000	\$6,639,132	\$350,032	\$2,268,157	\$4,370,975	\$6,639,132	
Management Oversight (4)	\$64,139,103	\$63,113,984	\$880,488	\$42,006,212	\$21,107,772	\$63,113,984	
Executive Management	\$5,022,302	\$6,263,136	\$88,778	\$4,952,748	\$1,310,388	\$6,263,136	
Community Relations	\$1,685,614	\$985,614	\$8,745	\$642,811	\$342,803	\$985,614	
Safety & Security	\$556,067	\$765,296	\$9,743	\$525,772	\$239,525	\$765,296	
Project Mgmt Services	\$13,275,280	\$11,275,280	\$104,819	\$8,090,101	\$3,185,180	\$11,275,280	
Eng & Construction	\$89,113	\$89,113	\$0	\$23,817	\$65,296	\$89,113	
EMU Eng & Mgmt	\$32,082,556	\$30,581,014	\$509,099	\$19,332,867	\$11,248,146	\$30,581,014	
Construction Management	\$0	\$1,501,543	\$43,588	\$489,947	\$1,011,596	\$1,501,543	
ITSupport	\$1,027,272	\$952,089	\$13,752	\$590,567	\$361,523	\$952,089	
Operations Support	\$1,878,589	\$1,878,589	\$11,967	\$364,424	\$1,514,165	\$1,878,589	
General Support	\$2,599,547	\$2,599,547	\$47,457	\$2,337,337	\$262,210	\$2,599,547	
Budget / Grants / Finance	\$712,123	\$1,012,123	\$488	\$897,699	\$114,424	\$1,012,123	
Legal	\$1,207,500	\$1,207,500	\$2,199	\$1,225,394	(\$17,894)	\$1,207,500	
Other Direct Costs	\$4,003,139	\$4,003,139	\$39,852	\$2,532,728	\$1,470,411	\$4,003,139	
TASI Support	\$2,740,000	\$2,789,493	\$17,315	\$110,408	\$2,679,086	\$2,789,493	
Insurance	\$0	\$38,263	\$0	\$38,263	\$0	\$38,263	
Required Projects	\$4,500,000	\$3,927,821	\$0	\$538,280	\$3,389,541	\$3,927,821	
Finance Charges	\$1,941,800	\$3,761,482	\$0	\$2,308,527	\$1,452,955	\$3,761,482	
Contingency	\$38,562,962	\$28,822,241	N/A	N/A	\$28,986,641	\$28,986,641	
Forecasted Costs and Changes	\$0	\$0	N/A	N/A	(\$164,400)	(\$164,400)	
EMU SUBTOTAL	\$664,127,325	\$664,127,325	\$1,247,834	\$199,489,248	\$464,638,077	\$664,127,325	

Notes regarding tables above:

- <sup>1.</sup> Column B "Current Budget" includes executed change orders and awarded contracts.
- $^{\rm 2.}\,$  Column C "Cost This Month" represents the cost of work performed this month.
- 3. Column D "Cost To Date" includes actuals (amount paid) and accruals (amount of work performed) to date.
- <sup>4.</sup> The agency labor is actual through January 2020 and accrued for February 2020.

# **Table 8-3 PCEP Budget & Expenditure Status**

Description of Work	Budget	Current Budget	Cost This Month	Cost To Date	Estimate To Complete	Estimate At Completion
	(A)	(B) <sup>1</sup>	(C) <sup>2</sup>	(D) <sup>3</sup>	(E)	(F) = (D) + (E)
Electrification Subtotal	\$1,316,125,208	\$1,316,125,208	\$17,087,408	\$696,445,055	\$619,680,152	\$1,316,125,208
EMU Subtotal	\$664,127,325	\$664,127,325	\$1,247,834	\$199,489,248	\$464,638,077	\$664,127,325
PCEP TOTAL	\$1,980,252,533	\$1,980,252,533	\$18,335,242	\$895,934,303	\$1,084,318,229	\$1,980,252,533

Notes regarding tables above:

- <sup>1.</sup> Column B "Current Budget" includes executed change orders and awarded contracts.
- <sup>2.</sup> Column C "Cost This Month" represents the cost of work performed this month.
- 3. Column D "Cost To Date" includes actuals (amount paid) and accruals (amount of work performed) to date.

Table 8-4 Third Party Improvements/CNPA Budget & Expenditure Status

Description of Work	Budget	Current Budget	Cost This Month	Cost To Date	Estimate To Complete	Estimate At Completion
	(A)	(B) <sup>1</sup>	(C) <sup>2</sup>	(D) <sup>3</sup>	(E)	(F) = (D) + (E)
CHSRA Early Pole Relocation	\$1,000,000	\$1,000,000	\$0	\$740,332	\$259,668	\$1,000,000
PS-3 Relocation (Design)	\$500,000	\$500,000	\$0	\$150,000	\$350,000	\$500,000
TPSS-2 VTA/PCEP Pole						
Relocation (Design)	\$110,000	\$110,000	\$0	\$93,500	\$16,500	\$110,000
TPSS-2 VTA/PCEP Pole Height						
(Redesign)	\$31,000	\$31,000	\$0	\$0	\$31,000	\$31,000
EMU Option Cars	\$172,800,047	\$172,800,047	\$0	\$53,292,490	\$119,507,557	\$172,800,047
Add Flip-Up Seats into Bike						
Cars	\$1,961,350	\$1,961,350	\$980,675	\$980,675	\$980,675	\$1,961,350
CNPA TOTAL	\$176,402,397	\$176,402,397	\$980,675	\$55,256,997	\$121,145,400	\$176,402,397

Notes regarding tables above:

Table 8-4 shows improvements outside of the scope of PCEP that are funded with non-PCEP funds. These improvements are implemented through the PCEP contracts. In FTA terminology, these efforts are categorized as Concurrent Non-Project Activities (CNPA).

- CHSRA Early Pole Relocation: Relocation of 196 OCS poles as part of PCEP.
   Implementing these pole relocations minimizes future cost and construction impacts. This scope is funded by the CHSRA.
- PS-3 Relocation (Design): Relocate PS-3 (Burlingame) as part of PCEP to avoid a future conflict with the Broadway Grade Separation Project (BGSP). This scope is funded by the BGSP.
- TPSS-2 VTA/PCEP Pole Relocation and Height (Design): Design changes due to the relocation of VTA/BART Pole at TPSS-2 location and pole height redesign for live line clearances. This scope is funded by the VTA.
- EMU Option Cars: Exercise Stadler Contract Option for 37 additional EMUs. This scope is funded with a combination of TIRCP and matching local funds.
- Add Flip-Up Seats into Bike Cars: Stadler contract change order to add four additional flip-up seats in each of the two unpowered (bike) cars per trainset (eight total per trainset). This scope is funded by Caltrain outside of the PCEP.

<sup>&</sup>lt;sup>1</sup> Column B "Current Budget" includes executed change orders and awarded contracts.

<sup>&</sup>lt;sup>2.</sup> Column C "Cost This Month" represents the cost of work paid this month.

<sup>3.</sup> Column D "Cost To Date" includes actuals (amount paid) to date.

**Table 8-5 Budget Transfers of Contingency** 

Transfer	Description	Contingency <sup>1</sup>
ELECTRIFICATION		
BBI-CCO-023B	Insulated Rail Joints De-stressing	\$890,600
	ELECTRIFICATION SUBTOTAL	\$890,600
EMU		
PRO-CCO-010	Deletion of Plastic Bollards Around New Inspection Pit	(\$3,324)
PRO-CCO-011	Fixing Broken Conduit in Concrete Slab North of Maintenance Building	\$4,286
PRO-CCO-012	Epoxy Dowels at New Stairwells	\$3,526
PRO-CCO-013	Deletion of the Removal and Replacement of Pump Disconnect Switches	(\$7,007)
PRO-CCO-014	Recycled Base Rock for Backfill at Pressurized Water Line at Parts Storage Warehouse	\$1,411
PRO-CCO-015	Cut and Cap Oil Line	\$1,002
PRO-CCO-016	Installation of Homerun Conduit	\$27,404
PRO-CCO-017	Potholing for Boosted Water Line	\$18,476
PRO-CCO-018	Cap Compressed Air Line	\$9,519
PRO-CCO-019	Acoustic Ceiling Removal at Component Test Room	\$4,253
	EMU SUBTOTAL	\$59,546
	PCEP TOTAL	\$950,146

Notes regarding tables above:

Table 8-5 shows budget transfers of project contingency implemented during the current monthly reporting period. This table includes contingency transfers for both executed contract change orders as covered under Section 9.0 and uses of contingency for Program budget line items outside the five PCEP contracts.

Appendix D includes costs broken down by Standard Cost Code (SCC) format. This format is required for reporting of costs to the FTA. The overall project total in the SCC format is lower than the project costs in table 8-3. This is due to the exclusion of costs incurred prior to the project entering the Project Development phase.

<sup>1.</sup> Budget amount transferred from project contingency. A negative amount represents a credit to contingency.

# 9.0 CHANGE MANAGEMENT

The change management process establishes a formal administrative work process associated with the initiation, documentation, coordination, review, approval and implementation of changes that occur during the design, construction or manufacturing of the PCEP. The change management process accounts for impacts of the changes and ensures prudent use of contingency.

Currently the PCEP contracts are BBII, CEMOF, Stadler, SCADA, Tunnel Modifications, and Amtrak.

A log of all executed change orders can be found in Appendix E.

# **Executed Contract Change Orders (CCO) This Month**

# **Electrification Contract**

Change Order Authority (5% of BBII Contract)

5% x \$696,610,558 = \$34,830,528

Date	Change Number	Description	CCO Amount
2/5/2020	BBI-053-CCO-023B	Insulated Rail Joints De-stressing	\$890,600

Total \$890,600

#### **EMU Contract**

Change Order Authority (5°	% of Stadler Contract)
----------------------------	------------------------

5% x \$550,899,459 = \$27,544,973

Date	Change Number	Description		CCO Amount
	None			\$0
			Total	\$0

<sup>&</sup>lt;sup>1</sup> (When indicated) Change approved by the Board of Directors – not counted against the Executive Director's Change Order Authority.

#### SCADA Contract

Change Order Authority (15% of ARINC Contract)

15% x \$3,446,917 = \$517,038

\$0

Date	Change Number	Description	CCO Amount
	None		\$0

<sup>&</sup>lt;sup>1</sup> (When indicated) Change approved by the Board of Directors – not counted against the Executive Director's Change Order Authority.

# **Tunnel Modification Contract**

Change Order Authority (10% of ProVen Contract)<sup>2</sup>

10% x \$38,477,777 = \$3,847,778

Date	Change Number	Description	CCO Amount
1/29/2020	PROV-070-CCO-026	HMAC Quantity Overrun (CNPA - Drainage \$160,000.00)	\$160,000

Total \$160,000

Total

Change Management 9-1 February 29, 2020

<sup>1 (</sup>When indicated) Change approved by the Board of Directors – not counted against the Executive Director's Change Order Authority.

<sup>&</sup>lt;sup>1</sup> (When indicated) Change approved by the Board of Directors – not counted against the Executive Director's Change Order Authority.

<sup>&</sup>lt;sup>2</sup> Tunnel modification contract (\$38,477,777) includes: Notching (\$25,281,170) and Drainage (\$13,196,607). <sup>3</sup> Third Party Improvements/CNPA Projects that are funded with non-PCEP funds.

# **CEMOF Contract**

#### Change Order Authority (10% of ProVen Contract)

10% x \$6,550,777 = \$655,078

Date	Change Number	Description	CCO Amount
2/13/2020	PROV-071-CCO-010	Deletion of Plastic Bollards Around New Inspection Pit	(\$3,324)
2/13/2020	PROV-071-CCO-011	Fixing Broken Conduit in Concrete Slab North of Maintenance Building	\$4,286
2/13/2020	PROV-071-CCO-012	Epoxy Dowels at New Stairwells	\$3,526
2/13/2020	PROV-071-CCO-013	Deletion of the Removal and Replacement of Pump Disconnect Switches	(\$7,007)
2/13/2020	PROV-071-CCO-014	Recycled Base Rock for Backfill at Pressurized Water Line at Parts Storage Warehouse	\$1,411
2/20/2020	PROV-071-CCO-015	Cut and Cap Oil Line	\$1,002
2/25/2020	PROV-071-CCO-016	Installation of Homerun Conduit	\$27,404
2/25/2020	PROV-071-CCO-017	Potholing for Boosted Water Line	\$18,476
2/28/2020	PROV-071-CCO-018	Cap Compressed Air Line	\$9,519
2/28/2020	PROV-071-CCO-019	Acoustic Ceiling Removal at Component Test Room	\$4,253
		Total	\$59.546

<sup>1 (</sup>When indicated) Change approved by the Board of Directors – not counted against the Executive Director's Change Order Authority.

# **Amtrak AEM-7 Contract**

Change Order Authority (Lump Sum)				Up to \$150,000
Date	Change Number	Description		CCO Amount
	None			\$0
			Total	\$0

#### Notes:

<sup>&</sup>lt;sup>1.</sup> When the threshold of 75% is reached, staff may return to the Board to request additional authority.

#### 10.0 FUNDING

Figure 10-1 depicts a summary of the funding plan for the PCEP. It provides a breakdown of the funding partners as well as the allocated funds. As previously reported, FTA awarded amendments to include \$67 million in Fiscal Year 2019 Section 5307 formula funds, and the next \$100 million in Core Capacity funds, in the existing grants for the project.

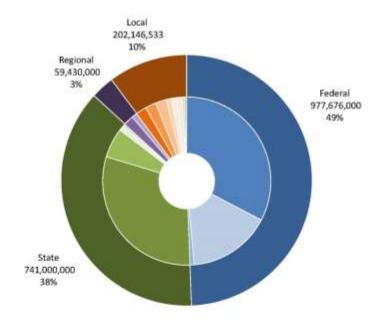



Figure 10-1 Funding Plan



#### Notes:

<sup>\*</sup>Includes necessary fund transfer with SMCTA

<sup>\*\*</sup>Includes \$4M CMAQ Transfer considered part of SF local contribution



#### 11.0 RISK MANAGEMENT

The risk management process is conducted in an iterative fashion throughout the life of the project. During this process, new risks are identified, other risks are resolved or managed, and potential impacts and severity modified based on the current situation. The Risk Management team's progress report includes a summary on the effectiveness of the Risk Management Plan, any unanticipated effects, and any correction needed to handle the risk appropriately.

The Risk Management team meets monthly to identify risks and corresponding mitigation measures. Each risk is graded based on the potential cost and schedule impacts they could have on the project. This collection of risks has the greatest potential to affect the outcome of the project and consequently is monitored most closely. For each of the noted risks, as well as for all risks on the risk register, mitigation measures have been identified and are being implemented. Progress in mitigating these risks is confirmed at monthly risk assessment meetings attended by project team management and through continuous monitoring of the Risk Management Lead.

The team has identified the following items as top risks for the project (see Appendix F for the complete Risk Table):

- 1. The contractor may not complete and install signal design including two-speed check modifications within budget and schedule.
- 2. Extent of differing site conditions and associated redesign efforts results in delays to the completion of the electrification contract and increases program costs.
- 3. Potential that modifications to the PTC database and signal software are not completed in time for cutover and testing.
- 4. Additional property acquisition is necessitated by changes in design.
- 5. Contractor generates hazardous materials that necessitate proper removal and disposal in excess of contract allowances and expectations.
- 6. Rejection of Design Variance Request (DVR) for Auto Transformer Feeder (ATF) and static wires results in cost and schedule impacts to PCEP.
- 7. Sub-optimal contractor sequencing when progressing design and clearing foundation locations may result in construction inefficiencies.
- 8. Changes to PTC implementation schedule could delay completion of the electrification work. Cost and schedule of BBII contract could increase as a result of change in PTC system.
- 9. Track access does not comply with contract-stipulated work windows.
- TASI may not have sufficient number of signal maintainers for testing.

#### **Activity This Month**

- Updated risk descriptions, effects, and mitigations based upon weekly input from risk owners. Monthly cycle of risk updating was completed based on schedules established in the Risk Identification and Mitigation Plan.
- Updated risk retirement dates based upon revisions to the project schedule and input from risk owners.

# **Monthly Progress Report**

- Continued weekly monitoring of risk mitigation actions and publishing of the risk register.
- The Risk Management team attended Project Delivery, Electrification, and Systems Integration meetings to monitor developments associated with risks and to identify new risks.

Figures 11-1 and 11-2 show the risks identified for the program. Risks are categorized as top risk, upcoming risk, and all other risks. The categories are based on a rating scale composed of schedule and cost factors. Top risks are considered to have a significantly higher than average risk grade. Upcoming risks are risks for which mitigating action must be taken within 60 days. All other risks are risks not falling into other categories.

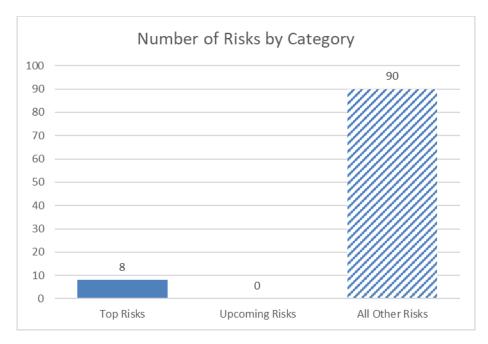


Figure 11-1 Monthly Status of Risks

#### **Total Number of Active Risks = 98**

Note: Updating of risk retirement dates resulted in no risks falling with the criteria for "Upcoming Risks," which is that the retirement date is within 60 days of the date that the update is conducted.

Risk Management 11-2 February 29, 2020

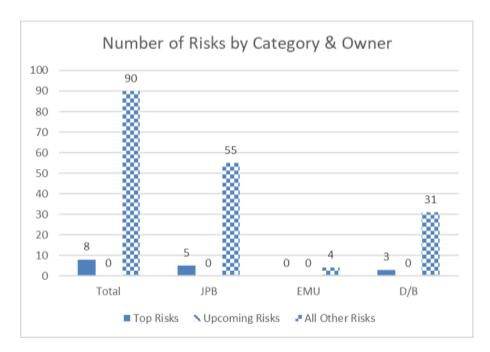


Figure 11-2 Risk Classification

#### **Total Number of Active Risks = 98**

Note: Updating of risk retirement dates resulted in no risks falling with the criteria for "Upcoming Risks," which is that the retirement date is within 60 days of the date that the update is conducted.

- Conduct weekly monitoring of risk mitigation actions and continue publishing risk register.
- Update risk descriptions, effects, mitigations and retirement dates based on weekly monitoring and attendance at key project meetings.
- Convene Risk Assessment Committee meeting.
- Prepare for risk refresh workshop.



#### 12.0 ENVIRONMENTAL

#### 12.1. Permits

The PCEP has obtained the required environmental permits from the following agencies/federal regulations: Section 106 of the National Historic Preservation Act of 1966 (NHPA), Section 7 of the Endangered Species Act (ESA), United States Army Corps of Engineers, San Francisco Bay Regional Water Quality Control Board (SFWQCB), the California Department of Fish and Wildlife, and the San Francisco Bay Conservation Development Commission.

#### **Activity This Month**

None

#### **Activity Next Month**

None

### 12.2. Mitigation Monitoring and Reporting Program (MMRP)

The California Environmental Quality Act (CEQA) requires that a Lead Agency establish a program to monitor and report on mitigation measures that it has adopted as part of the environmental review process. The PCEP team has prepared a MMRP to ensure that mitigation measures identified in the PCEP Environmental Impact Report are fully implemented during project implementation. PCEP will implement the mitigation measures through its own actions, those of the DB contractor and actions taken in cooperation with other agencies and entities. The status of each mitigation measure in the MMRP is included in Appendix G.

#### **Activity This Month**

- Environmental compliance monitors were present during project activities (OCS pole foundation installation, potholing for utility location, clear and grub, duct bank and manhole installation, tree trimming/removal, conduit installation, traction power station form work) occurring in areas that required environmental compliance monitoring. The monitoring was conducted in accordance with measures in the MMRP in an effort to minimize potential impacts on sensitive environmental resources.
- Noise and vibration monitoring also occurred during project activities, and nonhazardous soil was removed from the right of way (ROW).
- Environmentally Sensitive Area (ESA) delineation (staking and/or fencing) occurred to delineate jurisdictional waterways and other potentially sensitive areas that should be avoided during upcoming construction activities. Pre-construction nesting bird surveys during the nesting bird season were initiated (nesting bird season is defined as February 1 through September 15), and protocol-level surveys for a sensitive avian species continued at previously identified potential habitat locations. Wildlife exclusion fencing installation and monitoring occurred adjacent to portions of the alignment designated for wildlife exclusion fencing. Protocol-level surveys for a sensitive avian species were initiated at previously identified potential habitat locations.

# **Monthly Progress Report**

- Best management practices (BMP) installation (e.g., silt fencing, straw wattles, soil
  covers) occurred at equipment staging areas and other work areas throughout the
  alignment in accordance with the project-specific Stormwater Pollution Prevention
  Plan (SWPPP). An assessment of two existing subsurface pipes by a certified
  Asbestos Consultant occurred during this reporting period, and a specification
  describing the methods for removal and disposal is currently in progress.
- An assessment of additional subsurface pipes by a certified Asbestos Consultant occurred during this reporting period, and a specification describing the methods for removal and disposal is currently in progress.

- Environmental compliance monitors will continue to monitor project activities (OCS pole foundation installation, pot holing for utility location, duct bank and manhole installation, tree trimming/removal, conduit installation, utility removal, traction power form work, etc.) occurring in areas that require environmental compliance monitoring in an effort to minimize potential impacts on sensitive environmental resources in accordance with the MMRP.
- Noise and vibration monitoring of project activities will continue to occur and nonhazardous soil will continue to be removed.
- Biological surveyors will continue to conduct pre-construction surveys for sensitive
  wildlife species ahead of project activities. Pre-construction nesting bird surveys
  during the nesting bird season will continue (nesting bird season is defined as
  February 1 through September 15), and protocol-level surveys for sensitive avian
  species will continue for the 2020 breeding season at previously identified potential
  habitat locations. BMPs.
- BMPs installation will continue in accordance with the project-specific SWPPP, and ESA staking and fencing will continue to occur, to delineate jurisdictional waterways, and other potentially sensitive areas, that should be avoided during upcoming project activities.
- Wildlife exclusion fencing will continue to be installed and maintained prior to upcoming construction activities adjacent to potentially suitable habitat for sensitive wildlife species.


#### 13.0 UTILITY RELOCATION

Implementation of the PCEP requires relocation or rerouting of both public and private utility lines and/or facilities. Utility relocation will require coordination with many entities, including regulatory agencies, public safety agencies, federal, state, and local government agencies, private and public utilities, and other transportation agencies and companies. This section describes the progress specific to the utility relocation process.

### **Activity This Month**

- Worked with all utilities on review of overhead utility line relocations based on the current design.
- Coordinated with individual utility companies on relocation plans and schedule for incorporation with Master Program Schedule.
- Coordinated work with communications utilities on review of relocation design.
- Continued to coordinate relocation work for SVP and Palo Alto Power facilities.
- Continued to coordinate relocation by communication cable owners such as AT&T and Comcast.
- Conducted utility coordination meeting to discuss overall status and areas of potential concern from the utilities.

- Coordinate with individual utility owners on the next steps of relocations, including support of any required design information.
- Update the relocation schedule as information becomes available from the utility owners.
- Continue to review relocation design SVP, Palo Alto Power, and communications companies and coordinate relocation field work.
- Continue communication relocations in all Segments.
- Continue SVP and Palo Alto Power relocations in Segment 3.



#### 14.0 REAL ESTATE

The PCEP requires the acquisition of a limited amount of real estate. In general, Caltrain uses existing Right of Way (ROW) for the PCEP, but in certain locations, will need to acquire small portions of additional real estate to expand the ROW to accommodate installation of OCS supports (fee acquisitions or railroad easements) and associated Electrical Safety Zones (ESZ) (easements). There are two larger full acquisition areas required for wayside facilitates. The PCEP Real Estate team manages the acquisition of all property rights. Caltrain does not need to acquire real estate to complete the EMU procurement portion of the PCEP.

Of the parcels identified at the beginning of the project, there remain only five owners from whom the agency requires possession; of which two are in redesign.

The Real Estate team's current focus is working to identify new parcels and acquire them in conjunction with the project schedule.

- Staff has defined a process to ensure that BBII conveys new needs as soon as possible.
  - BBII must justify and JPB must approve all new parcels.
- Design needs to progress to enable BBII to identify exact acquisition areas.
- Staff is conducting pre-acquisition activities as appropriate.
- JPB has approved four new parcels to date.

# **Activity This Month**

- Continued negotiations with Willowbend Apartment's legal counsel and ordered updated appraisal.
- Staff continues to review potential new pole locations and providing feedback to the design team.
- Staff engaged internal signal team and BBII signal team to determine potential Real Estate interests.
- Review of proposed ESZs from BBII.
- Preparation of First Written Offer package for KB Homes. Reviewed ESZ requirements for KB Homes to confirm acquisitions.
- Through the Real Estate weekly meetings and the BBII bi-weekly meetings, the need for additional acquisition on the Sonora Gray parcel were eliminated.
- Reviewing parcel acquisition options for Marchese parcel with Santa Clara Valley Water District.
- Potholing was completed at Diridon Hospitality site. Working with engineers to finalize design.
- Staff is actively working with PG&E and VTA to gain access to their properties for potholing. Submitted acquisition information package/plan to PG&E for their review and started appraisal of PG&E property based on revised design from BBII.
- Finalizing appraisal map for Britannia Gateway, which requires PG&E approval.

# **Monthly Progress Report**

- Continue to negotiate for all open parcels.
- Continue review of ESZ needs submitted by BBII compared to direction from contract.
- Continue to meet with internal signal team and BBII signal team to determine potential Real Estate needs.
- Finalize appraisals for PG&E parcel, Google parcel, and South San Francisco parcel and make offers.
- Send updated Grant Deeds to Stephens reflecting the new legal descriptions.
- Meet with Intuitive Surgical to discuss the modified acquisitions on their property.
- Safety group to coordinate with VTA safety to comply with their permitting requirements.
- Finalize design for Diridon Hospitality and meet with their real estate and design team.
- Continue to work with Segment 3 and 4 owners for early access to pothole.
- Make offers on the parcel for which appraisals have been completed.
- Actively participate in Foundation/Pothole and Gannett Fleming weekly meetings.
- Continue to work with project team to identify and analyze new potential parcels.
- Map newly identified parcels.

#### 15.0 THIRD PARTY AGREEMENTS

Third-party coordination is necessary for work impacting public infrastructure, utilities, ROW acquisitions, and others. Table 15-1 below outlines the status of necessary agreements for the PCEP.

**Table 15-1 Third-Party Agreement Status** 


Туре	Agreement	Third-Party	Status
		City & County of San Francisco	Executed
		City of Brisbane	Executed
		City of South San Francisco	Executed
		City of San Bruno	Executed
		City of Millbrae	Executed
		City of Burlingame	Executed
		City of San Mateo	Executed
		City of Belmont	Executed
		City of San Carlos	Executed
	Construction & Maintenance 1	City of Redwood City	Executed
Governmental		City of Atherton	In Process
Jurisdictions		County of San Mateo	Executed
		City of Menlo Park	Executed
		City of Palo Alto	Executed
		City of Mountain View	Executed
		City of Sunnyvale	Executed
		City of Santa Clara	Executed
		County of Santa Clara	Executed
		City of San Jose	Executed
	Condemnation Authority	San Francisco	In Process
		San Mateo	Executed
		Santa Clara	Executed
Utilities	Infrastructure	PG&E	Executed
Ountles	Operating Rules	CPUC	Executed
	Construction & Maintenance	Bay Area Rapid Transit	Executed <sup>2</sup>
Transportation	Construction & Maintenance	California Dept. of Transportation (Caltrans)	Not needed <sup>3</sup>
& Railroad	Trackage Rights	UPRR	Executed <sup>2</sup>

Notes regarding table above:

<sup>1.</sup> Agreements memorialize the parties' consultation and cooperation, designate respective rights and obligations and ensure cooperation between the JPB and the 17 cities and three counties along the Caltrain ROW and within the PCEP limits in connection with the designand construction of the PCEP.

<sup>&</sup>lt;sup>2.</sup> Utilizing existing agreements.

<sup>3.</sup> Caltrans Peer Process utilized. Formal agreement not needed.



#### 16.0 GOVERNMENT AND COMMUNITY AFFAIRS


The Community Relations and Outreach team coordinates all issues with all jurisdictions, partner agencies, government organizations, businesses, labor organizations, local agencies, residents, community members, other interested parties, and the media. In addition, the team oversees the BBII's effectiveness in implementing its Public Involvement Program. The following PCEP-related external affairs meetings took place this month:

# **Presentations/Meetings**

- Caltrain Citizen's Advisory Committee
- Joint Venture Silicon Valley State of the Valley Event

# Third Party/Stakeholder Actions

Santa Clara Bridge Attachments – Design Change Notice Drawings



# 17.0 DISADVANTAGED BUSINESS ENTERPRISE (DBE) PARTICIPATION AND LABOR STATISTICS

BBII proposed that 5.2% (\$36,223,749) of the total DB base contract value (\$696,610,558) would be subcontracted to DBEs.

# **Activity This Month**

As expressed in Figure 17-1 below, to date:

- \$34,295,491 has been paid to DBE subcontractors.
- BBII reports that \$38.51 million of DBE contracts have been awarded (to be verified).
- 4.9% has been achieved.




Figure 17-1 DBE Participation

# **Activity Next Month**

In order to reach the 5.2% DBE participation goal, BBII has proposed the following key actions:

"In the month of March, 2020, we continue to anticipate increasing our DBE commitments to firms who we are currently negotiating pricing on proposed work or Professional Services Agreements. We are optimistic about the prospect of making future awards to DBE firms. We also anticipate that the existing project work will increase resulting in expanded work for current DBE subcontractors."



#### **18.0 PROCUREMENT**

Invitation for Bids (IFB)/Request for Quotes (RFQ)/ Request for Proposals (RFP) Issued this Month:

None

Bids, Quotes, Proposals in Response to IFB/RFQ/RFP Received this Month:

None

**Contract Awards this Month:** 

None

Work Directive (WD)/Purchase Order (PO) Awards & Amendments this Month:

Multiple WDs & POs issued to support the program needs

In Process IFB/RFQ/RFP/Contract Amendments:

None

**Upcoming Contract Awards/Contract Amendments:** 

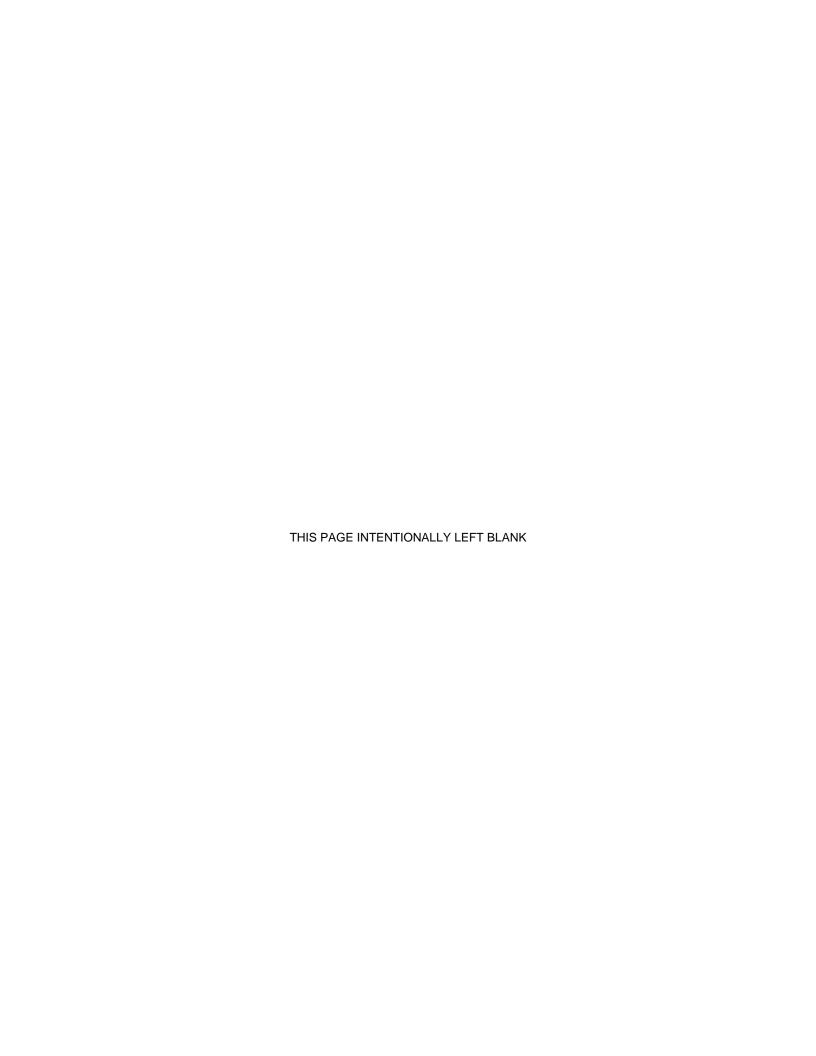
None

**Upcoming IFB/RFQ/RFP to be Issued:** 

• RFQ - Scissor Lift Work Platform

**Existing Contracts Amendments Issued:** 

None



# 19.0 TIMELINE OF MAJOR PROJECT ACCOMPLISHMENTS

Below is a timeline showing major project accomplishments from 2001 to 2017:


<b>Date</b> 2001	Milestone Began federal National Environmental Policy Act (NEPA) Environmental Assessment (EA) / state EIR clearance process
2002	Conceptual Design completed
2004	Draft NEPA EA/EIR
2008	35% design complete
2009	Final NEPA EA/EIR and Finding of No Significant Impact (FONSI)
2014	RFQ for electrification RFI for EMU
2015	JPB approves final CEQA EIR  JPB approves issuance of RFP for electrification  JPB approves issuance of RFP for EMU  Receipt of proposal for electrification  FTA approval of Core Capacity Project Development
2016	JPB approves EIR Addendum #1: PS-7 FTA re-evaluation of 2009 FONSI Receipt of electrification best and final offers Receipt of EMU proposal Application for entry to engineering to FTA Completed the EMU Buy America Pre-Award Audit and Certification Negotiations completed with Stadler for EMU vehicles Negotiations completed with BBII, the apparent best-value electrification firm JPB approves contract award (LNTP) to BBII JPB approves contract award (LNTP) to Stadler FTA approval of entry into engineering for the Core Capacity Program Application for FFGA
2017	FTA finalized the FFGA for \$647 million in Core Capacity funding, met all regulatory requirements including end of Congressional Review Period (February)  FTA FFGA executed, committing \$647 million to the project (May)  JPB approves \$1.98 billion budget for PCEP (June)  Issued NTP for EMUs to Stadler (June 1)  Issued NTP for electrification contract to BBII (June 19)  Construction began (August)  EMU manufacturing began (October)  Issued NTP for SCADA to Rockwell Collins (ARINC) (October)  Issued NTP for CEMOF Facility Upgrades to HNTB (November)

Date	Milestone
2018	Completed all PG&E agreements
	JPB approves contract award to Mitsui for the purchase of electric locomotives and Amtrak for overhaul services, storage, acceptance testing, training, and shipment of locomotive to CEMOF
	JPB approves authorization for the Executive Director to negotiate final contract award to ProVen for tunnel modifications and track rehabilitation project
	JPB approves contract award (LNTP) to ProVen for tunnel modifications
	Issued NTP to ProVen for tunnel modifications (October)
	Amended contract with ProVen to include OCS in the tunnels (November)
2019	JPB approves contract award to ProVen for CEMOF modifications (February)
	JPB approves LNTP to ProVen for CEMOF modifications (April)
	JPB approves NTP to ProVen for CEMOF modifications (September)

February 29, 2020 Timeline 19-2

**APPENDICES** 

Appendices February 29, 2020



Appendix A – Acronyms

Appendix A - Acronyms February 29, 2020



AIM	Advanced Information Management	EA	Environmental Assessment	
ARINC	Aeronautical Radio, Inc.	EAC	Estimate at Completion	
BAAQMD	Bay Area Air Quality Management District	EIR	Environmental Impact Report	
BBII	Balfour Beatty Infrastructure, Inc.	EOR	Engineer of Record	
CAISO	California Independent System Operator	EMU	Electric Multiple Unit	
OAIOO		ESA	<b>Endangered Species Act</b>	
CalMod	Caltrain Modernization Program	ESA	Environmental Site Assessments	
Caltrans	California Department of	FAI	First Article Inspection	
CDFW	Transportation  California Department of	FEIR	Final Environmental Impact Report	
	Fish and Wildlife	FNTP	Full Notice to Proceed	
CEMOF	Centralized Equipment Maintenance and Operations Facility	FFGA	Full Funding Grant Agreement	
CEQA	California Environmental Quality Act (State)	FONSI	Finding of No Significant Impact	
CHSRA	California High-Speed Rail Authority	FRA	Federal Railroad Administration	
CIP	Capital Improvement Plan	FTA	Federal Transit Administration	
CNPA	Concurrent Non-Project Activity	GO	General Order	
CPUC	California Public Utilities Commission	HSR	High Speed Rail	
CTC.		ICD	Interface Control Document	
CTC	Centralized Traffic Control	IFC	Issued for Construction	
DB	Design-Build	ITS	Intelligent Transportation	
DBB	Design-Bid-Build	110	System	
DBE	Disadvantaged Business Enterprise	JPB	Peninsula Corridor Joint Powers Board	
DEMP	Design, Engineering, and Management Planning	LNTP	Limited Notice to Proceed	

MMRP	Mitigation, Monitoring, and Reporting Program	RFI	Request for Information	
MOU	Memorandum of Understanding	RFP	Request for Proposals	
IVIOU		RFQ	Request for Qualifications	
MPS	Master Program Schedule	ROCS	Rail Operations Center System	
NCR	Non Conformance Report	ROW	Right of Way	
NEPA	National Environmental Policy Act (Federal)	RRP	Railroad Protective Liability	
NHPA	National Historic Preservation Act	RSD	Revenue Service Date	
NMFS	National Marine Fisheries Service	RWP	Roadway Worker Protection	
NTP	Notice to Proceed	SamTrans	San Mateo County Transit District	
ocs	Overhead Contact System	SCADA	Supervisory Control and Data Acquisition	
PCEP	Peninsula Corridor Electrification Project			
PCJPB	Peninsula Corridor Joint	SCC	Standard Cost Code	
PG&E	Powers Board Pacific Gas and Electric	SPUR	San Francisco Bay Area Planning and Urban Research Association	
		CEDCDC		
PHA	Preliminary Hazard Analysis	SFBCDC	San Francisco Bay Conservation Development Commission	
PMOC	Project Management Oversight Contractor	SFCTA	San Francisco County Transportation Authority	
PS	Paralleling Station	CEMTA		
PTC	Positive Train Control	SFMTA	San Francisco Municipal Transportation Authority	
QA	Quality Assurance	SFRWQCB	San Francisco Regional	
QC	Quality Control		Water Quality Control Board	
QMP	Quality Management Plan	SOGR	State of Good Repair	
QMS	Quality Management System	SSCP	Safety and Security Certification Plan	
RAMP	Real Estate Acquisition Management Plan	SSMP	Safety and Security Management Plan	
RE	Real Estate	SSWP	Site Specific Work Plan	

SWS Switching Station

TASI TransitAmerica Services

Inc.

TBD To Be Determined

**TPS** Traction Power Substation

TVA Threat and Vulnerability

**Assessment** 

**UPRR** Union Pacific Railroad

**USACE** United States Army Corp of


**Engineers** 

USFWS U.S. Fish and Wildlife

**Service** 

VTA Santa Clara Valley

**Transportation Authority** 



	Peninsula Corridor Electrification Project  Monthly Progress Report
	Monthly Progress Report
Ann an div D. Franking	Doute or Montings
Appendix B – Funding	Partner Meetings




# Funding Partner Meeting Representatives Updated February 29, 2020

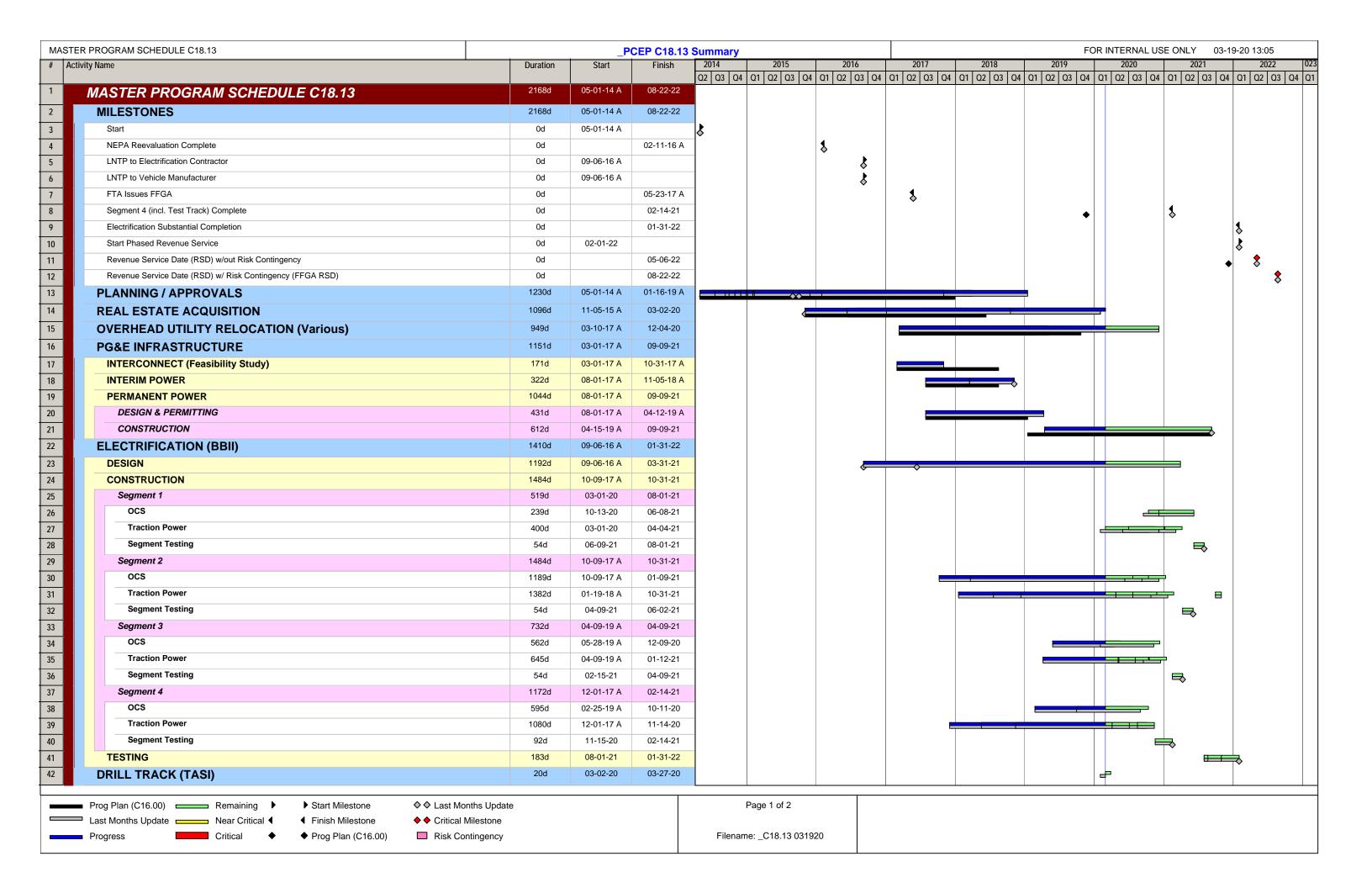
Agency	CHSRA	MTC	SFCTA/SFMTA/CCSF	SMCTA	VTA
FTA Quarterly Meeting	<ul><li>Boris Lipkin</li><li>Simon Whitehorn</li><li>Wai Siu (info only)</li></ul>	Anne Richman	Luis Zurinaga	April Chan     Peter Skinner	Jim Lawson
Funding Partners Quarterly Meeting	<ul><li>Boris Lipkin</li><li>Simon Whitehorn</li><li>John Popoff</li></ul>	Trish Stoops	Luis Zurinaga	April Chan     Peter Skinner	Krishna Davey
Funding Oversight (monthly)	Kelly Doyle	Anne Richman     Kenneth Folan	<ul><li>Anna LaForte</li><li>Maria Lombardo</li><li>Luis Zurinaga</li><li>Monique Webster</li><li>Ariel Espiritu Santo</li></ul>	April Chan     Peter Skinner	Jim Lawson     Marcella Rensi     Michael Smith
Change Management Board (monthly)	Bruce Armistead     Boris Lipkin     Simon Whitehorn	Trish Stoops     Kenneth Folan	Luis Zurinaga     Tilly Chang     (info only)	Joe Hurley	Krishna Davey     Jim Lawson     Nuria Fernandez     (info only)
Master Program Schedule Update (monthly)	Wai Siu	Trish Stoops	Luis Zurinaga	Joe Hurley	Jim Lawson
Risk Assessment Committee (monthly)	Wai Siu	Trish Stoops	Luis Zurinaga	Joe Hurley	Krishna Davey
PCEP Delivery Coordination Meeting (bi-weekly	Wai Siu	Trish Stoops	Luis Zurinaga	Joe Hurley	Krishna Davey
Systems Integration Meeting (bi-weekly	Wai Siu	Trish Stoops	Luis Zurinaga	Joe Hurley	Krishna Davey

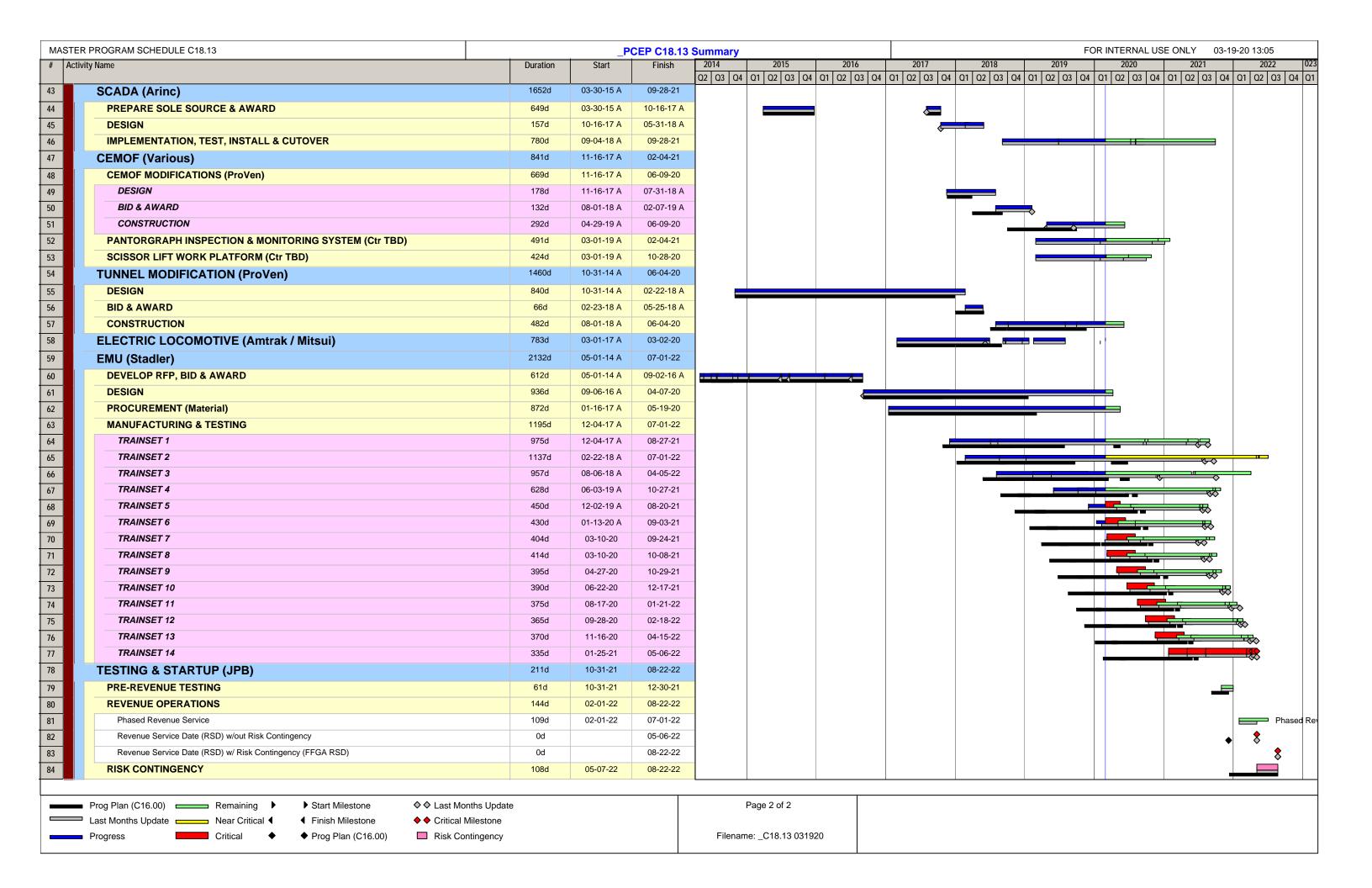


Appendix C - Schedule

Appendix C – Schedule February 29, 2020









Appendix D – Standard Cost Codes

Appendix D – SCC February 29, 2020



	FFGA Baseline	Approved Budget	Cost This Month	Cost To Date	Estimate To Complete	Estimate At
Description of Work	Budget (A)	(B)	(C)	(D)	(E)	Completion (F) = (D) + (E)
10 - GUIDEWAY & TRACK ELEMENTS	\$14,256,739	\$27,308,610	\$555,064	\$24,993,510	\$2,838,595	\$27,832,105
10.02 Guideway: At-grade semi-exclusive (allows cross-traffic)	\$2,500,000	\$2,500,000	\$0	\$66,807	\$2,433,193	\$2,500,000
10.07 Guideway: Underground tunnel	\$8,110,649	\$24,808,610	\$555,064	\$24,926,703	\$405,402	\$25,332,105
10.07 Allocated Contingency	\$3,646,090	\$0	\$0	\$0	\$0	\$0
30 - SUPPORT FACILITIES: YARDS, SHOPS, ADMIN. BLDGS	\$2,265,200	\$6,639,132	\$350,032	\$2,268,157	\$4,400,519	\$6,668,676
30.03 Heavy Maintenance Facility	\$1,344,000	\$6,639,132	\$350,032	\$2,268,157	\$4,400,519	\$6,668,676
30.03 Allocated Contingency	\$421,200	\$0	\$0	\$0	\$0	\$0
30.05 Yard and Yard Track	\$500,000	\$0	\$0	\$0	\$0	\$0
40 - SITEWORK & SPECIAL CONDITIONS	\$255,072,402	\$268,579,560	\$5,009,189	\$163,525,226		\$272,489,348
40.01 Demolition, Clearing, Earthwork	\$3,077,685	\$3,077,685	\$0	\$4,076,000	(\$998,315)	\$3,077,685
40.02 Site Utilities, Utility Relocation	\$62,192,517	\$93,328,599	\$3,653,682	\$78,683,916	\$15,644,684	\$94,328,599
40.02 Allocated Contingency	\$25,862,000	(\$0)	\$0	\$0	(\$0)	(\$0)
40.03 Haz. mat'l, contam'd soil removal/mitigation, ground water treatments	\$2,200,000	\$3,150,000	\$0	\$4,750,000	\$264,172	\$5,014,172
40.04 Environmental mitigation, e.g. wetlands, historic/archeologic,	4		4	4	4	
parks	\$32,579,208	\$32,579,208	\$54,000	\$1,851,495	\$31,102,713	\$32,954,208
40.05 Site structures including retaining walls, sound walls	\$568,188	\$568,188	\$0	\$0	\$568,188	\$568,188
40.06 Pedestrian / bike access and accommodation, landscaping	\$804,933	\$764,933	\$40,000	\$40,000	\$724,933	\$764,933
40.07 Automobile, bus, van accessways including roads, parking lots	\$284,094	\$284,094 \$114,216,852	\$0 \$1,261,507	\$0	\$284,094	\$284,094 \$116,058,516
40.08 Temporary Facilities and other indirect costs during construction	\$107,343,777 \$20,160,000	. , ,	. , ,	\$74,123,816	\$41,934,700	<u> </u>
40.08 Allocated Contingency 50 - SYSTEMS	. , ,	\$20,610,000	\$0	\$0	\$19,438,953	\$19,438,953
50.5YSTEMS 50.01 Train control and signals	\$504,445,419	\$522,367,159	\$8,859,132	\$148,596,698		\$538,377,755
50.01 Train control and signals 50.01 Allocated Contingency	\$97,589,149 \$1,651,000	\$100,374,268 \$0	\$1,958,270 \$0	\$27,654,140	\$74,302,842 \$0	\$101,956,982
50.02 Traffic signals and crossing protection	\$23,879,905	\$23,879,905	\$0	\$0 \$0	\$23,879,905	\$23,879,905
50.02 Allocated Contingency	\$1,140,000	\$1,140,000	\$0	\$0	\$1,140,000	\$1,140,000
50.03 Traction power supply: substations	\$69,120,000	\$72,744,787	\$386,851	\$32,121,622	\$65,850,102	\$97,971,724
50.03 Allocated Contingency	\$31,755,013	\$27,990,895	\$380,831	\$32,121,022	\$2,763,958	\$2,763,958
50.04 Traction power distribution: catenary and third rail	\$253,683,045	\$275,765,995	\$6,514,012	\$88,762,947	\$2,703,938	\$303,101,888
50.04 Allocated Contingency	\$18,064,000	\$12,908,011	\$0,514,012	\$00,702,547 \$0	(\$0)	(\$0)
50.05 Communications	\$5,455,000	\$5,455,000	\$0	\$57,989	\$5,397,011	\$5,455,000
50.07 Central Control	\$2,090,298	\$2,090,298	\$0	\$0	\$2,090,298	\$2,090,298
50.07 Allocated Contingency	\$18,000	\$18,000	\$0	\$0	\$18,000	\$18,000
60 - ROW, LAND, EXISTING IMPROVEMENTS	\$35,675,084	\$35,675,084	\$127,061	\$18,772,560	\$16,902,524	\$35,675,084
60.01 Purchase or lease of real estate	\$25,927,074	\$25,927,074	\$127,061	\$18,643,986	\$7,283,089	\$25,927,074
60.01 Allocated Contingency	\$8,748,010	\$8,748,010	\$0	\$0	\$8,748,010	\$8,748,010
60.02 Relocation of existing households and businesses	\$1,000,000	\$1,000,000	\$0	\$128,574	\$871,426	\$1,000,000
70 - VEHICLES (96)	\$625,544,147	\$625,657,938	\$846,697	\$187,947,424	\$435,878,866	\$623,826,291
70.03 Commuter Rail	\$589,167,291	\$592,327,115	\$846,697	\$187,409,145	\$404,724,026	\$592,133,171
70.03 Allocated Contingency	\$9,472,924	\$6,499,071	\$0	\$0	\$4,861,368	\$4,861,368
70.06 Non-revenue vehicles	\$8,140,000	\$8,067,821	\$0	\$538,280	\$7,529,541	\$8,067,821
70.07 Spare parts	\$18,763,931	\$18,763,931	\$0	\$0	\$18,763,931	\$18,763,931
80 - PROFESSIONAL SERVICES (applies to Cats. 10-50)	\$323,793,010	\$330,261,209	\$2,588,067	\$294,174,059	\$58,485,480	\$352,659,539
80.01 Project Development	\$130,350	\$130,350	\$0	\$280,180	(\$149,830)	\$130,350
80.02 Engineering (not applicable to Small Starts)	\$180,227,311	\$187,284,094	\$299,161	\$195,443,293	(\$3,557,586)	\$191,885,706
80.02 Allocated Contingency	\$1,866,000	\$5,045	\$0	\$0	\$101,942	\$101,942
80.03 Project Management for Design and Construction	\$72,029,265	\$74,332,188	\$1,666,460	\$73,052,189	\$15,900,819	\$88,953,008
80.03 Allocated Contingency	\$9,388,080	\$8,000,396	\$0	\$0	\$8,000,396	\$8,000,396
80.04 Construction Administration & Management	\$23,677,949	\$25,347,671	\$604,324	\$15,749,676	\$15,507,387	\$31,257,063
80.04 Allocated Contingency	\$19,537,000	\$17,867,277	\$0	\$0	\$11,957,886	\$11,957,886
80.05 Professional Liability and other Non-Construction Insurance	\$3,500,000	\$4,581,851	\$0	\$4,581,851	\$0	\$4,581,851
80.06 Legal; Permits; Review Fees by other agencies, cities, etc.	\$7,167,275	\$6,341,599	\$18,122	\$5,027,012	\$4,949,588	\$9,976,599
80.06 Allocated Contingency	\$556,000	\$556,000	\$0	\$0	\$0	\$0
80.07 Surveys, Testing, Investigation, Inspection	\$3,287,824	\$3,388,781	\$0	\$39,858	\$3,348,923	\$3,388,781
80.08 Start up	\$1,797,957	\$1,797,957	\$0	\$0		\$1,797,957
80.08 Allocated Contingency	\$628,000	\$628,000	\$0	\$0	\$628,000	\$628,000
Subtotal (10 - 80)	\$1,761,052,001	\$1,816,488,692	\$18,335,242	\$840,277,634	\$1,017,251,165	\$1,857,528,799
90 - UNALLOCATED CONTINGENCY	\$162,620,295	\$104,283,604	\$0	\$0		\$63,243,497
Subtotal (10 - 90) 100 - FINANCE CHARGES	\$1,923,672,296 \$6,998,638	\$1,920,772,296 \$9,898,638	\$18,335,242 \$0	\$840,277,634 \$6,075,070		\$1,920,772,296 \$9,898,638
Total Project Cost (10 - 100)	\$1,930,670,934	\$1,930,670,934	\$18,335,242	\$846,352,704	\$1,084,318,230	\$1,930,670,934



Peninsula Corridor Electrificat Monthly Progre	ion Project
Montnly Progra	ess Report
Appendix E – Change Order Logs	



# Change Order Logs

# **Electrification Contract**

Change Ord	er Authority (5% of BBII	Contract)		5% x \$696,610,558	= \$34,830,528
Date	Change Number	Description	CCO Amount	Change Order Authority Usage <sup>1</sup>	Remaining Authority
08/31/17	BBI-053-CCO-001	Track Access Delays Q4 2016	\$85,472	0.25%	\$34,745,056
02/28/18	BBI-053-CCO-003	Deletion of Signal Cable Meggering (Testing)	(\$800,000)	(2.30%)	\$35,545,056
02/21/18	BBI-053-CCO-004	Field Order for Differing Site Condition Work Performed on 6/19/17	\$59,965	0.17%	\$35,485,091
03/12/18	BBI-053-CCO-006	Track Access Delays for Calendar Quarter 1 2017	\$288,741	0.83%	\$35,196,350
04/24/18	BBI-053-CCO-002	Time Impact 01 Associated with Delayed NTP	\$9,702,667	$0.00\%^{2}$	-
04/24/18	BBI-053-CCO-008	2016 Incentives (Safety, Quality, and Public Outreach)	\$750,000	0.00%²	-
05/31/18	BBI-053-CCO-009	16th St. Grade Crossing Work Removal from BBII Contract	(\$685,198)	(1.97%)	\$35,881,548
05/31/18	BBI-053-CCO-012	2017 Incentives (Safety, Quality, and Public Outreach)	\$1,025,000	$0.00\%^{2}$	-
06/25/18	BBI-053-CCO-010	Pothole Change Of Shift	\$300,000	0.86%	\$35,581,548
06/25/18	BBI-053-CCO-013	Field Order for Signal Cable Relocation (FO# 31)	\$95,892	0.28%	\$35,485,656
06/25/18	BBI-053-CCO-015	TASI Pilot Transportation 2017	\$67,345	0.19%	\$35,418,311
06/26/18	BBI-053-CCO-005	Field Orders for Signal Cable Relocation (FO#s 26, 30)	\$191,836	0.55%	\$35,226,475
06/28/18	BBI-053-CCO-014	Field Orders for Signal Cable Relocation (FO-36 & FO-38)	\$145,694	0.42%	\$35,080,781
06/29/18	BBI-053-CCO-007	Track Access Delays for Calendar Quarter 2 2017	\$297,512	0.85%	\$34,783,269
06/29/18	BBI-053-CCO-011	Field Orders for Differing Site Condition (FO#s Partial 07A , 08-14)	\$181,013	0.52%	\$34,602,256
06/29/18	BBI-053-CCO-017	Field Order for NorCal Utility Potholing (FO# 27)	\$93,073	0.27%	\$34,509,183
06/29/18	BBI-053-CCO-018	Field Order for NorCal Utility Potholing (FO# 29)	\$76,197	0.22%	\$34,432,986
06/29/18	BBI-053-CCO-020	Field Orders for Differing Site Condition (FO#s 15-19)	\$118,364	0.34%	\$34,314,622
7/19/2018	BBI-053-CCO-019	Field Order for NorCal Utility Potholing (FO-032)	\$88,956	0.26 %	\$34,225,666
7/19/2018	BBI-053-CCO-021	As In-Service (AIS) Drawings for Segment 2 and 4 Signal Design (CN-009)	\$105,000	0.30 %	\$34,120,666
7/25/2018	BBI-053-CCO-022	CEMOF Yard Traction Power Feed (CN-008)	\$332,700	0.96 %	\$33,787,966
7/31/2018	BBI-053-CCO-028	Sonic Echo Impulse Testing	\$4,541	0.01 %	\$33,783,425
7/31/2018	BBI-053-CCO-026	TASI Pilot Transportation 2018 (CNC-0022)	\$50,409	0.14%	\$33,733,016
7/31/2018	BBI-053-CCO-027	Signal Cable Relocation (FOs-040 & 051)	\$196,114	0.56%	\$33,536,902
9/27/2018	BBI-053-CCO-030	Delete Spare 115k Disconnect Switches	(\$19,000)	(0.05)%	\$33,555,902
9/28/2018	BBI-053-CCO-031	Bldg A HVAC and FOB Card Reader Systems	\$76,500	0.22 %	\$33,479,402
9/28/2018	BBI-053-CCO-025A	Addition of Shunt Wire at Transverse Utility Crossing Locations - Design	\$925,000	2.66 %	\$32,554,402
9/28/2018	BBI-053-CCO-016A	UPRR MT-1 Pole Relocation - Design Changes	\$903,000	$0.00\%^{2}$	-
9/28/2018	BBI-053-CCO-024A	PG&E Utility Feed Connection to TPS#1 and TPS#2 (Design Only)	\$727,000	0.00%²	-
12/17/2018	BBI-053-CCO-032	PS-2 Site Relocation (Design Only)	\$291,446	0.84%	\$32,262,956
1/17/2019	BBI-053-CCO-023	Insulated Rail Joints	\$2,694,519	0.00%²	-
1/17/2019	BBI-053-CCO-029	CHSRA Early Pole Relocation (Design Only)	\$625,000	$0.00\%^{2,3}$	-
2/5/2019	BBI-053-CCO-040A	Increase in Potholing Quantity (unit price contract bid item by 25%)	\$1,662,500	4.77 %	\$30,600,456

### Peninsula Corridor Electrification Project

# **Monthly Progress Report**

Authority Usage   Authority   Sale   Authority   Sale   Authority   Sale   Authority   Sale   Authority   Sale   Authority   Sale   S	Change Ord	Change Order Authority (5% of BBII Contract)			5% x \$696,610,558	= \$34,830,528
PRSS-2 VTA/BART Pole Relocation (Design Only)   \$110.000   0.32%   \$30,490,456	Date	Change Number	Description	CCO Amount		
3/20/2019 BBI-053-CCO-035 Millbrae Avenue Existing Overhead Barrier (\$40,000) (0.11)% \$30,443,918 3/19/2019 BBI-053-CCO-046 Training in Design Software and Potholing \$136,611 0.39% \$30,307,307 4/8/2019 BBI-053-CCO-041 Speed Chack Speed Chack Additional Daytime Potholing (Increase Quantity by 500 \$150,000 0.43 \$29,860,325 5/30/2019 BBI-053-CCO-044 No Segment 4) SBI-053-CCO-048 Power Metering Devices \$101,908 0.29 \$29,608,417 6/13/2019 BBI-053-CCO-045 Incentive Payment for 2018 \$1,025,000 0.00%² C-6/13/2019 BBI-053-CCO-045 Incentive Payment for 2018 \$1,025,000 0.00%² C-6/13/2019 BBI-053-CCO-048 Power Metering Devices \$1,000,000 4.59 \$28,008,417 6/13/2019 BBI-053-CCO-048 PS-5 Site Relocation (Design Only) \$348,000 1.00 \$27,660,417 6/24/2019 BBI-053-CCO-054 Change Design Sequence for OCS Foundations \$37,500 0.11% \$27,622,917 7/1/2019 BBI-053-CCO-040B Increase Quantity for Utilities Potholing (Bid Item #9) \$1,867,700 5.36 \$25,755,217 1/10/2019 BBI-053-CCO-047 CEMOF Siot Drains (Design Only) \$69,000 0.20% \$25,186,217 8/16/2019 BBI-053-CCO-047 CEMOF Siot Drains (Design Only) \$69,000 0.20% \$25,186,217 8/16/2019 BBI-053-CCO-055 Shefiff's Deputy in Segment 4B \$4,644 0.01% \$25,181,573 8/16/2019 BBI-053-CCO-057 Mediator with Technical Expertise \$0 0.00% \$24,996,997 9/27/2019 BBI-053-CCO-061 Interconnect Renaming of Circuit Numbers \$58,058 0.17% \$24,938,939 9/27/2019 BBI-053-CCO-064 Track Access Delays - Quarter 1 2018 (Partial) \$343,496 0.99% \$24,595,443 11/15/2019 BBI-053-CCO-065A Foundation of OCS Shunt Wires in Segments 2 & 4 - Wire \$144,370 0.41 % \$24,232,310 11/16/2019 BBI-053-CCO-065A Foundation of OCS Shunt Wires in Segments 2 & 4 - Pole \$884,500 2.54 % \$22,946,309 11/16/2019 BBI-053-CCO-065A Foundation in Finite Potholing (Bid Item #9) \$34,000 0.00% \$24,996,997 11/1/2019 BBI-053-CCO-065A Foundation in Finite Relocation (FO-079 & FO-08) \$34,000 0.00% \$24,996,997 11/16/2019 BBI-053-CCO-065A Foundation in Finite Relocation (FO-079 & FO-08) \$34,000 0.00% \$24,996,997 11/16/2019 BBI-053-CCO-065A Foundation in Heritic Rel	3/5/2019	BBI-053-CCO-042A	\	\$110,000	, ,	
3/19/2019   BBI-053-CCO-046   Training in Design Software and Potholing   \$136,611   0.39%   \$30,307,307   \$4/8/2019   BBI-053-CCO-041   Speed Check   Additional Dayline Potholing (Increase Quantity by 500   1.56,000   0.43 %   \$29,860,325   \$29,860,325   \$6/6/2019   BBI-053-CCO-044   Additional Dayline Potholing (Increase Quantity by 500   1.56,000   0.43 %   \$29,710,325   \$6/6/2019   BBI-053-CCO-048   Power Metering Devices   \$101,908   0.29 %   \$29,608,417   \$6/13/2019   BBI-053-CCO-045   Incentive Payment for 2018   \$1,025,000   0.00%   \$29,608,417   \$6/13/2019   BBI-053-CCO-045   Incentive Payment for 2018   \$1,000,000   \$4.59 %   \$28,008,417   \$6/24/2019   \$BBI-053-CCO-045   PG&E Utility Feed Connection to TPS #1 and TPS#2   \$1,600,000   \$4.59 %   \$28,008,417   \$6/24/2019   BBI-053-CCO-043   PS-5 Site Relocation (Design Only)   \$348,000   \$1.00 %   \$27,660,417   \$6/24/2019   BBI-053-CCO-054   Change Design Sequence for OCS Foundations   \$37,500   \$0.11 %   \$27,622,917   \$7/10/2019   BBI-053-CCO-048   Increase Quantity for Utilities Potholing (Bid Item #9)   \$1,867,700   \$5.36 %   \$25,755,217   \$27,000   \$25,186,217   \$27,000   \$27,0	3/11/2019	BBI-053-CCO-036	Field Order for Signal Cable Relocation (FO-064)	\$86,538	0.25%	\$30,403,918
4/8/2019         BBI-053-CCO-041         Grade Crossing Warning System (CN59) – 5 mph Speed Check Speed Check         \$446,982         1.28%         \$29,860,325           5/30/2019         BBI-053-CCO-044         Additional Dayrime Potholing (Increase Quantity by 500 in Segment 4)         \$150,000         0.43 %         \$29,710,325           6/6/2019         BBI-053-CCO-048         Power Metering Devices         \$101,908         0.29 %         \$29,608,417           6/13/2019         BBI-053-CCO-045         Incentive Payment for 2018         \$1,025,000         0.00%²            6/13/2019         BBI-053-CCO-045         Incentive Payment for 2018         \$1,600,000         4.59 %         \$28,008,417           6/24/2019         BBI-053-CCO-048         PS SEIR Relocation (Design Only)         \$348,000         1.00 %         \$27,660,417           6/24/2019         BBI-053-CCO-054         Change Design Sequence for OCS Foundations         \$37,500         0.11 %         \$27,622,917           7/1/2019         BBI-053-CCO-040B         Increase Quantity for Utilities Potholing (Bid Item #9)         \$1,867,700         5.36 %         \$25,755,217           7/1/2019         BBI-053-CCO-033         Relocation of PS3 (Design) (CNPA funded by BGSP)         \$500,000         1.44 %³         \$25,255,217           8/16/2019         BBI-053-CCO-055	3/20/2019	BBI-053-CCO-035	Millbrae Avenue Existing Overhead Barrier	(\$40,000)	(0.11)%	\$30,443,918
Speed Check   S440,902   1.28% \$29,800,325	3/19/2019	BBI-053-CCO-046	Training in Design Software and Potholing	\$136,611	0.39%	\$30,307,307
in Segment 4) in Segment 3 in Segment 4 in Segment 5 in Segment 6 in S	4/8/2019	BBI-053-CCO-041		\$446,982	1.28%	\$29,860,325
BBI-053-CCO-045   Incentive Payment for 2018   \$1,025,000   0.00%²   - 6/13/2019   BBI-053-CCO-024B   PG&E Utility Feed Connection to TPS #1 and TPS#2   \$1,600,000   4.59 % \$28,008,417   (Material On Hand)   S348,000   1.00 % \$27,660,417   6/24/2019   BBI-053-CCO-043   PS-5 Site Relocation (Design Only)   \$348,000   1.00 % \$27,660,417   6/24/2019   BBI-053-CCO-054   Change Design Sequence for OCS Foundations   \$37,500   0.11%   \$27,622,917   7/1/2019   BBI-053-CCO-040B   Increase Quantity for Utilities Potholing (Bid Item #9)   \$1,867,700   5.36 % \$25,755,217   7/10/2019   BBI-053-CCO-033A   Relocation of PS3 (Design) (CNPA funded by BGSP)   \$500,000   1.44 % \$25,255,257,217   7/10/2019   BBI-053-CCO-047   CEMOF Siot Drains (Design Only)   \$69,000   0.20%   \$25,186,217   8/16/2019   BBI-053-CCO-055   Sheriff's Deputy in Segment 4B   \$4,644   0.01%   \$25,181,573   9/3/2019   BBI-053-CCO-037   Field Orders for Signal Cable Relocation (FO-053 & FO-059)   \$184,576   0.53%   \$24,996,997   7/2019   BBI-053-CCO-067   Mediator with Technical Expertise   \$0   0.00%   \$24,996,997   9/27/2019   BBI-053-CCO-061   Interconnect Renaming of Circuit Numbers   \$58,058   0.17%   \$24,938,939   9/27/2019   BBI-053-CCO-063A   Track Access Delays - Quarter 1 2018 (Partial)   \$343,496   0.99%   \$24,595,443   10/21/2019   BBI-053-CCO-064   TPS-2 VTA Pole Height Redesign (CNPA funded by   \$31,000   0.09%   \$24,595,443   11/15/2019   BBI-053-CCO-025B   Addition of OCS Shunt Wires in Segments 2 & 4 - Wire   \$144,370   0.41 %   \$24,232,310   \$24,176,680   \$21,17/2019   BBI-053-CCO-025B   Addition of OCS Shunt Wires in Segments 2 & 4 - Pole   \$884,500   2.54 %   \$22,946,309   12/17/2019   BBI-053-CCO-066A   Foundation Inefficiencies S2WA5   \$401,501   1.15%   \$23,830,809   \$24,509,409   \$24,209,209   \$24,209,209   \$24,209,209   \$24,209,209   \$24,209,209   \$24,209,209   \$24,209,209   \$24,209,209   \$24,209,209   \$24,209,209   \$24,209,209   \$24,209,209   \$24,209,209   \$24,209,209   \$24,209,209   \$24,209,209   \$24,209,209   \$24,209,209   \$24	5/30/2019	BBI-053-CCO-044		\$150,000	0.43 %	\$29,710,325
BBI-053-CCO-024B   PG&E Utility Feed Connection to TPS #1 and TPS#2   \$1,600,000   \$1,59 % \$28,008,417	6/6/2019	BBI-053-CCO-048	Power Metering Devices	\$101,908	0.29 %	\$29,608,417
Material On Hand    S1,000,000   4.99	6/13/2019	BBI-053-CCO-045	Incentive Payment for 2018	\$1,025,000	$0.00\%^{2}$	-
6/24/2019         BBI-053-CCO-054         Change Design Sequence for OCS Foundations         \$37,500         0.11%         \$27,622,917           7/1/2019         BBI-053-CCO-040B         Increase Quantity for Utilities Potholing (Bid Item #9)         \$1,867,700         5.36 %         \$25,755,217           7/10/2019         BBI-053-CCO-033A         Relocation of PS3 (Design) (CNPA funded by BGSP)         \$500,000         1.44 %³         \$25,255,217           8/15/2019         BBI-053-CCO-047         CEMOF Slot Drains (Design Only)         \$69,000         0.20%         \$25,186,217           8/16/2019         BBI-053-CCO-055         Sheriff's Deputy in Segment 4B         \$4,644         0.01%         \$25,181,573           9/3/2019         BBI-053-CCO-037         Field Orders for Signal Cable Relocation (FO-053 & FO-059)         \$184,576         0.53%         \$24,996,997           9/27/2019         BBI-053-CCO-057         Mediator with Technical Expertise         \$0         0.00%         \$24,996,997           9/27/2019         BBI-053-CCO-061         Interconnect Renaming of Circuit Numbers         \$58,058         0.17%         \$24,938,939           9/27/2019         BBI-053-CCO-063A         Track Access Delays - Quarter 1 2018 (Partial)         \$343,496         0.99%         \$24,595,443           11/15/2019         BBI-053-CCO-038         Field Ord	6/13/2019	BBI-053-CCO-024B	,	\$1,600,000	4.59 %	\$28,008,417
BBI-053-CCO-040B   Increase Quantity for Utilities Potholing (Bid Item #9)   \$1,867,700   5.36 % \$25,755,217	6/24/2019	BBI-053-CCO-043	PS-5 Site Relocation (Design Only)	\$348,000	1.00 %	\$27,660,417
7/10/2019         BBI-053-CCO-033A         Relocation of PS3 (Design) (CNPA funded by BGSP)         \$500,000         1.44 %³         \$25,255,217           8/15/2019         BBI-053-CCO-047         CEMOF Slot Drains (Design Only)         \$69,000         0.20%         \$25,186,217           8/16/2019         BBI-053-CCO-055         Sheriff's Deputy in Segment 4B         \$4,644         0.01%         \$25,181,573           9/3/2019         BBI-053-CCO-037         Field Orders for Signal Cable Relocation (FO-053 & FO-059)         \$184,576         0.53%         \$24,996,997           9/7/2019         BBI-053-CCO-067         Mediator with Technical Expertise         \$0         0.00%         \$24,996,997           9/27/2019         BBI-053-CCO-061         Interconnect Renaming of Circuit Numbers         \$58,058         0.17%         \$24,938,939           9/27/2019         BBI-053-CCO-063A         Track Access Delays - Quarter 1 2018 (Partial)         \$343,496         0.99%         \$24,595,443           10/21/2019         BBI-053-CCO-064         TPS-2 VTA Pole Height Redesign (CNPA funded by VTA)         \$31,000         0.09%³         \$24,564,443           11/26/2019         BBI-053-CCO-038         Field Order for Signal Cable Relocation (FO-079 & FO-085)         \$187,764         0.54 %         \$24,376,680           12/11/2019         BBI-053-CCO-065A         <	6/24/2019	BBI-053-CCO-054	Change Design Sequence for OCS Foundations	\$37,500	0.11%	\$27,622,917
8/15/2019         BBI-053-CCO-047         CEMOF Slot Drains (Design Only)         \$69,000         0.20%         \$25,186,217           8/16/2019         BBI-053-CCO-055         Sheriff's Deputy in Segment 4B         \$4,644         0.01%         \$25,181,573           9/3/2019         BBI-053-CCO-037         Field Orders for Signal Cable Relocation (FO-053 & FO-059)         \$184,576         0.53%         \$24,996,997           9/7/2019         BBI-053-CCO-057         Mediator with Technical Expertise         \$0         0.00%         \$24,996,997           9/27/2019         BBI-053-CCO-061         Interconnect Renaming of Circuit Numbers         \$58,058         0.17%         \$24,938,939           9/27/2019         BBI-053-CCO-063A         Track Access Delays - Quarter 1 2018 (Partial)         \$343,496         0.99%         \$24,595,443           10/21/2019         BBI-053-CCO-064         TPS-2 VTA Pole Height Redesign (CNPA funded by VTA)         \$31,000         0.09%³         \$24,564,443           11/15/2019         BBI-053-CCO-038         Field Order for Signal Cable Relocation (FO-079 & FO-079 & FO-079)         \$187,764         0.54 %         \$24,376,680           11/26/2019         BBI-053-CCO-065A         Foundation Inefficiencies S2WA5         \$401,501         1.15%         \$23,830,809           12/17/2019         BBI-053-CCO-065A         Founda	7/1/2019	BBI-053-CCO-040B	Increase Quantity for Utilities Potholing (Bid Item #9)	\$1,867,700	5.36 %	\$25,755,217
BBI-053-CCO-055   Sheriff's Deputy in Segment 4B   \$4,644   0.01%   \$25,181,573	7/10/2019	BBI-053-CCO-033A	Relocation of PS3 (Design) (CNPA funded by BGSP)	\$500,000	1.44 %³	\$25,255,217
9/3/2019 BBI-053-CCO-037 Field Orders for Signal Cable Relocation (FO-053 & FO-059) \$184,576 0.53% \$24,996,997 9/7/2019 BBI-053-CCO-057 Mediator with Technical Expertise \$0 0.00% \$24,996,997 9/27/2019 BBI-053-CCO-061 Interconnect Renaming of Circuit Numbers \$58,058 0.17% \$24,938,939 9/27/2019 BBI-053-CCO-063A Track Access Delays - Quarter 1 2018 (Partial) \$343,496 0.99% \$24,595,443 10/21/2019 BBI-053-CCO-064 TPS-2 VTA Pole Height Redesign (CNPA funded by VTA) \$31,000 0.09% \$24,564,443 11/15/2019 BBI-053-CCO-038 Field Order for Signal Cable Relocation (FO-079 & FO-085) Addition of OCS Shunt Wires in Segments 2 & 4 - Wire Assembly Materials Only \$144,370 0.41 % \$24,232,310 12/11/2019 BBI-053-CCO-025C Addition of OCS Shunt Wires in Segments 2 & 4 - Pole Assembly Materials Only SBI-053-CCO-025C Addition of OCS Shunt Wires in Segments 2 & 4 - Pole Assembly Materials Only Increase Quantity for Contaminated Soils (Bid Unit Price Item #1) \$890,600 2.56 % \$21,105,709	8/15/2019	BBI-053-CCO-047	CEMOF Slot Drains (Design Only)	\$69,000	0.20%	\$25,186,217
9/7/2019 BBI-053-CCO-057 Mediator with Technical Expertise \$0 0.00% \$24,996,997 9/27/2019 BBI-053-CCO-061 Interconnect Renaming of Circuit Numbers \$58,058 0.17% \$24,938,939 9/27/2019 BBI-053-CCO-063A Track Access Delays - Quarter 1 2018 (Partial) \$343,496 0.99% \$24,595,443 10/21/2019 BBI-053-CCO-064 TPS-2 VTA Pole Height Redesign (CNPA funded by VTA) \$31,000 0.09% \$24,564,443 11/15/2019 BBI-053-CCO-038 Field Order for Signal Cable Relocation (FO-079 & FO-085) \$187,764 0.54 % \$24,376,680 11/26/2019 BBI-053-CCO-025B Addition of OCS Shunt Wires in Segments 2 & 4 - Wire Assembly Materials Only 12/11/2019 BBI-053-CCO-065A Foundation Inefficiencies S2WA5 \$401,501 1.15% \$23,830,809 12/17/2019 BBI-053-CCO-025C Addition of OCS Shunt Wires in Segments 2 & 4 - Pole Assembly Materials Only Increase Quantity for Contaminated Soils (Bid Unit Price Increase Quantity for Contaminated Soils (Bid Unit Price Insulated Rail Joints De-stressing \$890,600 2.56 % \$21,105,709	8/16/2019	BBI-053-CCO-055	Sheriff's Deputy in Segment 4B	\$4,644	0.01%	\$25,181,573
9/27/2019 BBI-053-CCO-061 Interconnect Renaming of Circuit Numbers \$58,058 0.17% \$24,938,939 9/27/2019 BBI-053-CCO-063A Track Access Delays - Quarter 1 2018 (Partial) \$343,496 0.99% \$24,595,443 10/21/2019 BBI-053-CCO-064 TPS-2 VTA Pole Height Redesign (CNPA funded by VTA) \$31,000 0.09% \$24,564,443 11/15/2019 BBI-053-CCO-038 Field Order for Signal Cable Relocation (FO-079 & FO-085) Addition of OCS Shunt Wires in Segments 2 & 4 - Wire Assembly Materials Only 12/11/2019 BBI-053-CCO-065A Foundation Inefficiencies S2WA5 \$401,501 1.15% \$23,830,809 12/17/2019 BBI-053-CCO-025C Addition of OCS Shunt Wires in Segments 2 & 4 - Pole Assembly Materials Only Assembly Materials Only Increase Quantity for Contaminated Soils (Bid Unit Price I	9/3/2019	BBI-053-CCO-037	,	\$184,576	0.53%	\$24,996,997
9/27/2019 BBI-053-CCO-063A Track Access Delays - Quarter 1 2018 (Partial) \$343,496 0.99% \$24,595,443 10/21/2019 BBI-053-CCO-064 TPS-2 VTA Pole Height Redesign (CNPA funded by VTA) \$31,000 0.09% \$24,564,443 11/15/2019 BBI-053-CCO-038 Field Order for Signal Cable Relocation (FO-079 & FO-085) \$187,764 0.54 % \$24,376,680 11/26/2019 BBI-053-CCO-025B Addition of OCS Shunt Wires in Segments 2 & 4 - Wire Assembly Materials Only \$12/11/2019 BBI-053-CCO-065A Foundation Inefficiencies S2WA5 \$401,501 1.15% \$23,830,809 12/17/2019 BBI-053-CCO-025C Addition of OCS Shunt Wires in Segments 2 & 4 - Pole Assembly Materials Only \$884,500 2.54 % \$22,946,309 1/7/2020 BBI-053-CCO-066A Increase Quantity for Contaminated Soils (Bid Unit Price Item #1) \$950,000 2.73 % \$21,996,309	9/7/2019	BBI-053-CCO-057	Mediator with Technical Expertise	\$0	0.00%	\$24,996,997
10/21/2019         BBI-053-CCO-064         TPS-2 VTA Pole Height Redesign (CNPA funded by VTA)         \$31,000         0.09%³         \$24,564,443           11/15/2019         BBI-053-CCO-038         Field Order for Signal Cable Relocation (FO-079 & FO-085)         \$187,764         0.54 %         \$24,376,680           11/26/2019         BBI-053-CCO-025B         Addition of OCS Shunt Wires in Segments 2 & 4 - Wire Assembly Materials Only         \$144,370         0.41 %         \$24,232,310           12/11/2019         BBI-053-CCO-065A         Foundation Inefficiencies S2WA5         \$401,501         1.15%         \$23,830,809           12/17/2019         BBI-053-CCO-025C         Addition of OCS Shunt Wires in Segments 2 & 4 - Pole Assembly Materials Only         \$884,500         2.54 %         \$22,946,309           1/7/2020         BBI-053-CCO-066A         Increase Quantity for Contaminated Soils (Bid Unit Price Item #1)         \$950,000         2.73 %         \$21,996,309           2/5/2020         BBI-053-CCO-023B         Insulated Rail Joints De-stressing         \$890,600         2.56 %         \$21,105,709	9/27/2019	BBI-053-CCO-061	Interconnect Renaming of Circuit Numbers	\$58,058	0.17%	\$24,938,939
10/21/2019         BBI-053-CCO-064         VTA)         \$51,000         \$24,364,445           11/15/2019         BBI-053-CCO-038         Field Order for Signal Cable Relocation (FO-079 & FO-085)         \$187,764         0.54 %         \$24,376,680           11/26/2019         BBI-053-CCO-025B         Addition of OCS Shunt Wires in Segments 2 & 4 - Wire Assembly Materials Only         \$144,370         0.41 %         \$24,232,310           12/11/2019         BBI-053-CCO-065A         Foundation Inefficiencies S2WA5         \$401,501         1.15%         \$23,830,809           12/17/2019         BBI-053-CCO-025C         Addition of OCS Shunt Wires in Segments 2 & 4 - Pole Assembly Materials Only         \$884,500         2.54 %         \$22,946,309           1/7/2020         BBI-053-CCO-066A         Increase Quantity for Contaminated Soils (Bid Unit Price Item #1)         \$950,000         2.73 %         \$21,996,309           2/5/2020         BBI-053-CCO-023B         Insulated Rail Joints De-stressing         \$890,600         2.56 %         \$21,105,709	9/27/2019	BBI-053-CCO-063A	Track Access Delays - Quarter 1 2018 (Partial)	\$343,496	0.99%	\$24,595,443
11/15/2019         BBI-053-CCO-038         Field Order for Signal Cable Relocation (FO-079 & FO-085)         \$187,764         0.54 %         \$24,376,680           11/26/2019         BBI-053-CCO-025B         Addition of OCS Shunt Wires in Segments 2 & 4 - Wire Assembly Materials Only         \$144,370         0.41 %         \$24,232,310           12/11/2019         BBI-053-CCO-065A         Foundation Inefficiencies S2WA5         \$401,501         1.15%         \$23,830,809           12/17/2019         BBI-053-CCO-025C         Addition of OCS Shunt Wires in Segments 2 & 4 - Pole Assembly Materials Only         \$884,500         2.54 %         \$22,946,309           1/7/2020         BBI-053-CCO-066A         Increase Quantity for Contaminated Soils (Bid Unit Price Item #1)         \$950,000         2.73 %         \$21,996,309           2/5/2020         BBI-053-CCO-023B         Insulated Rail Joints De-stressing         \$890,600         2.56 %         \$21,105,709	10/21/2019	BBI-053-CCO-064		\$31,000	0.09%³	\$24,564,443
Assembly Materials Only  12/11/2019 BBI-053-CCO-065A Foundation Inefficiencies S2WA5 \$401,501 1.15% \$23,830,809  12/17/2019 BBI-053-CCO-025C Addition of OCS Shunt Wires in Segments 2 & 4 - Pole Assembly Materials Only  1/7/2020 BBI-053-CCO-066A Increase Quantity for Contaminated Soils (Bid Unit Price Item #1)  2/5/2020 BBI-053-CCO-023B Insulated Rail Joints De-stressing \$890,600 2.56 % \$21,105,709	11/15/2019	BBI-053-CCO-038	Field Order for Signal Cable Relocation (FO-079 & FO-	\$187,764	0.54 %	\$24,376,680
12/17/2019         BBI-053-CCO-025C         Addition of OCS Shunt Wires in Segments 2 & 4 - Pole Assembly Materials Only         \$884,500         2.54 %         \$22,946,309           1/7/2020         BBI-053-CCO-066A         Increase Quantity for Contaminated Soils (Bid Unit Price Item #1)         \$950,000         2.73 %         \$21,996,309           2/5/2020         BBI-053-CCO-023B         Insulated Rail Joints De-stressing         \$890,600         2.56 %         \$21,105,709	11/26/2019	BBI-053-CCO-025B		\$144,370	0.41 %	\$24,232,310
Assembly Materials Only  1/7/2020 BBI-053-CCO-066A Increase Quantity for Contaminated Soils (Bid Unit Price Item #1)  2/5/2020 BBI-053-CCO-023B Insulated Rail Joints De-stressing \$890,600 2.56 % \$21,105,709	12/11/2019	BBI-053-CCO-065A	Foundation Inefficiencies S2WA5	\$401,501	1.15%	\$23,830,809
Item #1)   \$950,000   2.73 % \$21,996,309   2.75 % \$21,105,700   2.75 %	12/17/2019	BBI-053-CCO-025C		\$884,500	2.54 %	\$22,946,309
	1/7/2020	BBI-053-CCO-066A	Increase Quantity for Contaminated Soils (Bid Unit Price	\$950,000	2.73 %	\$21,996,309
Total \$31,177,005 39.40 % \$21,105,709	2/5/2020	BBI-053-CCO-023B	Insulated Rail Joints De-stressing	\$890,600	2.56 %	\$21,105,709
			Total	\$31,177,005	39.40 %	\$21,105,709

#### Notes:

### **EMU Contract**

Change Orde	er Authority (5% of Stac	ller Contract)		5% x \$550,899,459	= \$27,544,973
Date	Change Number	Description	CCO Amount	Change Order Authority Usage <sup>1</sup>	Remaining Authority
09/22/2017	STA-056-CCO 001	Contract General Specification and Special Provision Clean-up	\$0	0.00%	-

<sup>&</sup>lt;sup>1.</sup> When the threshold of 75% is reached, staff may return to the Board to request additional authority.

<sup>&</sup>lt;sup>2.</sup> Change approved by the Board of Directors – not counted against the Executive Director's Change Order Authority.

<sup>&</sup>lt;sup>3.</sup> Third party improvements/CNPA projects that are funded with non-PCEP funds.

#### Change Order Authority (5% of Stadler Contract) $5\% \times \$550.899.459 = \$27.544.973$ **Change Order** Remaining Date **Change Number** Description **CCO Amount** Authority Usage<sup>1</sup> Authority 10/27/2017 STA-056-CCO 002 Prototype Seats and Special Colors \$55,000 0.20% \$27,489,973 11/02/2017 STA-056-CCO 003 Car Level Water Tightness Test \$0 0.00% 12/05/2017 STA-056-CCO-004 Onboard Wheelchair Lift 800 Pound Capacity Provisions \$848,000 3.08% \$26,641,973 11/03/2017 Design Progression (multiple) 0.00% STA-056-CCO 005 12/12/2017 STA-056-CCO 006 Prototype Seats and Special Colors (\$27,500)(0.10%)\$26,669,473 01/17/2018 STA-056-CCO 007 Multi-Color Destination Signs 0.47% \$130,760 \$26,538,713 02/09/2018 STA-056-CCO-008 Adjustment to Delivery and LDs due to delayed FNTP \$490,000 $0.00\%^{2}$ 02/12/2018 STA-056-CCO-009 Ship Cab Mock-up to Caltrain \$53,400 0.19% \$26,485,313 04/17/2018 STA-056-CCO-010 Onboard Wheelchair Lift Locations (\$1,885,050)(6.84%)\$28,370,363 04/17/2018 STA-056-CCO-011 Multiple Change Group 3 and Scale Models \$0 0.00% 10/29/2018 STA-056-CCO-012 Multiple Change Group 4 \$0 0.00% 10/29/2018 STA-056-CCO-013 Wheelchair Lift Installation Redesign \$228,400 0.83% \$28,141,963 12/14/2018 STA-056-CCO-014 PTC System Change 0.00% 12/22/2018 STA-056-CCO-015 **EMU Option Cars** \$172,800,047 $0.00\%^{2,3}$ 6/26/2019 STA-056-CCO-016 Testing at TTCI (Pueblo Facility) - First Trainset \$3,106,428 11.28 % \$25.035.535 8/27/2019 STA-056-CCO-017 Virtual Reality Experience \$400,000 1.45 % \$24,635,535 0.00% 8/21/2019 STA-056-CCO-018 **EMI Conducted Emissions Limits** \$0 \$24,635,535 8/8/2019 STA-056-CCO-019 Option Car Payment Milestones \$0 0.00% \$24,635,535 8/21/2019 STA-056-CCO-020 Multiple No Cost No Schedule Impact Changes Group 5 \$0 0.00% \$24,635,535 10/28/2019 STA-056-CCO-021 Plugging of High-Level Doorways \$736,013 2.67% \$23,899,523 Add Flip-Up Seats into Bike Cars (CNPA: \$1.96M 11/13/2019 STA-056-CCO-022 \$1,961,350 $7.12\%^{3}$ \$21,938,173 funded by Non-PCEP) Total \$178,896,847 20.36 % \$21,938,173

#### Notes:

### SCADA Contract

### Change Order Authority (15% of ARINC Contract)

15% x \$3,446,917 = \$517,038

Date	Change Number	Description		CCO Amount	Change Order Authority Usage <sup>1</sup>	Remaining Authority
	None to date					
			Total	\$0	0.00%	\$517,038

#### Notes:

<sup>1.</sup> When the threshold of 75% is reached, staff may return to the Board to request additional authority.

<sup>&</sup>lt;sup>2</sup> Change approved by the Board of Directors – not counted against the Executive Director's Change Order Authority.

<sup>3.</sup> Third party improvements/CNPA projects that are funded with non-PCEP funds.

<sup>&</sup>lt;sup>1.</sup> When the threshold of 75% is reached, staff may return to the Board to request additional authority.

<sup>2.</sup> Change approved by the Board of Directors - not counted against the Executive Director's Change Order Authority.

### **Monthly Progress Report**

# **Tunnel Modifications Contract**

Change Order Authority (10% of ProVen Contract¹)			10% x \$55,077,777	<b>7</b> = \$5,507,778	
Date	Change Number	Description	CCO Amount	Change Order Authority Usage <sup>2</sup>	Remaining Authority
3/27/2019	PROV-070-CCO-003	Track Access Delay	\$25,350	0.46 %	\$5,482,428
3/27/2019	PROV-070-CCO-004	Additional OCS Potholing Due to Conflict with Existing Utilities	\$70,935	1.29 %	\$5,411,493
3/27/2019	PROV-070-CCO-005	Install Tie Backs and Piles in Boulders at Tunnel 4	\$29,478	0.54 %	\$5,382,015
3/28/2019	PROV-070-CCO-001	Partnering Meetings (50% PCEP)	\$14,443	0.26 %4	\$5,367,572
4/25/2019	PROV-070-CCO-002	Furnish Galvanized E-clips	\$37,239	0.68 %	\$5,330,333
4/30/2019	PROV-070-CCO-006	Additional Rock Bolts and Testing	\$22,549	0.41 %	\$5,307,784
5/23/2019	PROV-070-CCO-013	Late Removal of Leaky Feeder Tunnel 4 (T-4)	\$21,225	0.39 %	\$5,286,559
5/28/2019	PROV-070-CCO-014	OCS Piles Utility Conflict at Tunnel-1 South (T-1S)	\$16,275	0.30 %	\$5,270,284
5/29/2019	PROV-070-CCO-012	OCS Piles Utility Conflict at T-4S	\$6,871	0.12 %	\$5,263,413
5/31/2019	PROV-070-CCO- 016A	Portal Structure Detailing Changes	\$84,331	1.53 %	\$5,179,082
6/18/2019	PROV-070-CCO-009	Creosote Ties Covering (CNPA - Drainage \$3,116.00)	\$3,116	0.06 %4	\$5,175,966
6/28/2019	PROV-070-CCO-008	Micropiles at South Tunnel-2 South (T-2S)	\$41,322	0.75 %	\$5,134,644
6/28/2019	PROV-070-CCO-010	Salvage Transition Panels (CNPA - Drainage \$6,144.00)	\$6,144	0.11 %4	\$5,128,500
6/28/2019	PROV-070-CCO-011	Demo PVC and Plug Tunnel-1 South (T-1S) (CNPA - Drainage \$4,035.00)	\$4,035	0.07 %4	\$5,124,465
6/28/2019	PROV-070-CCO-020	Unidentified SD Conflict with Junction Inlet (CNPA - Drainage \$1,976.00)	\$1,976	0.04 %4	\$5,122,489
9/26/2019	PROV-070-CCO-007	Canopy Tube Drilling	\$89,787	1.63%	\$5,032,702
9/26/2019	PROV-070-CCO-023	Over-excavate Trapezoidal Ditch at T-1N (CNPA - Drainage \$46,914.00)	\$46,914	0.85%4	\$4,985,788
10/4/2019	PROV-070-CCO-029	Additional DryFix Pins	\$105,000	1.91%	\$4,880,788
10/4/2019	PROV-070-CCO-021	Out of Sequence Piles	\$185,857	3.37 %	\$4,694,931
10/30/2019	PROV-070-CCO-017	Hard Piping in T-4 (CNPA - Drainage \$2,200.00)	\$2,200	0.04 %4	\$4,692,731
1/25/2020	PROV-070-CCO-027	Grout Quantity Underrun	(\$1,216,000)	(22.08)%	\$5,908,731
1/29/2020	PROV-070-CCO-026	HMAC Quantity Overrun (CNPA - Drainage \$160,000.00)	\$160,000	2.9 %	\$5,748,731
		Total	(\$240,953)	(4.37)%	\$5,748,731

### Notes:

<sup>1.</sup> Tunnel modifications contract (\$55,077,777) includes: Notching (\$25,281,170), Drainage (\$13,196,607) and OCS Installation (\$16,600,000).

<sup>&</sup>lt;sup>2.</sup> When the threshold of 75% is reached, staff may return to the Board to request additional authority.

<sup>3.</sup> Change approved by the Board of Directors – not counted against the Executive Director's Change Order Authority.

<sup>&</sup>lt;sup>4.</sup> Third Party Improvements/CNPA Projects that are funded with non-PCEP funds.

### **CEMOF Modifications Contract**

### Change Order Authority (10% of ProVen Contract)

10% x \$6,550,777 = \$655,078

•	• (	•		. , ,	. ,
Date	Change Number	Description	CCO Amount	Change Order Authority Usage <sup>1</sup>	Remaining Authority
1/16/2020	PROV-071-CCO-001	Change Casing Size of Siphon Line to Schedule 80 PVC Pipe	\$3,849	0.59 %	\$651,229
1/13/2020	PROV-071-CCO-002	Leakage test for IW line	\$1,339	0.20 %	\$649,890
1/15/2020	PROV-071-CCO-003	Roughen surface of existing concrete	\$3,159	0.48 %	\$646,731
1/9/2020	PROV-071-CCO-004	Change Catch Basin Size from 24"X24" to 36" Round	\$14,415	2.20 %	\$632,316
1/15/2020	PROV-071-CCO-005	Hand Dig around Communication Lines	\$906	0.14 %	\$631,410
1/17/2020	PROV-071-CCO-008	Change Storm Drain Line A Material from 12-inch RCP Pipe to 12-inch PVC Pipe	\$3,583	0.55 %	\$627,827
1/16/2020	PROV-071-CCO-009	Demolition of Existing Exterior Light	\$1,558	0.24 %	\$626,269
2/13/2020	PROV-071-CCO-010	Deletion of Plastic Bollards Around New Inspection Pit	(\$3,324)	(0.51)%	\$629,593
2/13/2020	PROV-071-CCO-011	Fixing Broken Conduit in Concrete Slab North of Maintenance Building	\$4,286	0.65 %	\$625,307
2/13/2020	PROV-071-CCO-012	Epoxy Dowels at New Stairwells	\$3,526	0.54 %	\$621,781
2/13/2020	PROV-071-CCO-013	Deletion of the Removal and Replacement of Pump Disconnect Switches	(\$7,007)	(1.07)%	\$628,788
2/13/2020	PROV-071-CCO-014	Recycled Base Rock for Backfill at Pressurized Water Line at Parts Storage Warehouse	\$1,411	0.22 %	\$627,377
2/20/2020	PROV-071-CCO-015	Cut and Cap Oil Line	\$1,002	0.15 %	\$626,375
2/25/2020	PROV-071-CCO-016	Installation of Homerun Conduit	\$27,404	4.18 %	\$598,971
2/25/2020	PROV-071-CCO-017	Potholing for Boosted Water Line	\$18,476	2.82 %	\$580,495
2/28/2020	PROV-071-CCO-018	Cap Compressed Air Line	\$9,519	1.45 %	\$570,976
2/28/2020	PROV-071-CCO-019	Acoustic Ceiling Removal at Component Test Room	\$4,253	0.65 %	\$566,723
		Total	\$88,355	13.49 %	\$566,723

### Notes:

### **AMTRAK AEM-7 Contract**

### **Change Order Authority (Lump Sum)**

Up to \$150,000


Date	Change Number	Description	CCO Amount	Change Order Authority Usage <sup>1</sup>	Remaining Authority
10/25/2019	AMTK-066-CCO-001	Change to Amtrak Contract for Test Locomotives	(72,179)	(48.12%)	222,179
		Total	(72,179)	(48.12%)	\$222,179

#### Notes:

<sup>&</sup>lt;sup>1.</sup> When the threshold of 75% is reached, staff may return to the Board to request additional authority.

<sup>&</sup>lt;sup>2.</sup> Change approved by the Board of Directors – not counted against the Executive Director's Change Order Authority.

<sup>&</sup>lt;sup>1.</sup> When the threshold of 75% is reached, staff may return to the Board to request additional authority.



Peninsula Corridor Electrification Project
Monthly Progress Report

Appendix F – Risk Table



# Listing of PCEP Risks and Effects in Order of Severity

ID	RISK DESCRIPTION	EFFECT(S)
314	The contractor may not complete and install signal design including Two-speed check (2SC) modifications within budget and schedule.	Delay and additional cost for rework.
303	Extent of differing site conditions and associated redesign efforts results in delays to the completion of the electrification contract and increases program costs.	Extends construction of design-build contract with associated increase in project costs  • DSC design cost • Inefficiencies • Construction costs related to DSCs (i.e., larger foundations) • Additional potholing
257	Potential that modifications to the PTC database and signal software are not completed in time for cutover and testing.	Failure to follow the Configuration Management process will result in delays to completing PCEP signal cutovers. This could delay milestone completion as well as project substantial completion.
267	Additional property acquisition is necessitated by change in design.	New project costs and delays to schedule.
273	Contractor generates hazardous materials, that necessitates proper removal and disposal in excess of contract allowances and expectations.	Delay to construction while removing and disposing of hazardous materials resulting in schedule delay, increased construction costs, and schedule delay costs.
308	Rejection of DVR for ATF and static wires results in cost and schedule impacts to PCEP.	Delay and delay claims
313	Sub-optimal contractor sequencing, when progressing design and clearing foundation locations may result in construction inefficiencies	Contractor claims for increase in construction and design costs, and reduced production rates extending construction duration
298	Changes to PTC implementation schedule could delay completion of the electrification work. Cost and schedule of BBII contract could increase as a result of change in PTC system	<ol> <li>Changes in datafiles could affect what Balfour provides; could delay timing for testing; could change books that FRA had to review.</li> <li>Full integrated testing between EMU and wayside cannot be conducted without PTC in place.</li> <li>Delays to completion of signal system could result in conflicts with PTC testing and PCEP construction and integrated testing.</li> <li>Potential for track access impacts due to PTC testing.</li> </ol>

ID	RISK DESCRIPTION	EFFECT(S)
242	Track access does not comply with contract-stipulated work windows.	Contractor claims for delays, schedule delays and associated costs to owner's representative staff.
209	TASI may not have sufficient number of signal maintainers for testing.	<ul> <li>Delays to construction/testing.</li> <li>Delays to completion of infrastructure may delay acceptance of vehicles</li> </ul>
223	Major program elements may not be successfully integrated with existing operations and infrastructure in advance of revenue service.	Proposed changes resulting from electrification may not be fully and properly integrated into existing system.  Rework resulting in cost increases and schedule delays
240	Property not acquired in time for contractor to do work.  Property Acquisition not complete per contractor availability date <>Fee <>Easement <>Contract stipulates that if parcels are not available by contract date, there is only a delay if parcels are not available by the time contractor completes the Segment	Potential delays in construction schedule
263	Collaboration across multiple disciplines to develop a customized rail activation program may fail to comprehensively address the full scope of issues required to operate and maintain an electrified railroad and decommission the current diesel fleet.	Delay in testing of EMUs. Delay in Revenue Service Date. Additional costs for Stadler and BBII due to overall schedule delays.
010	Potential for Stadler's sub-suppliers to fall behind schedule or delays in parts supply chain result in late completion of vehicles.	<ul> <li>Delay in obtaining parts / components.</li> <li>Cost increases. (See Owner for allocation of costs)</li> <li>Schedule increase - 3 months (See Owner for allocation of damages associated with this Risk)</li> </ul>
244	Delays to completion of Segment 4 and then the entire alignment would create storage issues and impede the ability to exercise (power up and move) EMUs and delay testing of the delivered EMUs.	Delay claims from the EMU contractor (Stadler) and expiration of the EMU 2 year warranty before putting significant mileage on the EMUs.
312	Project executed the OCS Option; increase in procurement durations for necessary OCS Parts (Conductor Rail) has led to an associated increase in costs and schedule duration for the overall project	Additional cost to project, primarily from additional bus bridges.

ID	RISK DESCRIPTION	EFFECT(S)
067	Relocation of overhead utilities must precede installation of catenary wire and connections to TPSs. Relocation work will be performed by others and may not be completed to meet BBII's construction schedule.	Delay in progress of catenary installation resulting in claims and schedule delay
115	Other capital improvement program projects compete with PCEP for track access allocation and requires design coordination (design, coordination, integration).	Schedule delay as resources are allocated elsewhere, won't get track time, sequencing requirements may delay PCEP construction, track access requirements must be coordinated.
136	UP reviews of BBI design may extend project duration.	Delays to completion of design and claims for delay.
261	EMU electromechanical emissions and track circuit susceptibility are incompatible.	Changes on the EMU and/or signal system require additional design and installation time and expense.
277	Inadequate D-B labor to support multiple work segments	Additional cost and time
281	BBI's ability to complete base scope for signal/pole adjustments may be required to remedy sight distance impediments arising from modifications to original design.	Add repeater signals, design duct bank would result in increased design and construction costs.
285	Potential for inflation, (except with respect to Maintenance Option) to increase contractor costs.	Higher cost
286	Potential for wage escalation, (except for Maintenance Option) to increase contractor costs.	Higher cost
287	Design changes may necessitate additional implementation of environmental mitigations not previously budgeted.	Increased cost for environmental measures and delays to construct and overall delay in construction schedule
296	BBII needs to complete interconnection and traction power substations be sufficiently complete to accept interim power	Delay in testing and increased costs
309	Potential that vehicles will not receive timely notification from FRA of compliance with acceptable alternate crash management standards	Delays to completion of construction and additional cost to changes in design.
319	Failure of BBI to order cages in advance results in delays to foundation installation	Delays in installation of catenary system and additional cost for track protection and oversight.

ID	RISK DESCRIPTION	EFFECT(S)
		Prolonged delay to resolve issues (up to 12 months)
013	Vehicle manufacturer could default.	Increase in legal expenses
		Potential price increase to resolve contract issue
012	Potential for electromagnetic interference (EMI) to private facilities with sensitive electronic equipment caused by vehicles.	<ul> <li>Increased cost due to mitigation</li> <li>Potential delay due to public protests or environmental challenge.</li> </ul>
056	Lack of operations personnel for testing.	<ul><li>Testing delayed.</li><li>Change order for extended vehicle acceptance.</li></ul>
088	Construction safety program fails to sufficiently maintain safe performance.	Work stoppages due to safety incidents resulting in schedule delay and additional labor costs.
161	Unanticipated costs to provide alternate service (bus bridges, etc.) during rail service disruptions.	Cost increase.
183	Installation and design of new duct bank takes longer because of UP coordination	Schedule - Delay. May need to use condemnation authority to acquire easement.
		Cost - Additional cost for PG&E to make connections increasing project costs
247	Timely resolution of 3rd party design review comments to achieve timely approvals	Delay to completion of design and associated additional labor costs.
270	OCS poles or structures as designed by Contractor fall outside of JPB row	Additional ROW Take, additional cost and time
294	UP does not accept catenary pole offsets from centerline of track necessitating further negotiation or relocation of poles	Delay to construction and additional costs for redesign and ROW acquisition.
302	May not have a 110-mph electrified section of track that will be ready for testing for final acceptance of vehicle.	Contract with Stadler implies readiness of Electrification Project and track upgrades for EMU testing Delays in testing may increase Caltrain costs.
304	Solution to FRA concerns over bike storage impeding path to emergency exit windows path results in increased costs and potential rework.	Protracted negotiations with FRA to achieve original design
318	Change of vehicle suppliers results in additional first article inspections at cost to JPB	PCEP incurs additional cost to validate supplier and product, including repeat FAIs as needed

ID	RISK DESCRIPTION	EFFECT(S)
082	Unexpected restrictions could affect construction progress: <> night work <> noise <> local roads <> local ordinances	Reduced production rates.     Delay
241	Segment 4 substantially complete (Segment 4, TPS-2, Interconnect) may not be installed prior to scheduled exercising of EMUs	Inability to exercise EMUs
253	Risk that existing conditions of Caltransowned bridges will not support bridge barriers. The existing bridge conditions and structural systems are unknown and may not support mounting new work  Design will need to prove new barriers will not impact existing capacity of the bridges prior to Caltrans's approval for construction. Without approval of design and issuance of permit, there is risk to the schedule for the work and also budget if during design existing bridge will require some upgrades due to the introduction of new attachments.	Delays to issuance of permit for construction while negotiating and executing an operation and maintenance agreement for equipment installed on bridges; existing bridge deficiencies could result in additional costs to PCEP.
011	Risks in achieving acceptable vehicle operations performance: <> software problems <> electrical system problems <> mechanical problems <> systems integration problems  Increased issues lately with vehicles regarding system integration and compatibility.	Cost increase.  Delays vehicle acceptance  Potential spill-over to other program elements
014	Contractor's proposal on stakeholder requested changes to the vehicles (e.g., High Level Doors in lieu of windows as emergency exits) may significantly exceed JPB authorized amount.	Schedule delay.  Cost increase.
031	New cars possibly not reliable enough to be put into service as scheduled	Operating plan negatively impacted
078	Need for unanticipated, additional ROW for new signal enclosures.	Delay while procuring ROW and additional ROW costs.
171	Electrification facilities could be damaged during testing.	Delay in commencing electrified operations.

ID	RISK DESCRIPTION	EFFECT(S)
190	Track roughness and cant could present problems for European vehicles which are accustomed to a higher class of track bed	Vehicle cost increase.
	maintenance.	Vehicle delivery delay.
	Becomes problematic with concept of specifying "off-the-shelf" design.	
251	Subcontractor and supplier performance to meet aggressive schedule <>Potential issue meeting Buy America requirements	Delay to production schedule resulting in increased soft costs and overall project schedule delay.
271	Need for additional construction easements beyond that which has been provided for Contractor proposed access and staging	Additional cost and time
272	Final design based upon actual Geotech conditions	Could require changes
289	Coordination and delivery of permanent power for power drops for everything except traction power substations along alignment	Can't test resulting in delays to schedule and associated additional project costs.
291	Order/manufacture of long lead items prior to 100% IFC design document that proves to be incorrect	Design change and/or delays
292	Potential that UPS will not fit in the spaces allotted to communications work within the buildings.	Requisite backup capacity units under design criteria could result in the need for larger unit than originally planned resulting in design and fabrication changes and associated schedule delays and costs.
311	Although project recordable injuries remain below the industry average, there have been numerous small impact incidents occurring that could potentially lead to a more serious event occurring.	The occurrence of a high impact safety event could result in project rework, construction delays, and increased project costs.
317	JPB may not make timely acquisition of resources to staff rail activation plan with key personnel.	Delay in operating electrified railroad - delay of RSD.
320	Balfour may not complete O&M Manuals and testing and commissioning plan and schedule in time for start-up of Segment 4.	Delay to energization of Segment 4 and therefore testing of EMUs
019	Potential for vehicle delivery to be hampered by international conflict; market disruption; labor strikes at production facility.	Delay in production of vehicle with associated cost implications.


ID	RISK DESCRIPTION	EFFECT(S)
021	EMU production delay. Possible that there are quality issues, failed factory tests, poor integration / control of suppliers.	Schedule Increase - up to 6 months (6 months float already built into 36 month schedule)
027	Vehicle power consumption may not meet requirements.  <>System impact study and load flow show no issues	Issue with PG&E. Can't run full acceleration.
042	Full complement of EMUs not available upon initiation of electrified revenue service	Late delivery impacts revenue service date.
055	Failure to pass Qualification Testing.	Cost Increase - minimal Schedule delay
061	Latent defects in EMU vehicles.	Unbudgeted costs incurred from legal actions.
101	PG&E may not be able to deliver permanent power for the project within the existing budget and in accordance with the project schedule	Repairs take trains out-of-service.  Additional project costs; potential delay to revenue service date
150	Number of OCS pole installation is significant. Any breakdown in sequencing of operations or coordination of multiple crews will have a substantial effect on the project.	Delay.
245	Failure of BBI to submit quality design and technical submittals in accordance with contract requirements  • \$3-\$5M/month burn rate for Owner's team during peak	Delays to project schedule and additional costs for preparation and review of submittals.
252	Failure of BBI to order/manufacture long lead items prior to 100% IFC design document approval by JPB	Delays to project schedule and additional cost for contractor and JPB staff time.
306	Possible legal challenge and injunction to any changes in PCEP requiring subsequent CEQA or NEPA environmental clearance documentation/actions.	Worst case: a judge issues an injunction, which would prohibit any work ONLY on the project scope of the environmental document. Impact to the project from cost and schedule impact depends on if work is on the critical or becomes on the critical path.
008	Requests for change orders after vehicles are in production	Delays to manufacturing of vehicles and additional design and manufacturing costs.

ID	RISK DESCRIPTION	EFFECT(S)
016	Inter-operability issues with diesel equipment.	Cost increase.
023	Manufacturer cannot control vehicle weight to meet specifications.	Increased operating cost.
025	Potential that vehicles cannot meet requirements for "Mean Time to Repair" (MTTR).	Increased maintenance cost.
032	Failure to come up to speed on stakeholder safety requirements: <> FTA <> FRA <> CPUC	Takes longer than expected to gain FRA/FTA concurrence on waiver and/or level boarding requirements.
051	Damage during delivery of first six EMUs.	Schedule delay
053	Failure to meet Buy America requirements.  (Contractor definition of component v. sub-component may not be accepted by Caltrain / FTA.)	Potential need for negotiations that might lead to delay of project award.  (BA is not negotiable)
054	Infrastructure not ready for vehicles (OCS, TPS, Commissioning site / facility).	Increases cost if done off property
069	Potential need for additional construction easements. Especially for access and laydown areas.  Contractor could claim project is not constructible and needs more easements after award.	Increased cost Delay
087	Unanticipated HazMat or contaminated hot spots encountered during foundation excavations for poles, TPSS, work at the yards.	Increased cost for clean-up and handling of materials and delay to schedule due to HazMat procedures.

ID	RISK DESCRIPTION	EFFECT(S)	
106	Potential that DB contractor will have insufficient field resources (personnel or equipment) to maintain aggressive schedule.  Multiple segments will need to be under design simultaneously.  Labor pool issue. 32 qualified linemen will be needed. Potential there is not enough available. Big storm damage anywhere in US will draw from the pool to make line	Delay.	
	Possible shortages with other specialty crafts as well.		
151	Public could raise negative concerns regarding wheel/rail noise.	Increased cost to mitigate: <> grind rails <> reprofile wheels <> sound walls	
182	Compliance with Buy America requirements for 3rd party utility relocations.  <>Utility relocations covered under existing Caltrain agreements that require utilities to move that will not have effect on project cost - will not be Buy America <>Installation of new equipment inside PG&E substations that will provide all PG&E customers, about 1/6 of that provides power to our system - is upgrade that benefits all customers subject to Buy America requirements, is it 1/6th, or 100% <>Risk is substation not relocations <>Substation equipment is available domestically, has 6 month longer lead time and increased cost of 20%	• Increased cost • Delay	
192	Environmental compliance during construction.  - Potential impact to advancing construction within the vicinity of any cultural finds that are excavated.  - Failure to meet the commitments contained within the PCEP EA, FEIR and permit conditions	Delay     Cost increase	

ID	RISK DESCRIPTION	EFFECT(S)
195	Introduction of electrified train service will require training of first responders in working in and around the rail corridor. The new vehicles will be considerably quieter than the existing fleet and the presence of high voltage power lines will require new procedures for emergency response. A new training program will need to be developed and disseminated for:  • Fire, police, and first responders  • Local communities  • Schools	Safety hazards resulting in incidents that delay construction and increase labor cost. Delays in RSD until training is completed as requirement of safety certification process.
237	JPB needs an agreement with each city in which catenary will be strung over an existing grade crossing (17 in all) under GO 88 (grade crossings). These agreements must be executed subsequent to installing overhead catenary. JPB is preparing a response to CPUC while working with the cities. Delays in reaching agreement could have impacts on schedule and budget.	Not completing the grade crossing diagnostics and getting agreement from the cities on the results can result in delays to necessary approvals for the project and revenue service.
248	3rd party coordination <>Jurisdictions, Utilities, UP, Contractors <>D/B needs to provide timely information to facilitate 3rd party coordination <>Risk is for construction	Delays in approvals resulting in project schedule delays and associated costs.
250	Potential for municipalities to request betterments as part of the electrification project.	Delay to project schedule in negotiating betterments as part of the construction within municipalities and associated increased cost to the project as no betterments were included in the project budget.
254	Potential that bridge clearance data are inaccurate and that clearances are not sufficient for installation of catenary.	Results in additional design and construction to create sufficient clearance.
259	Work on 25th Avenue Grade Separation Project could delay Balfour construction schedule.	<ul> <li>Increased cost for BBI as catenary construction in this section was anticipated to be constructed under the 25th Avenue Grade Separation Project.</li> <li>Potential delays in construction schedule</li> <li>Risk is delay to BBI</li> </ul>
266	Verizon poles in conflict with OCS may not be removed in advance of OCS installation.	Delay in progress of catenary installation resulting in claims and schedule delay

ID	RISK DESCRIPTION	EFFECT(S)	
274	JPB as-built drawings and existing infrastructure to be used as basis of final design and construction is not correct	Additional cleanup of as-builts after PCEP construction	
275	DB fails to verify as-built drawings and existing infrastructure	Additional cleanup of as-builts after PCEP construction	
278	Failure of D/B contractor and subcontractors and suppliers to meet Buy America requirements	Delays while acceptable materials are procured and additional costs for delays and purchase of duplicative equipment.	
282	Failure to maintain dynamic envelope and existing track clearances consistent with requirements.	Redesign entailing cost and schedule impacts.	
284	Compliance with project labor agreement could result in inefficiencies in staffing of construction.	Increase in labor costs and less efficient construction resulting in schedule delays.	
290	Delays in agreement and acceptance of initial VVSC requirements database.	Delay to design acceptance	
293	Readiness of 115kV interconnect for temporary power to support testing	Delay in testing	
297	Cost and schedule of Stadler contract could increase as a result of this change in PTC system	Full integrated testing between EMU and wayside cannot be conducted without PTC in place.	
	Delay of PTC may delay acceptance of EMUs.	Delay in EMU final design for PTC and potential PTC interfaces. Need to finalize braking system sequence priority.	



Peninsula Corridor Electrification Project
Monthly Progress Report

Appendix G – MMRP Status Log



Mitigation Monitoring and Reporting

**Mitigation Timing** Post-Construction Construction Construction Operation **Status Notes Mitigation Measure Status** The OCS proposed construction schedule has been provided to the JPB. OCS construction began the **AES-2a: Minimize OCS** week of October 2, 2017. The D-B construction activity on Χ X Ongoing residential and park areas has utilized the potholing process to outside the Caltrain ROW. assist in locating conflicts in the 35% design and attempting to relocate OCS pole locations within the ROW. The design requirements indicated in the measure have been implemented as described, and coordination with **AES-2b: Aesthetic** treatments for OCS poles, the specific jurisdictions regarding TPFs in sensitive visual Χ pole colors and design is ongoing. Ongoing locations, and Overbridge Coordination with the JPB & local jurisdiction regarding Overbridge **Protection Barriers.** Protection Barriers and TPFs is ongoing. OCS construction began the week of October 2, 2017; and the BBI community relations lead has notified nearby residents of upcoming **AES-4a: Minimize spillover** light during nighttime Χ Ongoing construction. During construction, construction. lighting is faced inward, towards the railroad tracks, and any complaints will be documented and addressed by the BBI community relations lead. The design requirements indicated in **AES-4b: Minimize light** X Upcoming the measure are being utilized in the spillover at TPFs. design and construction process. AQ-2a: Implement The Dust Mitigation Plan was **BAAQMD** basic and submitted to the JPB and approved. additional construction The requirements in the Dust Χ Χ Ongoing Mitigation Plan will be implemented mitigation measures to reduce constructionthroughout the construction period related dust. and documented in daily reports.

**Monthly Progress Report** 

Mitigation Monitoring and Reporting

**Mitigation Timing** Post-Construction Construction Construction Operation **Status Notes Mitigation Measure Status AQ-2b: Implement** The Equipment Emissions Control Plan was submitted to the JPB and **BAAQMD** basic and additional construction approved. The requirements in the mitigation measures to Χ X Ongoing Equipment Emissions Control Plan control constructionwill be implemented throughout the related ROG and NOX construction period and documented emissions. in daily reports. The Equipment Emissions Control Plan was submitted to the JPB and AQ-2c: Utilize clean dieselpowered equipment during approved. The requirements in the construction to control Χ X **Equipment Emissions Control Plan** Ongoing construction-related ROG will be implemented throughout the and NOX emissions. construction period and documented in daily reports. Worker Environmental Awareness Training is provided to all project-**BIO-1a: Implement general** related personnel before they work X biological impact X on the project. All measures as Ongoing avoidance measures. described will be implemented throughout the construction period and documented in daily reports. Not applicable. Subsequent habitat BIO-1b: Implement specialassessment and avoidance of status plant species X X Χ Complete Communication Hill eliminated any avoidance and potential to affect special-status plant revegetation measures. species. The measure is not needed.

Mitigation Monitoring and Reporting

Reporting	Mitigation Timing					
Mitigation Measure	Pre- Construction	Construction	Post- Construction	Operation	Status	Status Notes
BIO-1c: Implement California red-legged frog and San Francisco garter snake avoidance measures.	x	x			Ongoing	Pre-construction surveys are occurring no more than 7 days prior to the initiation of construction activities nearby/adjacent to potential habitat for CRLF and SFGS. The Wildlife Exclusion Fencing Plans for Segments 1 and 4 were submitted and approved by the wildlife agencies, and installation and monitoring of wildlife exclusion fencing is ongoing. No CRLF / SFGS or sign of each species has been observed to date on the Project.
BIO-1d: Implement western pond turtle avoidance measures.	x	x			Ongoing	Pre-construction surveys are occurring no more than 7 days prior to the initiation of construction activities nearby/adjacent to potential habitat for WPT. No WPT or WPT sign have been observed to date on the Project.
BIO-1e: Implement Townsend's big-eared bat, pallid bat, hoary bat, and fringed myotis avoidance measures.	x	x			Ongoing	Pre-construction surveys are occurring no more than 7 days prior to the initiation of construction activities with the potential to disturb bats or their habitat. No special-status bats or sign have been observed to date on the Project.
BIO-1f: Implement western burrowing owl avoidance measures.	x	x			Ongoing	Protocol surveys for Western Burrowing Owl have been conducted from April–July, in 2017, 2018, and 2019, at previously identified potentially suitable habitat locations. Note that all of these locations are in Construction Segment 4 (southern Santa Clara and San Jose). No Burrowing Owls have been observed during the surveys conducted to date. Survey reports for the 2017, 2018, and 2019 surveys have been submitted to the JPB for the project

Mitigation Monitoring and Reporting

Reporting	V4:4:	aotic	n Tim	ine		
Mitigation Measure	Pre-		Post-		Status	Status Notes
						record. In addition, pre-construction surveys of the potential BUOW habitat areas in Segment 4 are ongoing, as needed, and if required, they occur no more than 7 days prior to the onset of construction activities. Surveys for the 2020 breeding season will commence in March 2020.
BIO-1g: Implement northern harrier, white- tailed kite, American peregrine falcon, saltmarsh common yellowthroat, purple martin, and other nesting bird avoidance measures.	x	x			Ongoing	Nesting Bird and raptor surveys were conducted from February 1 through September 15, in 2017, 2018 and 2019, prior to project-related activities with the potential to impact nesting birds. Nesting Bird Surveys recommenced this reporting period for the 2020 nesting season (February 1, 2020). As of the end of the reporting period, there are no active nests observed on the Project.
BIO-1h: Conduct biological resource survey of future contractor-determined staging areas.	х	x			Ongoing	The agency-approved Qualified Biologist has conducted surveys of the staging areas currently being used for construction activities. No special-status species or other potentially sensitive biological resources were observed. The agency-approved Qualified Biologist will continue to survey ahead of the initiation of activities at planned staging areas as the Project moves into new construction areas.
BIO-1i: Minimize impacts on Monarch butterfly overwintering sites.	x	х			Ongoing	The agency-approved Qualified Biologist has periodically monitored the project limits to evaluate the presence of Monarch butterfly overwintering sites. No Monarch butterfly overwintering sites have been observed on the Project to date.

Reporting	Miti	gatio	n Tim	ing		
Mitigation Measure	Pre- Construction	Construction	Post- Construction	Operation	Status	Status Notes
BIO-1j: Avoid nesting birds and bats during vegetation maintenance.				x	Upcoming	To be completed during Project operation.
BIO-2: Implement serpentine bunchgrass avoidance and revegetation measures.	x	x	x		Complete	Not applicable. Subsequent habitat assessment and avoidance of Communication Hill eliminated any potential to affect serpentine bunchgrass. This measure is no longer needed.
BIO-3: Avoid or compensate for impacts on wetlands and waters.	x	x	x		Complete	The JPB has compensated for unavoidable wetland impacts by purchasing adequate credits from a wetlands mitigation bank approved by USACE and SFRWQCB.
BIO-5: Implement Tree Avoidance, Minimization, and Replacement Plan.	X	x	x		Ongoing	Tree removal and pruning activities were initiated in August 2017, and are ongoing, under the guidance of the BBI Arborist, and in accordance with the Tree Avoidance, Minimization, and Replacement Plan. Tree Removal and Pruning status is provided to the JPB on a regular basis.
BIO-6: Pay Santa Clara Valley Habitat Plan land cover fee (if necessary).	х				Complete	Not applicable. The SCVHP does not apply to the Project because TPS2, Option 1 was not selected and OCS does not extend to Communication Hill. This measure is not needed.
CUL-1a: Evaluate and minimize impacts on structural integrity of historic tunnels.	x				Upcoming	To be implemented prior to construction in tunnels.

Reporting	Miti	gatio	n Tim	ing		
Mitigation Measure	Pre- Construction	Construction	Post- Construction	Operation	Status	Status Notes
CUL-1b: Minimize impacts on historic decorative tunnel material.	x				Upcoming	To be implemented prior to construction in tunnels. Historic American Engineering Record (HAER) documentation was completed in October 2018, pursuant to this measure.
CUL-1c: Install project facilities in a way that minimizes impacts on historic tunnel interiors.	x				Upcoming	To be implemented prior to construction in tunnels.
CUL-1d: Implement design commitments at historic railroad stations	x				Complete	The Qualified Architectural Historian completed and submitted the HABS Level III documents to the JPB for all seven of the historic stations. Pole placement has been designed to minimize the visual impact to historic stations and all design changes are reviewed by the Environmental Compliance Lead to ensure the mitigation measure is being implemented as the design of the project progresses.
CUL-1e: Implement specific tree mitigation considerations at two potentially historic properties and landscape recordation, as necessary.	х	х			Complete	It was determined that the project is not acquiring any ROW at either of the subject properties so all tree effects would be within the JPB ROW. Therefore, the APE does not include these two historic properties. This measure is no longer needed.

Reporting	Miti	gatio	n Tim	ing		
Mitigation Measure	Pre- Construction	Construction	Post- Construction	Operation	Status	Status Notes
CUL-1f: Implement historic bridge and underpass design requirements.	x				Ongoing	This measure is being implemented as described during the design process and will be incorporated into the final design. The four bridges that are included in the MMRP are rail bridges crossing over another feature. Design of the OCS system is taking into account that there are requirements that restrict the design. Thus far, the designs for Construction Segments 2 & 4 are in process and designs are not yet complete. The D-B will forward to the Architectural Historian once complete.
CUL-2a: Conduct an archaeological resource survey and/or monitoring of the removal of pavement or other obstructions to determine if historical resources under CEQA or unique archaeological resources under PRC 21083.2 are present.	х				Ongoing	Periodic inspections of ground surface areas along the alignment, in conjunction with cultural monitoring as-needed of project activities in culturally sensitive areas are ongoing. The Archaeological Final Report will be provided at the conclusion of construction activities.
CUL-2b: Conduct exploratory trenching or coring of areas where subsurface project disturbance is planned in those areas with "high" or "very high" potential for buried site.	x				Ongoing	Exploratory trenching and subsurface testing of all potentially culturally sensitive areas occurred prior to the initiation of construction activities in those areas. The results will be included in the Archaeological Final Report. No cultural resources requiring the development of a treatment plan were observed. A Native American monitor has been present for all exploratory trenching and subsurface testing work.

Reporting	Miti	gatio	n Tim	ing		
Mitigation Measure	Pre- Construction	Construction	Post- Construction	Operation	Status	Status Notes
CUL-2c: Conduct limited subsurface testing before performing ground-disturbing work within 50 meters of a known archaeological site.	x				Ongoing	Exploratory trenching and subsurface testing of all potentially culturally sensitive areas occurred prior to the initiation of construction activities in those areas. The results will be included in the Archaeological Final Report. No cultural resources requiring the development of a treatment plan were observed. A Native American monitor has been present for all exploratory trenching and subsurface testing work.
CUL-2d: Conduct exploratory trenching or coring of areas within the three zones of special sensitivity where subsurface project disturbance is planned.	x				Ongoing	Exploratory trenching and subsurface testing of all potentially culturally sensitive areas occurred prior to the initiation of construction activities in those areas. The results will be included in the Archaeological Final Report. No cultural resources requiring the development of a treatment plan were observed. A Native American monitor has been present for all exploratory trenching and subsurface testing work.
CUL-2e: Stop work if cultural resources are encountered during ground-disturbing activities.	x	х			Ongoing	No prehistoric or historic-period cultural materials have been observed during cultural monitoring.
CUL-2f: Conduct archaeological monitoring of ground-disturbing activities in areas as determined by JPB and SHPO.		X			Ongoing	Cultural monitoring as-needed of project activities in culturally sensitive areas is ongoing. The Archaeological Final Report will be provided at the conclusion of construction activities.

Reporting	Miti	gatio	n Tim	ing		
Mitigation Measure	Pre- Construction	Construction	Post- Construction	Operation	Status	Status Notes
CUL-3: Comply with state and county procedures for the treatment of human remains discoveries.		x			Ongoing	No human remains have been observed to date on the Project.
EMF-2: Minimize EMI effects during final design, Monitor EMI effects during testing, commission and operations, and Remediate Substantial Disruption of Sensitive Electrical Equipment.	x	x	x		Ongoing	The design requirements indicated in the measure are being implemented through the final design as described. Designs are submitted and reviewed/commented on by JPB. Monitoring EMI effects will occur post construction.
GEO-1: Perform a site- specific geotechnical study for traction power facilities.	x				Ongoing	The design requirements indicated in the measure are being implemented through the final design as described. Geotechnical studies are being conducted by Parikh under subcontract with PGH Wong. Studies and results are submitted to JPB as completed.
GEO-4a: Identification of expansive soils.	X				Ongoing	The design requirements indicated in the measure are being implemented through the final design by the D-B as described. Geotechnical studies are being conducted by Parikh under subcontract with PGH Wong. Studies and results are submitted to JPB as completed.

Reporting	T				T	1
	Mitigation Timing					
Mitigation Measure	Pre- Construction	Construction	Post- Construction	Operation	Status	Status Notes
GEO-4b: Mitigation of expansive soils.	x				Ongoing	The design requirements indicated in the measure are being implemented through the final design by the D-B as described. Geotechnical studies are being conducted by Parikh under subcontract with PGH Wong. Studies and results are submitted to JPB as completed.
HAZ-2a: Conduct a Phase II Environmental Site Assessment prior to construction.	x				Complete	A Phase II Environmental Assessment was completed prior to construction by the JPB consultant, and the results were provided to BBI, and the required mitigation is being implemented prior to the initiation of construction activities.
HAZ-2b: Implement engineering controls and best management practices during construction.	х	x			Ongoing	D-B field activities are being monitored daily for significant color changes or odors which may indicate contamination. In addition, an additional assessment of an existing subsurface pipe by a certified Asbestos Consultant occurred during this reporting period, and a specification describing the methods for removal and disposal is currently in progress.
HYD-1: Implement construction dewatering treatment, if necessary.	x	х			Ongoing	Facilities & BMPs are in place to deal with this requirement should it arise in the OCS foundations.
HYD-4: Minimize floodplain impacts by minimizing new impervious areas for TPFs or relocating these facilities.	x				Ongoing	The design requirements indicated in the measure are being implemented through the final design as described. The TPFs in Construction Segments 2 & 4 are currently in final design and design for TPFs in Construction Segments 1 & 3 has begun. The design minimizes

**Mitigation Timing** Post-Construction Construction Construction Operation **Status Notes Mitigation Measure Status** hardscape only to required structure foundations; yard areas are to receive a pervious material. The design requirements indicated in the measure are being implemented through the final design as **HYD-5: Provide for** described. The TPFs in Construction electrical safety at TPFs X X Segments 2 & 4 are currently in final Ongoing subject to periodic or design and design for TPFs in potential flooding. Construction Segments 1 & 3 has begun. The design plan currently raises the TPFs above the floodplain. The JPB has initiated this measure **HYD-7: Implement sea level** rise vulnerability and preparation of the sea level rise Χ Ongoing assessment and vulnerability assessment and adaptation plan is underway. adaptation plan. The Noise and Vibration Control Plan has been submitted and is being implemented. Field activity is **NOI-1a: Implement** monitored per the Plan. If allowable **Construction Noise Control** X X Ongoing noise levels are near or exceed Plan. allowable noise levels, mitigation such as blankets are used from that point forward. NOI-1b: Conduct sitespecific acoustical The design requirements indicated in analysis of ancillary the measure are being implemented facilities based on the final through the final design as Χ Ongoing mechanical equipment and described. PGH Wong has site design and implement completed analysis and design and noise control treatments issued for JPB review. where required.

**Mitigation Monitoring and** 

Reporting

Reporting	Miti	gatio	n Timi	ing		
Mitigation Measure	Pre- Construction	Construction	Post- Construction	Operation	Status	Status Notes
NOI-2a: Implement Construction Vibration Control Plan.	x	x			Ongoing	The Noise and Vibration Control Plan has been submitted and is being implemented. Field activity is monitored per the Plan.
PSU-8a: Provide continuous coordination with all utility providers.	x	x			Ongoing	The design requirements indicated in the measure will be implemented through the final design as described. Coordination with utility providers is ongoing and there have not been any service interruptions thus far.
PSU-8b: Adjust OCS pole foundation locations.	x				Ongoing	The design requirements indicated in the measure are being implemented through the final design as described.
PSU-8c: Schedule and notify users about potential service interruptions.	x	x			Ongoing	The design requirements indicated in the measure are being implemented through the final design as described. There have not been any service interruptions thus far.
PSU-9: Require application of relevant construction mitigation measures to utility relocation and transmission line construction by others.	х	x			Ongoing	JPB has initiated coordination with PG&E regarding transmission line construction. PG&E is currently raising overcrossing lines in Segment 2.

Reporting	Miti	gatio	n Tim	ing		
Mitigation Measure	Pre- Construction	Construction	Post- Construction	Operation	Status	Status Notes
TRA-1a: Implement Construction Road Traffic Control Plan.	x	x			Ongoing	The D-B has begun traffic control design and permit applications with the City of Millbrae, Burlingame and San Mateo. Other communities will follow. Designs have been completed for all cross-over bridges in Segments 2 & 4 and submitted.
TRA-1c: Implement signal optimization and roadway geometry improvements at impacted intersections for the 2020 Project Condition.	х	X			Upcoming	This measure has not started
TRA-2a: Implement construction railway disruption control plan.	x	X			Ongoing	Minimization of railway disruption is being coordinated by the Site Specific Work Plan. A Construction Railway Disruption Control Plan was prepared to document the measures that are being implemented.
TRA-3b: In cooperation with the City and County of San Francisco, implement surface pedestrian facility improvements to address the Proposed Project's additional pedestrian movements at and immediately adjacent to the San Francisco 4th and King Station.	х	x	х		Upcoming	This measure has not started.
TRA-4b: Continue to improve bicycle facilities at Caltrain stations and partner with bike share programs where available following guidance in				x	Ongoing	The JPB adopted the Caltrain Bicycle Parking Management Plan in November 2017, and staff have been working to implement the Plan's recommendations to improve wayside bike parking facilities along

## **Mitigation Monitoring and**

Reporting

Reporting	N/Ii+i	natio	n Tim	ina		
Mitigation Measure	Pre-	<del>-</del>	Post-		Status	Status Notes
Caltrain's Bicycle Access and Parking Plan.						the corridor. Staff have also been coordinating with local jurisdictions that have launched bikeshare pilot programs to safely site bicycles near Caltrain stations.
NOI-CUMUL-1: Implement a phased program to reduce cumulative train noise along the Caltrain corridor as necessary to address future cumulative noise increases over FTA thresholds				X	Upcoming	This measure will be implemented during project operation.
NOI-CUMUL-2: Conduct project-level vibration analysis for Blended System operations and implement vibration reduction measures as necessary and appropriate for the Caltrain corridor				x	In Progress	CHSRA is conducting this analysis as part of the EIR/EIS for the San Francisco to San Jose section.
TRA-CUMUL-1: Implement a phased program to provide traffic improvements to reduce traffic delays near at-grade crossings and Caltrain stations				x	Upcoming	This measure will be implemented during project operation.
TRA-CUMUL-2: Implement technical solution to allow electric trolley bus transit across 16th Street without OCS conflicts in cooperation with SFMTA.	x				Complete	Not applicable. SFMTA has elected to not electrify the 16 <sup>th</sup> Street crossing. This measure no longer applies.
Mitigation Measure TRA- CUMUL-3: As warranted, Caltrain and freight operators will partner to provide Plate H clearance				X	Upcoming	This measure will be implemented during project operation.

Reporting	N#:4:	aat! -	n Time	ine		
Mitigation Measure	Pre-		Post- L Construction	Operation [5]	Status	Status Notes
as feasible between San Jose and Bayshore.						
AES-2a: Minimize OCS construction activity on residential and park areas outside the Caltrain ROW.	х	х			Ongoing	The OCS proposed construction schedule has been provided to the JPB. OCS construction began the week of October 2, 2017. The D-B has used the potholing process to assist in locating conflicts in the 35% design and attempting to relocate OCS pole locations within the ROW, thereby avoiding parks and residential areas.
AES-2b: Aesthetic treatments for OCS poles, TPFs in sensitive visual locations, and Overbridge Protection Barriers.	x				Ongoing	The design requirements indicated in the measure have been implemented as described, and coordination with the specific jurisdictions regarding pole colors and design, TPFs, and Overbridge Protection Barriers, is ongoing.
AES-4a: Minimize spillover light during nighttime construction.		x			Ongoing	OCS construction began the week of October 2, 2017. The BBI community relations lead has notified nearby residents of upcoming construction. During construction, lighting is faced inward, towards the railroad tracks, and any complaints will be documented and addressed by the BBI community relations lead.
AES-4b: Minimize light spillover at TPFs.	x				Upcoming	The design requirements indicated in the measure are being used in the design process of the TPFs.

Reporting	Mitigation Timing					
Mitigation Measure	Pre- Construction	Construction	Post- Construction	Operation	Status	Status Notes
AQ-2a: Implement BAAQMD basic and additional construction mitigation measures to reduce construction- related dust.	x	x			Ongoing	The Dust Mitigation Plan was submitted to the JPB. The requirements in the Dust Mitigation Plan will be implemented throughout the construction period and documented in daily reports.
AQ-2b: Implement BAAQMD basic and additional construction mitigation measures to control construction- related ROG and NOX emissions.	x	x			Ongoing	The Equipment Emissions Control Plan was submitted to the JPB. The requirements in the Equipment Emissions Control Plan will be implemented throughout the construction period and documented in daily reports.
AQ-2c: Utilize clean diesel- powered equipment during construction to control construction-related ROG and NOX emissions.	x	x			Ongoing	The Equipment Emissions Control Plan was submitted to the JPB. The requirements in the Equipment Emissions Control Plan will be implemented throughout the construction period and documented in daily reports.
BIO-1a: Implement general biological impact avoidance measures.	х	x			Ongoing	Worker Environmental Awareness Training is provided to all project- related personnel before they work on the project. All measures as described will be implemented throughout the construction period and documented in daily reports.
BIO-1b: Implement special- status plant species avoidance and revegetation measures.	x	x	x		Complete	Not applicable. Subsequent habitat assessment and avoidance of Communication Hill eliminated any potential to affect special-status plant species. The measure is not needed.

Reporting	Miti	gatio	n Timi	ng		
Mitigation Measure	Pre- Construction	Construction	Post- Construction	Operation	Status	Status Notes
BIO-1c: Implement California red-legged frog and San Francisco garter snake avoidance measures.	X	X			Ongoing	Pre-construction surveys are occurring no more than 7 days prior to the initiation of construction activities nearby/adjacent to potential habitat for CRLF and SFGS. The Wildlife Exclusion Fencing Plan for Segments 2 and 4 was submitted and approved by the wildlife agencies, and installation and monitoring of wildlife exclusion fencing is ongoing. No CRLF / SFGS or sign of each species has been observed to date on the Project. A separate Wildlife Exclusion Fencing Plan will be submitted for Segments 1 and 3, prior to initiation of construction activities in those segments.
BIO-1d: Implement western pond turtle avoidance measures.	X	X			Ongoing	Pre-construction surveys are occurring no more than 7 days prior to the initiation of construction activities nearby/adjacent to potential habitat for WPT. No WPT or WPT sign have been observed to date on the Project.
BIO-1e: Implement Townsend's big-eared bat, pallid bat, hoary bat, and fringed myotis avoidance measures.	x	x			Ongoing	Pre-construction surveys are occurring no more than 7 days prior to the initiation of construction activities with the potential to disturb bats or their habitat. No special-status bats or sign have been observed to date on the Project.

**Mitigation Monitoring and** 

Reporting

	Mitigation Timing					
Mitigation Measure	Pre- Construction	Construction	Post- Construction	Operation	Status	Status Notes
BIO-1f: Implement western burrowing owl avoidance measures.	X	X			Ongoing	Protocol surveys for Western Burrowing Owl were conducted from April 2017 through July 2017 at previously identified potentially suitable habitat locations. Note that all of these locations are in Construction Segment 4 (southern Santa Clara and San Jose). No Burrowing Owls were observed during the surveys. Construction in Segment 4 is anticipated to occur in 2018. Prior to construction activities in Segment 4, pre-construction surveys of the potential habitat areas will occur no more than 7 days prior to the onset of construction activities. In addition, protocol surveys were initiated in March 2018, and were completed in June 2018, at the previously identified potentially suitable habitat locations, which will allow work to occur during the 2019 breeding season, if necessary. No Burrowing Owls were observed during the 2018 surveys.
BIO-1g: Implement northern harrier, white- tailed kite, American peregrine falcon, saltmarsh common yellowthroat, purple martin, and other nesting bird avoidance measures.	x	x			Ongoing	Nesting Bird surveys were conducted from February 1 through September 15, 2017 prior to project-related activities with the potential to impact nesting birds. No active nests were observed during this reporting period. Nesting Bird surveys were initiated on February 1, 2018 and continued throughout the reporting period. Active nests were observed during this reporting period, and nodisturbance buffers were implemented to avoid any impacts to active nests, and all project activities which occurred nearby active nests

Reporting	Mitigation Timing					
Mitigation Measure	Pre- Construction	Construction	Post- Construction	Operation	Status	Status Notes
						were monitored by agency-approved biological monitors.
BIO-1h: Conduct biological resource survey of future contractor-determined staging areas.	x	x			Ongoing	The agency-approved Qualified Biologist has conducted surveys of the staging areas currently being used for construction activities. No special-status species or other potentially sensitive biological resources were observed. The agency-approved Qualified Biologist will continue to survey ahead of the initiation of activities at planned staging areas as the Project moves into new construction areas.
BIO-1i: Minimize impacts on Monarch butterfly overwintering sites.	x	х			Ongoing	The agency-approved Qualified Biologist has periodically monitored the project limits to evaluate the presence of Monarch butterfly overwintering sites. No Monarch butterfly overwintering sites have been observed on the Project to date.
BIO-1j: Avoid nesting birds and bats during vegetation maintenance.				x	Upcoming	To be completed during Project operation.
BIO-2: Implement serpentine bunchgrass avoidance and revegetation measures.	х	x	х		Complete	Not applicable. Subsequent habitat assessment and avoidance of Communication Hill eliminated any potential to affect serpentine bunchgrass. This measure is no longer needed.

Mitigation Monitoring and

Reporting **Mitigation Timing** Construction Construction Construction Operation Post-**Status Notes Mitigation Measure Status** The JPB has compensated for unavoidable wetland impacts by BIO-3: Avoid or Χ X X purchasing adequate credits from a compensate for impacts on Complete wetlands mitigation bank approved wetlands and waters. by USACE and SFRWQCB. Tree removal and pruning activities were initiated in August 2017, and are ongoing, under the guidance of the BBI Arborist, and in accordance **BIO-5: Implement Tree** Avoidance, Minimization, X Χ X with the Tree Avoidance. Ongoing and Replacement Plan. Minimization, and Replacement Plan. Tree Removal and Pruning status is provided to the JPB on a weekly basis. Not applicable. The SCVHP does not apply to the Project because TPS2, BIO-6: Pay Santa Clara Option 1 was not selected and OCS Valley Habitat Plan land Χ Complete cover fee (if necessary). does not extend to Communication Hill. This measure is not needed. **CUL-1a: Evaluate and** minimize impacts on To be implemented prior to Χ Upcoming structural integrity of construction in tunnels. historic tunnels. **CUL-1b: Minimize impacts** To be implemented prior to X on historic decorative Upcoming construction in tunnels. tunnel material.

	Miti	gatio	n Tim	ing		
Mitigation Measure	Pre- Construction	Construction	Post- Construction	Operation	Status	Status Notes
CUL-1c: Install project facilities in a way that minimizes impacts on historic tunnel interiors.	x				Upcoming	To be implemented prior to construction in tunnels.
CUL-1d: Implement design commitments at historic railroad stations	x				Complete	The Qualified Architectural Historian completed and submitted the HABS Level III documents to the JPB for all seven of the historic stations. Pole placement has been designed to minimize the visual impact to historic stations and all design changes are reviewed by the Environmental Compliance Lead to ensure the mitigation measure is being implemented as the design of the project progresses.
CUL-1e: Implement specific tree mitigation considerations at two potentially historic properties and landscape recordation, as necessary.	x	x			Complete	It was determined that the project is not acquiring any ROW at either of the subject properties so all tree effects would be within the JPB ROW. Therefore, the APE does not include these two historic properties. This measure is no longer needed.

Mitigation Monitoring and Reporting

**Mitigation Timing** Post-Construction Construction Construction Operation **Status Notes Mitigation Measure Status** This measure is being implemented as described during the design process and will be incorporated into the final design. The four bridges that are included in the MMRP are rail bridges crossing over another feature. Design of the OCS system is **CUL-1f: Implement historic** bridge and underpass X Ongoing taking into account that there are requirements that restrict the design. design requirements. Thus far, the designs for Construction Segments 2 & 4 are in process and designs are not yet complete. The D-B will forward to the Architectural Historian once complete. CUL-2a: Conduct an archaeological resource Periodic inspections of ground survey and/or monitoring surface areas along the alignment, in of the removal of pavement conjunction with cultural monitoring or other obstructions to as-needed of project activities in Χ Ongoing determine if historical culturally sensitive areas are resources under CEQA or ongoing. The Archaeological Final unique archaeological Report will be provided at the resources under PRC conclusion of construction activities. 21083.2 are present. Exploratory trenching and subsurface testing of all potentially culturally **CUL-2b: Conduct** sensitive areas occurred prior to the exploratory trenching or initiation of construction activities in coring of areas where those areas. The results will be subsurface project included in the Archaeological Final X Ongoing disturbance is planned in Report. No cultural resources those areas with "high" or requiring the development of a treatment plan were observed. A "very high" potential for buried site. Native American monitor has been present for all exploratory trenching and subsurface testing work.

Reporting	Miti	gatio	n Tim	ing		
Mitigation Measure	Pre- Construction	Construction	Post- Construction	Operation	Status	Status Notes
CUL-2c: Conduct limited subsurface testing before performing ground-disturbing work within 50 meters of a known archaeological site.	x				Ongoing	Exploratory trenching and subsurface testing of all potentially culturally sensitive areas occurred prior to the initiation of construction activities in those areas. The results will be included in the Archaeological Final Report. No cultural resources requiring the development of a treatment plan were observed. A Native American monitor has been present for all exploratory trenching and subsurface testing work.
CUL-2d: Conduct exploratory trenching or coring of areas within the three zones of special sensitivity where subsurface project disturbance is planned.	x				Ongoing	Exploratory trenching and subsurface testing of all potentially culturally sensitive areas occurred prior to the initiation of construction activities in those areas. The results will be included in the Archaeological Final Report. No cultural resources requiring the development of a treatment plan were observed. A Native American monitor has been present for all exploratory trenching and subsurface testing work.
CUL-2e: Stop work if cultural resources are encountered during ground-disturbing activities.	x	х			Ongoing	No prehistoric or historic-period cultural materials have been observed during cultural monitoring.
CUL-2f: Conduct archaeological monitoring of ground-disturbing activities in areas as determined by JPB and SHPO.		x			Ongoing	Cultural monitoring as-needed of project activities in culturally sensitive areas is ongoing. The Archaeological Final Report will be provided at the conclusion of construction activities.

Mitigation Monitoring and

Reporting **Mitigation Timing** Post-Construction Construction Construction Operation **Status Notes Mitigation Measure Status CUL-3: Comply with state** and county procedures for No human remains have been Χ Ongoing the treatment of human observed to date on the Project. remains discoveries. **EMF-2: Minimize EMI** The design requirements indicated in effects during final design, the measure are being implemented Monitor EMI effects during through the final design as testing, commission and Χ X described. Designs are submitted Χ Ongoing operations, and Remediate and reviewed/commented on by JPB. **Substantial Disruption of** Monitoring EMI effects will occur post **Sensitive Electrical** construction. Equipment. The design requirements indicated in the measure are being implemented GEO-1: Perform a sitethrough the final design as X specific geotechnical study Ongoing described. Geotechnical studies and for traction power facilities. results are submitted to JPB as completed. The design requirements indicated in the measure are being implemented GEO-4a: Identification of through the final design as X Ongoing described. Geotechnical studies and expansive soils. results are submitted to JPB as completed.

Reporting	Miti	gatio	n Tim	ing		
Mitigation Measure	Pre- Construction	Construction	Post- Construction	Operation	Status	Status Notes
GEO-4b: Mitigation of expansive soils.	x				Ongoing	The design requirements indicated in the measure are being implemented through the final design as described. Geotechnical studies and results are submitted to JPB as completed.
HAZ-2a: Conduct a Phase II Environmental Site Assessment prior to construction.	x				Complete	A Phase II Environmental Assessment was completed prior to construction by the JPB consultant, and the results were provided to BBI, and the required mitigation is being implemented prior to the initiation of construction activities.
HAZ-2b: Implement engineering controls and best management practices during construction.	х	x			Ongoing	Field activities are being monitored daily for significant color changes or odors which may indicate contamination. In addition, an assessment of two existing subsurface pipes by a certified Asbestos Consultant occurred during this reporting period, and a specification describing the methods for removal and disposal is currently in progress.
HYD-1: Implement construction dewatering treatment, if necessary.	х	х			Ongoing	Facilities & BMPs are in place to deal with this requirement should it arise in the OCS foundations.
HYD-4: Minimize floodplain impacts by minimizing new impervious areas for TPFs or relocating these facilities.	x				Ongoing	The design requirements indicated in the measure are being implemented through the final design as described. The TPFs in Construction Segments 2 & 4 are currently in final design and design for TPFs in Construction Segments 1 & 3 has begun. The design minimizes

**Mitigation Monitoring and** 

Reporting

Reporting	Miti	gatio	n Tim	ing		
Mitigation Measure	Pre- Construction Construction		Post- Construction Operation		Status	Status Notes
						hardscape only to required structure foundations; yard areas are to receive a pervious material.
HYD-5: Provide for electrical safety at TPFs subject to periodic or potential flooding.	х			х	Ongoing	The design requirements indicated in the measure are being implemented through the final design as described. The TPFs in Construction Segments 2 & 4 are currently in final design and design for TPFs in Construction Segments 1 & 3 has begun. The design plan currently raises the TPFs above the floodplain.
HYD-7: Implement sea level rise vulnerability assessment and adaptation plan.				x	Ongoing	The JPB has initiated this measure and preparation of the sea level rise vulnerability assessment and adaptation plan is underway.
NOI-1a: Implement Construction Noise Control Plan.	x	X			Ongoing	The Noise and Vibration Control Plan has been submitted and is being implemented. Field activity is monitored per the Plan. If allowable noise levels are near or exceed allowable noise levels, mitigation such as blankets are used from that point forward.
NOI-1b: Conduct site- specific acoustical analysis of ancillary facilities based on the final mechanical equipment and site design and implement noise control treatments where required.	x				Ongoing	The design requirements indicated in the measure are being implemented through the final design as described. Design is still in process and a noise study is currently being performed.

Reporting	Miti	gatio	n Timi	ing		
Mitigation Measure	Pre- Construction	Construction	Post- Construction	Operation	Status	Status Notes
NOI-2a: Implement Construction Vibration Control Plan.	x	x			Ongoing	The Noise and Vibration Control Plan has been submitted and is being implemented. Field activity is monitored per the Plan.
PSU-8a: Provide continuous coordination with all utility providers.	x	x			Ongoing	The design requirements indicated in the measure will be implemented through the final design as described. Coordination with utility providers is ongoing and there have not been any service interruptions thus far.
PSU-8b: Adjust OCS pole foundation locations.	x				Ongoing	The design requirements indicated in the measure are being implemented through the final design as described.
PSU-8c: Schedule and notify users about potential service interruptions.	x	x			Ongoing	The design requirements indicated in the measure are being implemented through the final design as described. There have not been any service interruptions thus far.
PSU-9: Require application of relevant construction mitigation measures to utility relocation and transmission line construction by others.	х	x			Ongoing	JPB has initiated coordination with PG&E regarding transmission line construction. PG&E is currently raising overcrossing lines in Segment 2.

Reporting	Miti	gatio	n Tim	ing		
Mitigation Measure	Pre- Construction	Construction	Post- Construction	Operation	Status	Status Notes
TRA-1a: Implement Construction Road Traffic Control Plan.	x	x			Ongoing	The D-B has begun traffic control design and permit applications with cities in Segments 2 and 4. Designs have been completed and approved for all cross-over bridges in Segments 2 and 4.
TRA-1c: Implement signal optimization and roadway geometry improvements at impacted intersections for the 2020 Project Condition.	х	X			Upcoming	This measure has not started
TRA-2a: Implement construction railway disruption control plan.	x	X			Ongoing	Minimization of railway disruption is being coordinated by the Site Specific Work Plan. A Construction Railway Disruption Control Plan was prepared to document the measures that are being implemented.
TRA-3b: In cooperation with the City and County of San Francisco, implement surface pedestrian facility improvements to address the Proposed Project's additional pedestrian movements at and immediately adjacent to the San Francisco 4th and King Station.	х	x	х		Upcoming	This measure has not started.
TRA-4b: Continue to improve bicycle facilities at Caltrain stations and partner with bike share programs where available following guidance in				x	Ongoing	The JPB adopted the Caltrain Bicycle Parking Management Plan in November 2017, and staff have been working to implement the Plan's recommendations to improve wayside bike parking facilities along

Reporting	N/Ii+i	natio	n Tim	ing			
Mitigation Measure	Pre-	<del>-</del>	Post-		Status	Status Notes	
Caltrain's Bicycle Access and Parking Plan.						the corridor. Staff have also been coordinating with local jurisdictions that have launched bikeshare pilot programs to safely site bicycles near Caltrain stations.	
NOI-CUMUL-1: Implement a phased program to reduce cumulative train noise along the Caltrain corridor as necessary to address future cumulative noise increases over FTA thresholds				X	Upcoming	This measure will be implemented during project operation.	
NOI-CUMUL-2: Conduct project-level vibration analysis for Blended System operations and implement vibration reduction measures as necessary and appropriate for the Caltrain corridor				x	In Progress	CHSRA is conducting this analysis as part of the EIR/EIS for the San Francisco to San Jose section.	
TRA-CUMUL-1: Implement a phased program to provide traffic improvements to reduce traffic delays near at-grade crossings and Caltrain stations				x	Upcoming	This measure will be implemented during project operation.	
TRA-CUMUL-2: Implement technical solution to allow electric trolley bus transit across 16 <sup>th</sup> Street without OCS conflicts in cooperation with SFMTA.	x				Complete	Not applicable. SFMTA has elected to not electrify the 16 <sup>th</sup> Street crossing. This measure no longer applies.	
Mitigation Measure TRA- CUMUL-3: As warranted, Caltrain and freight operators will partner to provide Plate H clearance				X	Upcoming	This measure will be implemented during project operation.	

Mitigation Monitoring and Reporting

Mitigation Measure

Mitigation Timing

Lating Logical Logical