



# October 2018 Monthly Progress Report

# **Funding Partners**



Federal Transit Administration (FTA) Core Capacity
FTA Section 5307 (Environmental / Pre Development only)
FTA Section 5307 (Electric Multiple Unit (EMU) only)



Prop 1B (Public Transportation Modernization & Improvement Account)
Caltrain Low Carbon Transit Operations Cap and Trade



Proposition 1A

California High Speed Rail Authority (CHSRA) Cap and Trade



Carl Moyer Fund



Bridge Tolls (Funds Regional Measure (RM) 1/RM2)





San Francisco County Transportation Authority (SFCTA)/San Francisco Municipal Transportation Agency (SFMTA)




San Mateo County Transportation Authority (SMCTA) Contribution SMCTA Measure A



Santa Clara Valley Transportation Authority (VTA) Measure A VTA Contribution



City and County of San Francisco (CCSF) Contribution



# **Table of Contents**

		Page
1.0	Background	1-1
2.0	Executive Summary	2-1
	2.1. Funding Partners Participation in PCEP	2-2
	2.2. Schedule	2-5
	2.3. Budget	2-6
	2.4. Board Actions	2-6
	2.5. Government and Community Affairs	2-7
3.0	Electrification – Infrastructure	2-2
	3.1. Electrification	3-1
	3.2. Supervisory Control and Data Acquisition	3-3
	3.3. Tunnel Modification	3-3
4.0	Electric Multiple Units	4-1
	4.1. Electric Multiple Units	4-1
	4.2. Centralized Equipment Maintenance and Operations Facility Modification	ons 4-1
5.0	Safety	5-1
6.0	Quality Assurance	6-1
7.0	Schedule	7-1
8.0	Budget and Expenditures	8-1
9.0	Change Management	9-1
10.0	Funding	9-2
11.0	Risk Management	11-1
12.0	Environmental	12-1
	12.1. Permits	12-1
	12.2. Mitigation Monitoring and Reporting Program (MMRP)	12-1
13.0	Utility Relocation	13-1
14.0	Real Estate	14-1
15.0	Third Party Agreements	15-1
16.0	Government and Community Affairs	16-1
17.0	Disadvantaged Business Enterprise (DBE) Participation and Labor Statistics	17-1
18.0	Procurement	
19.0	Timeline of Major Project Accomplishments	19-1

# **List of Tables**

	Page
Table 2-1 Schedule Status	2-6
Table 2-2 Budget and Expenditure Status	2-6
Table 3-1 Work Progress by Segment	3-2
Table 6-1 Quality Assurance Audit Summary	6-2
Table 7-1 Schedule Status	7-1
Table 7-2 Critical Path Summary	7-2
Table 7-3 Near-Term, Near-Critical with Less Than Three Months of Float	7-2
Table 8-1 Electrification Budget & Expenditure Status	8-1
Table 8-2 EMU Budget & Expenditure Status	8-2
Table 8-3 PCEP Budget & Expenditure Status	8-2
Table 14-1 Real Estate Acquisition Overview	14-2
Table 15-1 Third-Party Agreement Status	15-1
List of Figures	
	Page
Figure 2-1 PCEP Work Segments	2-1
Figure 10-1 Funding Plan	
Figure 11-1 Monthly Status of Risks	
Figure 11-2 Risk Classification	
Figure 17-1 DBE Participation	
List of Appendices	
	Page
Appendix A – Acronyms	A-1
Appendix B – Funding Partner Meetings	
Appendix C – Schedule	
Appendix D – Standard Cost Codes	
Appendix E – Change Order Logs	
Appendix F – Risk Table	
Appendix G – MMRP Status Log	G-1

# 1.0 BACKGROUND

Over the last decade, Caltrain has experienced a substantial increase in ridership and anticipates further increases in ridership demand as the San Francisco Bay Area's population grows. The Caltrain Modernization (CalMod) Program, scheduled to be implemented by 2021, will electrify and upgrade the performance, operating efficiency, capacity, safety, and reliability of Caltrain's commuter rail service.

The PCEP is a key component of the CalMod Program and consists of converting Caltrain from diesel-hauled to Electric Multiple Unit (EMU) trains for service between the San Francisco Station (at the intersection of Fourth and King Streets in San Francisco) and the Tamien Station in San Jose. Caltrain will continue Gilroy service and support existing tenants.

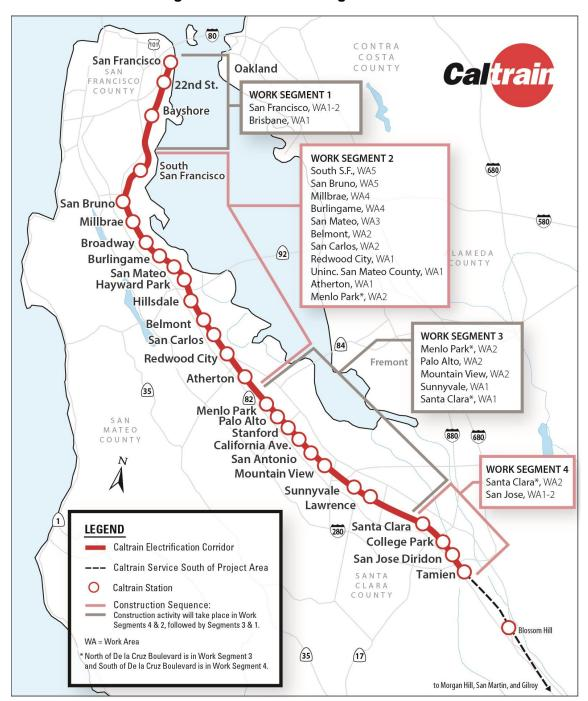
An electrified Caltrain will better address Peninsula commuters' vision of environmentally friendly, fast and reliable service. Electrification will modernize Caltrain and make it possible to increase service while offering several advantages in comparison with existing diesel power use, including:

- Improved Train Performance, Increased Ridership Capacity and Increased Service: Electrified trains can accelerate and decelerate more quickly than dieselpowered trains, allowing Caltrain to run more efficiently. In addition, because of their performance advantages, electrified trains will enable more frequent and/or faster train service to more riders.
- **Increased Revenue and Reduced Fuel Cost:** An electrified Caltrain will increase ridership and fare revenues while decreasing fuel costs.
- Reduced Engine Noise Emanating from Trains: Noise from electrified train
  engines is measurably less than noise from diesel train engines. Train horns will
  continue to be required at grade crossings, adhering to current safety regulations.
- Improved Regional Air Quality and Reduced Greenhouse Gas Emissions:
   Electrified trains will produce substantially less corridor air pollution compared with
   diesel trains even when the indirect emissions from electrical power generation are
   included. Increased ridership will reduce automobile usage, resulting in additional
   air quality benefits. In addition, the reduction of greenhouse gas emissions will
   improve our regional air quality, and will also help meet the state's emission
   reduction goals.



# 2.0 EXECUTIVE SUMMARY

The Monthly Progress Report is intended to provide an overview of the PCEP and provide funding partners, stakeholders, and the public an overall update on the progress of the project. This document provides information on the scope, cost, funding, schedule, and project implementation. Work along the Caltrain Electrification Corridor has been divided into four work segments and respective work areas (WA) as shown in Figure 2-1. PCEP activities are described and summarized by segments and work areas.



**Figure 2-1 PCEP Work Segments** 

Overhead Contact System (OCS) foundation installation continued in Segment 2. Work at Traction Power Substation (TPS) 2 included pull box installation, construction of the ductbank, the containment wall, and the storm drain; and work at TPS-1 included ductbank installation and transformer foundation work. Meanwhile, fabrication of cantilevers and brackets is underway at the contractor's warehouse in South San Francisco.

Construction activities required to modify the existing tunnels have started and are performed during weekend shutdowns of Caltrain service line between Bayshore and 4<sup>th</sup> and King stations. Revenue service has successfully returned without delay on Mondays following the weekend shutdowns. Grouting in Tunnels 1 and 4 is complete. Hand notching is underway in Tunnel 2.

Two EMU cab cars and a toilet car are in Stadler's Salt Lake City manufacturing facility undergoing painting touchups, fitting of interior and underfloor bracketry, thermal insulation installation, and cable duct installation. Construction of the rest of the manufacturing facility is on schedule.

PG&E Supplemental Agreement #4, which was authorized by the Board in February, was executed this month. This agreement allows PG&E to proceed with PG&E substation construction work required to provide sufficient and reliable power to Caltrain.

# 2.1. Funding Partners Participation in PCEP

The PCEP has a series of weekly, biweekly, monthly and quarterly meetings to coordinate all aspects of the program. The meetings are attended by project staff with participation by our funding partners in accordance with the Funding Partners Oversight Protocol. A summary of funding partner meetings and invitees can be found in Appendix B.

This section of the report provides a summary of the discussions and decisions made at the meetings and a list of funding partners who attended the meetings.

# **Electrification – Engineering Meeting – Weekly**

Purpose: To discuss status, resolution and tracking of Balfour Beatty Infrastructure, Inc. (BBII) and electrification design-related issues, to discuss Supervisory Control and Data Acquisition (SCADA), the Tunnel Modification Project, and monitor the progress of utility relocation compared to schedule, and to discuss third-party coordination activities with Pacific Gas and Electric (PG&E), CHSRA, Union Pacific Rail Road (UPRR), Bay Area Rapid Transit, California State Department of Transportation (Caltrans), Positive Train Control (PTC) and others.

#### Activity this Month

Funding Partners: CHSRA: Ian Ferrier

Continued discussions on resolution of outstanding issues for the Design-Build (DB) contract, review of key actions from weekly schedule review meetings, the progression of the PG&E interconnections design and substations improvement status, including interface with VTA on the design of TPS-2 interconnection into PG&E's FMC Substation, key interface points (foundation installation, signal design, etc.) between the PCEP and

other major Peninsula Corridor Joint Powers Board (JPB) projects such as South San Francisco Station Project and 25<sup>th</sup> Avenue Grade Separation, the utility relocation status, status of the Tunnel Modification construction, updates of the SCADA project, updates on DB and program schedule, including key foundation and traction power facility milestones, upcoming changes to the contract in preparation for the Change Management Board (CMB), specific contract change orders that require technical review and input, coordination with key third parties on design review and permitting for the project, and critical open items such as contractor Requests for Information, Requests for Change, submittals and potential contract changes.

# PCEP Delivery Coordination Meeting - Bi-Weekly

Purpose: To facilitate high-level coordination and information sharing between crossfunctional groups regarding the status of the work for which they are responsible.

# Activity this Month

Funding Partners: CHSRA: Ian Ferrier and Wai-on Siu; SFCTA: Luis Zurinaga

The FTA Quarterly Meeting is scheduled for December 18 and the Funding Partners Quarterly is scheduled for November 28. The FTA Project Management Oversight Consultant (PMOC) visits are scheduled to occur November 12-14. The PMOC will also be onsite to observe the Quality Assurance (QA) program and to attend audits from November 5-9. Gary Fleming is Caltrain Rail Division's new Director, Capital Program Delivery. Test locomotives are scheduled to arrive at Centralized Equipment Maintenance and Operations Facility (CEMOF) on December 11. The OCS will be tested on the locomotives before the EMU carshells arrive. OCS foundation installation has restarted in Segment 2 and will continue in Segment 2 for the remainder of the year. TPS-1 transformer installation is starting two weeks later than scheduled because of a change in the delivery date, with a new installation date of December 15. Insulated Joints (IJ) installation will be done in Segment 1 during shutdowns. Tunnel Modification grouting has been completed in Tunnels 1 and 4 and is ongoing in Tunnel 3. Hand Notching Work is ongoing in Tunnel 2, and the OCS Termination Structure potholing occurred on October 13-14. Rebar/Reinforcement Work in Tunnel 2 is scheduled to occur in October/November 2018.

# Systems Integration Meeting – Bi-Weekly

Purpose: To discuss and resolve issues with inter-system interfaces and to identify and assign Action Item Owners for interface points that have yet to be addressed.

#### Activity this Month

Funding Partners: CHSRA: Ian Ferrier and Wai-on Su

Bi-weekly PCEP interface meetings are held to monitor and determine appropriate resolution for systems integration issues. The systems integration database is updated as issues are resolved or new items arise. Meetings are also held bi-weekly with the electrification contractor to discuss design and construction integration issues. The Systems Integration Lead is also setting up bi-weekly meetings with the EMU procurement team. The Traction Power SCADA team also holds bi-weekly status meetings. Coordination with the EMU procurement, PTC and Caltrain Capital Project

managers responsible for delivery of the 25<sup>th</sup> Avenue Grade Separation Project, Marin Napoleon Bridge Rehabilitation Project, and the South San Francisco Station Project is ongoing. Caltrain's CEMOF modification project design bid package has been issued. Progress on activities including systems integration testing activities, Federal Railroad Administration (FRA), FTA and safety certification are being tracked. The Systems Integration test plan has been resubmitted as Revision 1 and is under review.

# Master Program Schedule (MPS) Meeting – Monthly

Purpose: To review the status of the MPS and discuss the status of major milestones, critical and near critical paths, upcoming Board review items, and progress with the contracts, among others.

# Activity this Month

Funding Partners: CHSRA: Ian Ferrier; SFCTA: Luis Zurinaga; VTA: Manolo Gonzalez-Estay

The overall schedule remains unchanged. The forecasted Revenue Service Date (RSD) remains December 2021. The addition of approximately five months of contingency to account for potential risk to the project yields an RSD of April 2022. The program critical path runs through PG&E design and construction to provide permanent power, and concludes with pre-revenue testing. The near-critical path runs through manufacturing and testing of EMU trainsets.

# **Risk Assessment Meeting - Monthly**

Purpose: To identify risks and corresponding mitigation measures. For each risk on the risk register, mitigation measures have been identified and are being implemented. Progress in mitigating these risks is confirmed at the ongoing risk monitoring and monthly risk assessment meetings.

#### Activity this Month

Funding Partners: CHSRA: Ian Ferrier and Wai-On Su; SFCTA: Luis Zurinaga

One risk was retired.

See the Risk Management section (Section 11).

# **Change Management Board (CMB) – Monthly**

Purpose: To review, evaluate and authorize proposed changes to PCEP over \$200,000.

#### Activity this Month

Funding Partners: CHSRA: Bruce Armistead, and Boris Lipkin; Metropolitan Transportation Commission (MTC): Trish Stoops and Kenneth Folan;

SFCTA: Luis Zurinaga; VTA: Krishna Davey

Major topics included potential changes to PCEP contracts, contingency usage, track access delays and Differing Site Conditions (DSC) field order updates.

Potential contract changes will follow the PCEP Change Order Procedure. Once approved changes are executed, they will be reported in the Change Management section (Section 9) of this report.

#### **BBII Contract**

No changes were identified for consideration.

# Stadler Contract

No changes were identified for consideration.

#### **SCADA Contract**

No changes were identified for consideration.

#### **Tunnel Modification Contract**

The Tunnel OCS Contract Option was approved.

# 2.2. Schedule

The current Master Program Schedule (MPS) reflects a Revenue Service Date (RSD) of December 2021, without adjustment for contingency. This is consistent with the revised baseline established in November 2017. With the addition of approximately five months of contingency to account for potential risk to the project, the RSD is anticipated as April 2022. Due to FTA contingency requirements, a Full Funding Grant Agreement (FFGA) RSD will also be tracked. This date is forecast as August 22, 2022 and represents the final milestone in the Program Plan.

The program critical path runs through PG&E design and construction to provide permanent power, and concludes with pre-revenue testing. The near-critical path runs through design and manufacturing of EMU trainsets. There is no change to the critical and near-critical paths from the prior reporting month.

Table 2-1 indicates major milestone dates for the MPS.

**Table 2-1 Schedule Status** 

Milestones	Program Plan	Progress Schedule (October 2018) <sup>1</sup>
Segment 4 Completion to Begin Vehicle Testing	11/21/2019	02/05/2020 <sup>2</sup>
Arrival of First Vehicle at JPB	07/29/2019	07/15/2019
Electrification Substantial Completion	08/10/2020	06/23/2021
PG&E Provides Permanent Power	09/09/2021	09/09/2021
Start Pre-Revenue Testing	09/10/2021	09/10/2021
RSD (w/o Risk Contingency)	12/09/2021	12/09/2021
RSD (w/ Risk Contingency)	04/22/2022	04/22/2022
FFGA RSD	08/22/2022	08/22/2022

#### Note:

#### 2.3. **Budget**

A summary of the overall budget and expenditure status for the PCEP is provided in Table 2-2 below.

**Table 2-2 Budget and Expenditure Status** 

Description of Work	Budget	Current Budget	Cost This Month	Cost To Date	Estimate To Complete	Estimate At Completion
	(A)	(B) <sup>1</sup>	(C) <sup>2</sup>	(D) <sup>3</sup>	(E)	(F) = (D) + (E)
Electrification Subtotal	\$1,316,125,208	\$1,316,125,208	\$18,132,424	\$434,483,945	\$881,641,263	\$1,316,125,208
EMU Subtotal	\$664,127,325	\$664,127,325	\$5,392,883	\$130,381,578	\$533,745,747	\$664,127,325
PCEP TOTAL	\$1,980,252,533	\$1,980,252,533	\$23,525,307	\$564,865,523	\$1,415,387,010	\$1,980,252,533

Notes regarding tables above:

#### 2.4. **Board Actions**

- October
  - None

# Future anticipated board actions include:

- November
  - Award Special Testing and Inspection Services contract

Dates may shift slightly as the update of this month's Progress Schedule is still in progress.
 See "Notable Variances" in Section 7 for explanation on date shift.

<sup>&</sup>lt;sup>1.</sup> Column B "Current Budget" includes executed change orders and awarded contracts.

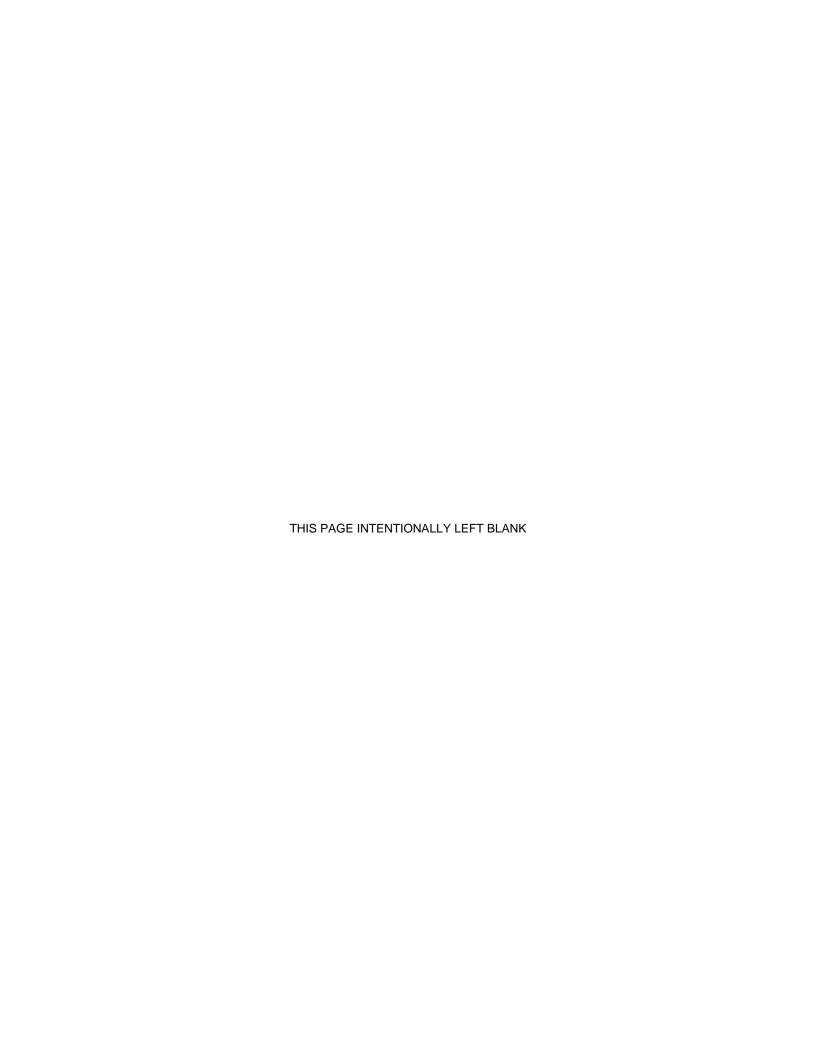
<sup>&</sup>lt;sup>2.</sup> Column C "Cost This Month" represents the cost of work performed this month.

<sup>3.</sup> Column D "Cost To Date" includes actuals (amount paid) and accruals (amount of work performed) to date.

- Contract Change Order for CHSRA-requested pole modifications
- Amend contract with ProVen Management, Inc. to include the OCS option in the Tunnel Modification contract
- December
  - Award of Safety and Security Support Services
- January
  - Award of Construction Management Support Services contract
  - Award of CEMOF Facility Modifications
  - PG&E interconnect construction

# 2.5. Government and Community Affairs

There were four outreach events this month.



# 3.0 ELECTRIFICATION - INFRASTRUCTURE

This section reports on the progress of the Electrification, SCADA, and Tunnel Modification components. A brief description on each of the components is provided below.

#### 3.1. Electrification

The Electrification component of the PCEP includes installation of 138 miles of single track and OCS for the distribution of electrical power to the EMUs. The OCS will be powered from a 25 kilovolt (kV), 60-Hertz, single phase, alternating current supply system consisting of two traction power substations (TPS), one switching station (SS), and seven paralleling stations (PS). Electrification infrastructure will be constructed using a DB delivery method.

# **Activity This Month**

- OCS foundation installation continued in Segment 2.
- Fabrication of cantilevers and brackets continued at the Contractor's South San Francisco warehouse.
- OCS poles and cantilever arm installation and bracket setting continued in Segment (S) 2 Work Area (WA) 5 and S2WA4.
- Potholing at proposed OCS locations and utility locations continued in Segments 1, 2, 3, and 4 in advance of foundation installation. BBII and PCEP also continued to resolve conflicts found during the potholing process, such as loose concrete, asphalt, and other debris, and began designing solutions for those conflicts that cannot be avoided. The conflicts must be resolved before the installation of foundations at those locations.
- Relocation of signal cables found in conflict with planned OCS foundations continued as conflicts are identified.
- Performed ductbank, transformer secondary containment wall, storm drain, and pull box installation at TPS-2.
- Performed site work, ductbank installation, and transformer foundation work at TPS-1.
- Continued ductbank and foundation installation in Segment 2 for signal and wayside power cube units.
- Began ductbank installation in Segment 4 at Auzerais Avenue in preparation for signal house installation.
- Continued progression of the OCS design with BBII in all segments, which included submittal and review of Design Change Notices for revised foundation locations.
- Continued design review coordination with local jurisdictions for the OCS, Traction Power Facilities, and Bridge Attachments design in Segments 2 and 4, including responses to comments from jurisdictions.
- Continued to review and coordinate signal and communication design submittals with BBII.

- Continued coordination with UPRR on grade crossing designs and prepared requested follow-up information.
- Reviewed and approved TPS-2 Issued for Construction (IFC) Plans.
- Reviewed and approved PS-7 IFC Plans.
- Received 95% Traction Power Facilities Plans Segments 1 and 3 for review.
- Received 95% Bridge Screening and OCS Attachments Segments 1 and 3 for review.
- The PCEP team and BBII continued to work through Site Specific Work Plans (SSWP) for upcoming field work.
- Continued tree pruning and removals in Segment 3.
- Reviewed final location for interconnection pole at TPS-2 and continued coordination with VTA.
- The PCEP team continues to work with PG&E for the finalization of protection scheme studies.
- Continue monitoring of PG&E progress on interim power construction. PG&E has schedule cutover for their construction in November.

A summary of the work progress by segment is provided in Table 3-1 below.

**Foundations** Poles Segment Work Area Completed Completed Completed Completed Required<sup>1</sup> Required this Month to Date this Month to Date 256 173 162 150 5 0 4 320 13 212 259 22 23 2 3 190 16 53 147 0 0 2 260 12 12 218 0 0 1 206 41 41 155 0 0 1,232 83 491 941 22 173 Total

**Table 3-1 Work Progress by Segment** 

Note:

# **Activity Next Month**

- Continue resolution of DSCs.
- Continue foundation installation in Segment 2.
- Continue pole, cantilever, and bracket installation in S2WA5 and 4.
- Continue work with BBII on field investigation activities and designs, which will include the progression of the OCS, traction power, bonding and grounding, signal systems, and other civil infrastructure such as overhead bridge protections.
- Continue potholing and clearing of obstructions at proposed OCS locations. Potholing will continue in Segments 1, 2, 3 and 4.
- Continue construction at TPS-1 and TPS-2. Prepare for arrival and setting of main transformers at TPS-1.

October 31, 2018

<sup>1.</sup> Foundations required do not match poles required as guy foundations are needed in some locations for extra support.

- Continue conduit and foundation installations for signal and Wayside Power Cabinet units in Segment 2.
- Continue conduit and foundation installation for grade crossings houses in Segment 4.
- Attend factory acceptance testing of signal house for Segment 4.
- Continue coordination with UPRR on grade crossing design.
- Continue coordination with stakeholders on the Consistent Warning Time solution and advance location specific design.
- Continue review of BBII work plans for upcoming construction activities.
- Continue to progress design for PG&E interconnection towards 65%.
- Continue coordination with PG&E on final design for PG&E infrastructure.
- Continue design reviews and coordination with local jurisdictions.
- Continue tree pruning and removals.

# 3.2. Supervisory Control and Data Acquisition

SCADA is a system that monitors and controls field devices for electrification, including substations, TPSs and the OCS. SCADA will be integrated with the base operating system for Caltrain Operations and Control, which is the Rail Operations Center System.

# **Activity This Month**

- Submitted September formal schedule for review and September Monthly Progress Report.
- Received SCADA equipment and established laboratory for equipment testing.
- Team continues to implement features such as Clearance, Remote Power Terminal and other feature development.
- Power and Heating, Ventilation, and Air Conditioning (HVAC) Sufficiency Study preparation of Final report (incorporating comments received).

- Prepare and deliver the Monthly Report and the Monthly Schedule.
- Attend project status meetings (on the phone or via web conference).
- Support ongoing discussions concerning Requests for Information.
- Complete the SCADA Points List.
- Upon completion of the SCADA Points List:
  - Modify the display drawing upon approval of additional type(s) of equipment.
  - Modify the database reflecting design drawing from the Points List.
  - Continue the communication protocol between the field equipment and the Rockwell Collins office equipment and Front End Processor Development.
- Continue the implementation of clearance, remote power terminal, and other feature development.

# 3.3. Tunnel Modification

Tunnel modifications will be required on the four tunnels located in San Francisco. This effort is needed to accommodate the required clearance for the OCS to support electrification of the corridor. Outside of the PCEP scope, Caltrain Engineering has requested the PCEP team to manage completion of design and construction for the Tunnel 1 and Tunnel 4 Drainage and Track Rehabilitation Project. The Tunnel Drainage and Track Rehabilitation Project is funded separately from PCEP.

# **Activity This Month**

- Began weekend shutdowns and issued full Notice to Proceed (NTP) on October 6.
- Successfully returned Caltrain to Revenue Service after 4 total weekend shutdowns through October.
- Performed tunnel grouting in Tunnels 1 and 4 (completed).
- Perform chipping and saw cutting ("hand notching") in Tunnel 2.
- Continued reviewing submittals and SSWPs.
- Performed investigations and potholing for OCS termination structure foundations outside tunnel portals.

- Install reinforcement (rock bolts/dry fix pins) and perform tunnel notching with road header in Tunnels 1 through 4.
- Install rebar, apply shotcrete, and install OCS anchor bolts in Tunnel 2.
- Continue investigations for the installation of OCS termination structure foundations outside each tunnel portal.
- Continue reviewing submittals and SSWPs.
- Perform potholing and probe-hole drilling for OCS termination structure foundations outside tunnel portals.
- Meet as a project team to review construction and contingency plans for track and drainage work activities.

# 4.0 ELECTRIC MULTIPLE UNITS

This section reports on the progress of the Electric Multiple Units procurement and the Centralized Equipment Maintenance and Operations Facility (CEMOF) modifications.

# 4.1. Electric Multiple Units

The EMU procurement component of the PCEP consists of the purchase of 96 Stadler EMUs. The EMUs will consist of both cab and non-cab units configured as 16 six-car fixed trainsets. Power will be obtained from the OCS via roof-mounted pantographs, which will power the electric traction motors. The EMUs will replace a portion of the existing diesel locomotives and passenger cars currently in use by Caltrain.

# **Activity This Month**

- The Final Design Phase of EMU systems continues. Major systems have frozen their designs to commence prototype testing and series production. Car Interior designs are finalized. Software intensive systems (e.g., Monitoring and Diagnostic, Train Control and Passenger Information Systems) scheduled to be complete in late 2019.
- First three carshells (Cab Cars and Toilet Car) are in Stadler's Salt Lake City facility undergoing painting repairs from shipment damage, fitting of interior and underfloor bracketry, thermal insulation installation, and cable duct installation.
- The remaining carshells (3) for Trainset 1 are in transit to Salt Lake City.
- Other Salt Lake City facility activities include manufacturing of electric cable harnesses and electric panel subassemblies.
- Stadler's new railcar manufacturing facility construction continues on schedule and consistent to support EMU manufacturing activities.
- PTC technical and commercial discussions are progressing and the no-cost change order to implement Interoperable Electronic Train Management System (I-ETMS) is in development.
- EMU design coordination discussions continue with representatives from Caltrain Operations and Maintenance, Caltrain Public Outreach, the FRA, the FTA PMOC, Safety, QA, and PCEP Program Scheduling.
- The PCEP team continues to address systemwide interface issues involving the emerging EMU design, existing Caltrain wayside infrastructure, Electrification Project designs and the Caltrain PTC Program.
- Caltrain and FRA representatives discussed several aspects of the EMUs and FRA compliance. Caltrain is currently evaluating options and possible impacts.

- Truck assembly Final Design Review conducted.
- Continue finalizing car and system designs.
- Continue with proof of design testing of key systems.
- Continue system level first article inspections.

- Provide in-plant QA oversight of Stadler manufacturing facility in Salt Lake City.
- Finalize PTC change order.
- Continue work with FRA on EMU compliance issues.

# 4.2. Centralized Equipment Maintenance and Operations Facility Modifications

The CEMOF Upgrade project will provide work areas for performing maintenance on the new EMUs.

# **Activity This Month**

 Issue amendments to Invitation for Bid to address prospective bidder comments/questions.

# **Activity Next Month**

• Issue revised bid due date (11/9/18).

# 5.0 SAFETY

Safety and Security requirements and plans are necessary to comply with applicable laws and regulations related to safety, security, and emergency response activities. Safety staff coordinates with contractors to review and plan the implementation of contract program safety requirements. Safety project coordination meetings continue to be conducted on a monthly basis to promote a clear understanding of project safety requirements as defined in contract provisions and program safety documents.

# **Activity This Month**

- Developed a draft electrification OCS Safety Awareness presentation to support contractor staff and emergency responders' awareness of the OCS potential hazards and safety procedures.
- Co-chaired the monthly PCEP Safety and Security Certification and Fire/Life Safety Committee meetings.
- Developed a two-week look ahead of the type of construction activities along the Caltrain alignment to be issued to local emergency responder jurisdictions participating in the Fire/Life Safety Committee.
- Project staff provided input and continued its participation in the BBII monthly "All Hands" contractor workforce safety meetings. Project incidents continue to be reviewed with project staff to reinforce the application of recommended safety mitigation measures.
- Continued to provide input and oversight of the contractor SSWP safety provisions and ongoing safety construction oversight and inspections.
- Provided inspection of ongoing contractor field activities and conducted site visits in preparation of new construction activities.
- Participated in weekly project coordination meetings with the contractor to review open issues and recommended action items.
- Reinforced the contractor equipment inspection program including the application
  of work equipment inspection stickers as a result of the increase of new contractor
  equipment being deployed for the project.
- Provided safety oversight with the initiation of the tunnel project contract work.
   Attended weekly project coordination meetings and reviewed and commented on contractor submittals.

- Monthly safety communication meetings continue to be scheduled for the Project Safety and Security Certification Committee, Fire/Life Safety Committee, and other project-related contractor and JPB safety meetings to discuss safety priorities.
- Continue focus on performing site safety inspections on the OCS foundation, pole installations, potholing, and tree trimming field work to assess safety work practices and identify additional opportunities for improvement. Conduct contractor equipment inspections.
- Meet with the PCEP contractors, JPB safety, and Transit America Services, Inc. (TASI) to identify opportunities to further improve project safety performance and continue to reinforce lessons learned safety mitigation recommendations resulting from prior project incidents.

# Peninsula Corridor Electrification Project

# **Monthly Progress Report**

- Continue to provide safety and security oversight of the weekend shutdowns for Tunnel Project contract activities.
- Participate in the System Integration Committee and Rail Activation Committee meetings.

# 6.0 QUALITY ASSURANCE

The Quality Assurance (QA) staff performs technical reviews for planning, implementing, evaluating, and maintaining an effective program to verify that all equipment, structures, components, systems, and facilities are designed, procured, constructed, installed, and maintained in accordance with established criteria and applicable codes and standards throughout the design, construction, startup and commissioning of the PCEP.

# **Activity This Month**

- Staff meetings with BBII QA/Quality Control (QC) management representatives continue weekly.
- Continued review of BBII-generated Nonconformance Reports (NCR) and Construction Discrepancy Reports for proper discrepancy condition, cause, disposition, corrective and preventive action and verification of closure.
- Continued review and approval of Design Variance Requests for BBII and PGH Wong for QA/QC and inspection issues/concerns.
- Continued review of BBII QC Inspectors Daily Reports, Construction QC Reports and Surveillance Reports for work scope, performance of required duties, adequacy, non-conformances, test/inspection results, follow-up on unresolved issues, and preciseness.
- Continued review of BBII Material Receipt Reports, Certificates of Conformance, Certified Tests Reports, and Certificates of Analysis to ensure delivered project materials conform to specifications, and that contractually required quality and test support documents are adequate and reflect concise conditions per the purchase order requirements.
- Regularly scheduled design reviews and surveillances began on project design packages and will continue through summer 2019.
- Continued review of Stadler QA activities including: NCR review, Inspection Exception Reports, Car History Reports, and Weekly Status Reports.

Table 6-1 below provides details on the status of audits performed through the reporting period.

**Table 6-1 Quality Assurance Audit Summary** 

Quality Assurance Activity	This Reporting Period	Total to Date				
Audits Conducted	0	76				
Audit Findings						
Audit Findings Issued	0	53				
Audit Findings Open	0	0				
Audit Findings Closed	0	53				
No	Non-Conformances					
Non-Conformances Issued	0	8				
Non-Conformances Open	0	0				
Non-Conformances Closed	0	8				

- Three design package audits are planned of following BBII QA activities: quality audits, quality records, and training.
- FTA/PMOC will be auditing all of the PCEP QA activities.

# 7.0 SCHEDULE

The current Master Program Schedule (MPS) reflects a Revenue Service Date (RSD) of December 2021, without adjustment for contingency. This is consistent with the revised baseline established in November 2017. With the addition of approximately five months of contingency to account for potential risk to the project, the RSD is anticipated as April 2022. Due to FTA contingency requirements, an FFGA RSD will also be tracked. This date is forecast as August 22, 2022 and represents the final milestone in the Program Plan.

The program critical path runs through PG&E design and construction to provide permanent power, and concludes with pre-revenue testing. The near-critical path runs through manufacturing and testing of EMU trainsets. Additionally, energized testing of Traction Power Substation #1 and final integrated testing have been added to the near-critical path.

Shown below, Table 7-1 indicates major milestone dates for the MPS. Items listed in Table 7-2 reflect the critical path activities/milestones for the PCEP. Table 7-3 lists near-critical activities on the horizon.

# **Notable Variances**

BBII is currently reporting an overall delay to substantial completion, including the intermediate milestone of Segment 4/Test Track (first eight miles of electrification) completion. The BBII schedule needs to be updated to reflect a modified approach to contract completion. In the meantime, the JPB schedule has been updated to reflect a potential planned approach, and as a result, the completion date of the Segment 4 testing is five months earlier than presented in the BBII schedule. JPB continues to work with BBII to get an updated progress schedule.

**Table 7-1 Schedule Status** 

Milestones	Program Plan	Progress Schedule (October 2018) <sup>1</sup>
Segment 4 Completion to Begin Vehicle Testing	11/21/2019	02/05/2020 <sup>2</sup>
Arrival of First Vehicle at JPB	07/29/2019	07/15/2019
Electrification Substantial Completion	08/10/2020	06/23/2021
PG&E Final Design and Construction to provide Permanent Power Complete	09/09/2021	09/09/2021
Start Pre-Revenue Testing	09/10/2021	09/10/2021
RSD (w/o Risk Contingency)	12/09/2021	12/09/2021
RSD (w/ Risk Contingency)	04/22/2022	04/22/2022
FFGA RSD	08/22/2022	08/22/2022

Note:

<sup>2</sup> See "Notable Variances" above for explanation on date shift.

<sup>&</sup>lt;sup>1.</sup> Dates may shift slightly as the update of this month's Progress Schedule is still in progress.

**Table 7-2 Critical Path Summary** 

Activity	Start	Finish
PG&E Final Design and Construction to provide Permanent Power	April 2016	09/09/2021
Pre-Revenue Testing	09/10/2021	12/09/2021
RSD w/out Risk Contingency <sup>1</sup>	12/09/2021	12/09/2021
RSD w/ Risk Contingency <sup>1</sup>	04/22/2022	04/22/2022

Note:

Table 7-3 Near-Term, Near-Critical with Less Than Three Months of Float

Work Breakdown Structure	Activity	Responsibility
Vehicles	EMU Manufacturing and Testing	Project Delivery
Electrification	TPS-1 Energized Testing and Integrated Testing	Project Delivery

<sup>&</sup>lt;sup>1.</sup> Milestone activity.

# 8.0 BUDGET AND EXPENDITURES

The summary of overall budget and expenditure status for the PCEP is shown in the following tables. Table 8-1 reflects the Electrification budget, Table 8-2 reflects the EMU budget, and Table 8-3 reflects the overall project budget.

**Table 8-1 Electrification Budget & Expenditure Status** 

Description of Work	Budget	Current Budget	Cost This Month	Cost To Date	Estimate To Complete	Estimate At Completion	
	(A)	(B) <sup>1</sup>	(C) <sup>2</sup>	(D) <sup>3</sup>	(E)	(F) = (D) + (E)	
ELECTRIFICATION							
Electrification (4)	\$696,610,558	\$711,994,352	\$9,455,971	\$260,769,075	\$451,225,277	\$711,994,352	
SCADA	\$0	\$3,446,917	\$38,566	\$1,934,371	\$1,512,546	\$3,446,917	
Tunnel Modifications	\$11,029,649	\$25,815,935	\$4,223,303	\$7,127,996	\$18,687,939	\$25,815,935	
Real Estate	\$28,503,369	\$28,503,369	\$763,937	\$16,078,755	\$12,424,614	\$28,503,369	
Private Utilities	\$63,515,298	\$94,051,380	\$807,290	\$28,764,827	\$65,286,553	\$94,051,380	
Management Oversight (5)	\$141,506,257	\$140,287,524	\$1,855,747	\$97,244,607	\$43,042,916	\$140,287,524	
Executive Management	\$7,452,866	\$6,214,226	\$149,681	\$5,439,480	\$774,746	\$6,214,226	
Planning	\$7,281,997	\$7,281,997	\$94,603	\$5,453,699	\$1,828,298	\$7,281,997	
Community Relations	\$2,789,663	\$2,789,663	\$19,258	\$1,305,430	\$1,484,233	\$2,789,663	
Safety & Security	\$2,421,783	\$2,421,783	\$71,382	\$1,744,046	\$677,736	\$2,421,783	
Project Management Services	\$19,807,994	\$19,807,994	\$90,229	\$10,071,200	\$9,736,794	\$19,807,994	
Engineering & Construction	\$11,805,793	\$11,805,793	\$232,092	\$5,260,231	\$6,545,562	\$11,805,793	
Electrification Eng & Mgmt	\$50,461,707	\$50,461,707	\$901,180	\$31,271,211	\$19,190,496	\$50,461,707	
IT Support	\$312,080	\$331,987	\$9,276	\$363,133	(\$31,146)	\$331,987	
Operations Support	\$1,445,867	\$1,445,867	\$44,871	\$981,725	\$464,142	\$1,445,867	
General Support	\$4,166,577	\$4,166,577	\$104,404	\$3,466,538	\$700,039	\$4,166,577	
Budget / Grants / Finance	\$1,229,345	\$1,229,345	\$43,128	\$997,501	\$231,843	\$1,229,345	
Legal	\$2,445,646	\$2,445,646	\$32,105	\$3,158,122	(\$712,476)	\$2,445,646	
Other Direct Costs	\$5,177,060	\$5,177,060	\$63,540	\$3,024,413	\$2,152,647	\$5,177,060	
Prior Costs 2002 - 2013	\$24,707,878	\$24,707,878	\$0	\$24,707,878	\$0	\$24,707,878	
TASI Support	\$55,275,084	\$55,275,084	\$841,698	\$15,053,979	\$40,221,104	\$55,275,084	
Insurance	\$3,500,000	\$4,305,769	\$0	\$3,430,769	\$875,000	\$4,305,769	
Environmental Mitigations	\$15,798,320	\$14,972,644	\$0	\$712,000	\$14,260,644	\$14,972,644	
Required Projects	\$17,337,378	\$15,252,378	\$40,939	\$664,020	\$14,588,358	\$15,252,378	
Maintenance Training	\$1,021,808	\$1,021,808	\$0	\$0	\$1,021,808	\$1,021,808	
Finance Charges	\$5,056,838	\$5,056,838	\$104,974	\$2,703,545	\$2,353,293	\$5,056,838	
Contingency	\$276,970,649	\$216,141,210	\$0	\$0	\$167,775,217	\$167,775,217	
Forecasted Costs and Changes	\$0	\$0	\$0	\$0	\$48,365,993	\$48,365,993	
ELECTRIFICATION SUBTOTAL Notes regarding tables a	\$1,316,125,208	\$1,316,125,208	\$18,132,424	\$434,483,945	\$881,641,263	\$1,316,125,208	

Notes regarding tables above:

<sup>&</sup>lt;sup>1.</sup> "Current Budget" includes executed change orders and awarded contracts.

<sup>&</sup>lt;sup>2.</sup> Column C "Cost This Month" represents the cost of work performed this month.

<sup>3.</sup> Column D "Cost To Date" includes actuals (amount paid) and accruals (amount of work performed) to date.

<sup>&</sup>lt;sup>4.</sup> Cost To Date for "Electrification" includes 5% for Contractor's retention until authorization of retention release.

<sup>&</sup>lt;sup>5.</sup> The agency labor is actual through September 2018 and accrued for October 2018.

**Table 8-2 EMU Budget & Expenditure Status** 

Description of Work	Budget	Current Budget	Cost This Month		Estimate To Complete	Estimate At Completion
	(A)	(B) <sup>1</sup>	(C) <sup>2</sup>	(D) <sup>3</sup>	(E)	(F) = (D) + (E)
EMU	\$550,899,459	\$550,792,469	\$4,753,440	\$97,153,105	\$453,639,364	\$550,792,469
CEMOF Modifications	\$1,344,000	\$1,344,000	\$0	\$0	\$1,344,000	\$1,344,000
Management Oversight (4)	\$64,139,103	\$63,379,937	\$575,104	\$31,301,461	\$32,078,476	\$63,379,937
Executive Management	\$5,022,302	\$4,263,136	\$64,690	\$3,425,225	\$837,911	\$4,263,136
Community Relations	\$1,685,614	\$1,685,614	\$11,803	\$476,560	\$1,209,055	\$1,685,614
Safety & Security	\$556,067	\$556,067	\$8,343	\$381,126	\$174,942	\$556,067
Project Mgmt Services	\$13,275,280	\$13,275,280	\$55,301	\$6,615,960	\$6,659,321	\$13,275,280
Eng & Construction	\$89,113	\$89,113	\$0	\$23,817	\$65,296	\$89,113
EMU Eng & Mgmt	\$32,082,556	\$32,082,556	\$289,170	\$14,620,210	\$17,462,346	\$32,082,556
ITSupport	\$1,027,272	\$1,027,272	\$5,685	\$442,907	\$584,365	\$1,027,272
Operations Support	\$1,878,589	\$1,878,589	\$0	\$277,200	\$1,601,388	\$1,878,589
General Support	\$2,599,547	\$2,599,547	\$47,721	\$1,516,585	\$1,082,962	\$2,599,547
Budget / Grants / Finance	\$712,123	\$712,123	\$25,804	\$579,076	\$133,047	\$712,123
Legal	\$1,207,500	\$1,207,500	\$25,944	\$1,100,312	\$107,188	\$1,207,500
Other Direct Costs	\$4,003,139	\$4,003,139	\$40,643	\$1,842,484	\$2,160,655	\$4,003,139
TASI Support	\$2,740,000	\$2,740,000	\$0	\$0	\$2,740,000	\$2,740,000
Required Projects	\$4,500,000	\$4,500,000	\$0	\$270,000	\$4,230,000	\$4,500,000
Finance Charges	\$1,941,800	\$1,941,800	\$64,339	\$1,657,011	\$284,789	\$1,941,800
Contingency	\$38,562,962	\$39,429,118	\$0	\$0	\$38,493,118	\$38,493,118
Forecasted Costs and Changes	\$0	\$0	\$0	\$0	\$936,000	\$936,000
EMU SUBTOTAL	\$664,127,325	\$664,127,325	\$5,392,883	\$130,381,578	\$533,745,747	\$664,127,325

Notes regarding tables above:

**Table 8-3 PCEP Budget & Expenditure Status** 

Description of Work	Budget	Current Budget	Cost This Month	Cost To Date	Estimate To Complete	Estimate At Completion
	(A)	(B) <sup>1</sup>	(C) <sup>2</sup>	(D) <sup>3</sup>	(E)	(F) = (D) + (E)
Electrification Subtotal	\$1,316,125,208	\$1,316,125,208	\$18,132,424	\$434,483,945	\$881,641,263	\$1,316,125,208
EMU Subtotal	\$664,127,325	\$664,127,325	\$5,392,883	\$130,381,578	\$533,745,747	\$664,127,325
PCEP TOTAL	\$1,980,252,533	\$1,980,252,533	\$23,525,307	\$564,865,523	\$1,415,387,010	\$1,980,252,533

Notes regarding tables above:

Appendix D includes costs broken down by Standard Cost Code (SCC) format. This format is required for reporting of costs to the FTA. The overall project total in the SCC format is lower than the project costs in table 8-3. This is due to the exclusion of costs incurred prior to the project entering the Project Development phase.

<sup>&</sup>lt;sup>1.</sup> "Current Budget" includes executed change orders and awarded contracts.

<sup>&</sup>lt;sup>2.</sup> Column C "Cost This Month" represents the cost of work performed this month.

<sup>3.</sup> Column D "Cost To Date" includes actuals (amount paid) and accruals (amount of work performed) to date.

<sup>&</sup>lt;sup>4.</sup> The agency labor is actual through September 2018 and accrued for October 2018.

<sup>&</sup>lt;sup>1.</sup> Column B "Current Budget" includes executed change orders and awarded contracts.

<sup>&</sup>lt;sup>2.</sup> Column C "Cost This Month" represents the cost of work performed this month.

<sup>3.</sup> Column D "Cost To Date" includes actuals (amount paid) and accruals (amount of work performed) to date.

# 9.0 CHANGE MANAGEMENT

The change management process establishes a formal administrative work process associated with the initiation, documentation, coordination, review, approval and implementation of changes that occur during the design, construction or manufacturing of the PCEP. The change management process accounts for impacts of the changes and ensures prudent use of contingency.

Currently the four PCEP contracts are BBII, Stadler, Tunnel Modification and SCADA. Future PCEP contracts such as CEMOF Modifications will also follow the change management process.

A log of all executed change orders can be found in Appendix E.

# **Executed Contract Change Orders (CCO) This Month**

# **Electrification Contract**

Change Order Authority (5% of BBII Contract)			5% x \$696,610,558 = \$34,830,528		
Date	Change Number Description			CCO Amount	Change Order Authority Usage
	None			\$0	\$0
			Total	\$0	\$0

<sup>&</sup>lt;sup>1</sup> (When indicated) Change approved by the Board of Directors – not counted against the Executive Director's Change Order Authority.

# **EMU Contract**

Change Order Authority (5% of Stadier Contract)			$5\% \times $550,899,459 = $27,544,973$		
Date	Change Number	Description		CCO Amount	
10/29/2018	STA-056-CCO-012	Multiple Change Group 4		\$0	\$0
10/29/2018	STA-056-CCO-013	Wheelchair Lift Installation Redesign		\$228,400	\$228,400
			Total	\$228,400	\$228,400

<sup>1 (</sup>When indicated) Change approved by the Board of Directors – not counted against the Executive Director's Change Order Authority.

1 (When indicated) Change approved by the Board of Directors - not counted against the Executive Director's Change Order Authority.

# **SCADA Contract**

Change Order Authority (15% of ARINC Contract)			15% x \$3,446,917 = \$517,038		
Date	Change Number	Description		CCO Amount	Change Order Authority Usage
	None			\$0	\$0
			Total	\$0	\$0

# **Tunnel Modification Contract**

Change Order Authority (10% of ProVen Contract) <sup>2</sup>			10% x \$38,477,777 = \$3,847,778		
Date	Change Number	Description		CCO Amount	Change Order Authority Usage
	None			\$0	\$0
			Total	\$0	\$0

<sup>(</sup>When indicated) Change approved by the Board of Directors – not counted against the Executive Director's Change Order Authority.

<sup>2</sup> Tunnel modification contract (\$38,477,777) includes: Notching (\$25,281,170) and Drainage (\$13,196,607).



# 10.0 FUNDING

Figure 10-1 depicts a summary of the funding plan for the PCEP. It provides a breakdown of the funding partners as well as the allocated funds. As previously noted, the JPB received approval of the FFGA from the FTA in May 2017. The Agreement provides the project with a commitment of \$647 million in federal funding. As previously reported, the FTA released the Fiscal Year 2018 apportionments, which includes the \$100 million in Core Capacity funding. These funds were successfully awarded to the project in September. Additionally, the MTC has programmed \$73 million of its commitment of FTA formula funds to the project. The JPB is working with FTA region IX staff to ensure the formula funds are made available to the project.

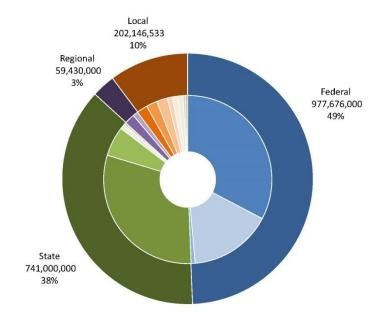


Figure 10-1 Funding Plan



#### Notes

<sup>\*</sup>Includes necessary fund transfer with SMCTA

<sup>\*\*</sup>Includes \$4M CMAQ Transfer considered part of SF local contribution



# 11.0 RISK MANAGEMENT

The risk management process is conducted in an iterative fashion throughout the life of the project. During this process, new risks are identified, other risks are resolved or managed, and potential impacts and severity modified based on the current situation. The Risk Management team's progress report includes a summary on the effectiveness of the Risk Management Plan, any unanticipated effects, and any correction needed to handle the risk appropriately.

The Risk Management team meets monthly to identify risks and corresponding mitigation measures. Each risk is graded based on the potential cost and schedule impacts they could have on the project. This collection of risks has the greatest potential to affect the outcome of the project and consequently is monitored most closely. For each of the noted risks, as well as for all risks on the risk register, mitigation measures have been identified and are being implemented. Progress in mitigating these risks is confirmed at monthly risk assessment meetings attended by project team management and through continuous monitoring of the Risk Management Lead.

The team has identified the following items as top risks for the project (see Appendix F for the complete Risk Table):

- 1. BBII may be unable to develop grade crossing modifications that meet regulatory requirements prior to scheduled testing and commissioning of the system.
- 2. A complex and diverse collection of major program elements and current Caltrain capital projects may not be successfully integrated with existing operations and infrastructure.
- 3. Potential that modifications to the PTC database and signal software are not completed in time for cutover and testing.
- 4. Track access may not meet expectations contributing to a prolonged construction schedule.
- Collaboration across multiple disciplines to develop a customized rail activation
  program may fail to comprehensively address the full scope of issues required to
  operate and maintain an electrified railroad and decommission the current diesel
  fleet.
- 6. BBII may be unable to get permits required by jurisdictions for construction in a timely manner.
- 7. Cost and schedule of Stadler contract could increase as a result of the change in PTC system. Delay of PTC may delay acceptance of EMUs.

# **Activity This Month**

- Updates were made to risk descriptions, effects, and mitigations based upon weekly input from risk owners. Monthly cycle of risk updating was completed based on schedules established in the Risk Identification and Mitigation Plan.
- Risk retirement dates were updated based upon revisions to the project schedule and input from risk owners.
- Continued weekly monitoring of risk mitigation actions and publishing of the risk register.

- The Risk Management team attended Project Delivery, Electrification, and Systems Integration meetings to monitor developments associated with risks and to identify new risks.
- Conducted monthly Risk Assessment Committee meeting.

Figures 11-1 and 11-2 show the risks identified for the program. Risks are categorized as top risk, upcoming risk, and all other risks. The categories are based on a rating scale composed of schedule and cost factors. Top risks are considered to have a significantly higher than average risk grade. Upcoming risks are risks for which mitigating action must be taken within 60 days. All other risks are risks not falling into other categories.

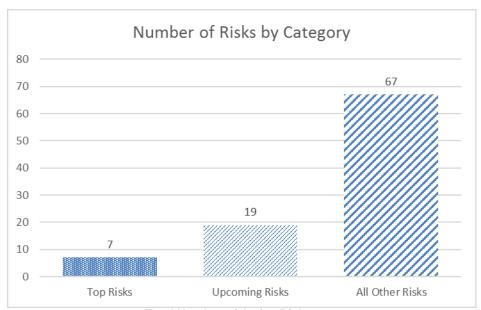


Figure 11-1 Monthly Status of Risks

Total Number of Active Risks = 93

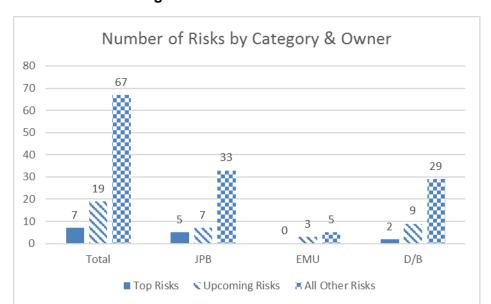



Figure 11-2 Risk Classification

Total Number of Active Risks = 93

- Conduct weekly monitoring of risk mitigation actions and continue publishing risk register.
- Update risk descriptions, effects, mitigations and retirement dates based on weekly monitoring and attendance at key project meetings.
- Continue coordination with contractor on Contractor Risk Management Program.
- Conduct Risk Assessment Committee meeting.
- Develop format for internal risk refresh and schedule workshops.



#### 12.0 ENVIRONMENTAL

#### 12.1. Permits

The PCEP has obtained the required environmental permits from the following agencies/federal regulations: Section 106 of the National Historic Preservation Act of 1966 (NHPA), Section 7 of the Endangered Species Act (ESA), United States Army Corps of Engineers, San Francisco Bay Regional Water Quality Control Board (SFWQCB), the California Department of Fish and Wildlife, and the San Francisco Bay Conservation Development Commission.

#### **Activity This Month**

None

#### **Activity Next Month**

None

#### 12.2. Mitigation Monitoring and Reporting Program (MMRP)

The California Environmental Quality Act (CEQA) requires that a Lead Agency establish a program to monitor and report on mitigation measures that it has adopted as part of the environmental review process. The PCEP team has prepared a MMRP to ensure that mitigation measures identified in the PCEP Environmental Impact Report are fully implemented during project implementation. PCEP will implement the mitigation measures through its own actions, those of the DB contractor and actions taken in cooperation with other agencies and entities. The status of each mitigation measure in the MMRP is included in Appendix G.

#### **Activity This Month**

- Environmental compliance monitors were present during project activities (OCS pole foundation installation, OCS pole setting, potholing for utility location, ductbank installation, tree trimming/removal, staging area development, conduit installation, concrete and asphalt demolition, installation of OCS bridge attachments, directional boring under tracks, etc.) occurring in areas that required monitoring. The monitoring was conducted in accordance with measures in the MMRP in an effort to minimize potential impacts on sensitive environmental resources.
- Tree trimming and removal in Segments 2, 3, and 4.
- Noise and vibration monitoring also occurred during project activities, and nonhazardous soil was removed from the right of way (ROW).
- Environmentally Sensitive Area (ESA) staking and/or fencing occurred to delineate
  jurisdictional waterways and other potentially sensitive areas that should be
  avoided during upcoming construction activities, and wildlife exclusion fencing
  installation and monitoring occurred adjacent to portions of the alignment
  designated for wildlife exclusion fencing.

#### **Monthly Progress Report**

 Silt fencing installation occurred at equipment staging areas and duct bank installation and structural concrete placement were completed at the TPS-2 site in accordance with the project-specific Stormwater Pollution Prevention Plan.

- Environmental compliance monitors will continue to monitor project activities
  occurring in areas that require monitoring in an effort to minimize potential impacts
  on sensitive environmental resources in accordance with the MMRP. In the month
  of October, this will include environmental compliance monitoring of construction
  activity at the portals of Tunnels 3 and 4.
- Noise and vibration monitoring of project activities will continue to occur and nonhazardous soil will continue to be removed.
- Tree trimming and removal will continue in Segments 2, 3, and 4.
- Biological surveyors will continue to conduct pre-construction surveys for sensitive wildlife species ahead of project activities.
- Silt fencing installation will continue.
- ESA staking will continue to occur to delineate jurisdictional waterways and other
  potentially sensitive areas that should be avoided during upcoming project
  activities.
- Wildlife exclusion fencing will continue to be installed prior to upcoming construction activities adjacent to potentially suitable habitat for sensitive wildlife species.

#### 13.0 UTILITY RELOCATION

Implementation of the PCEP requires relocation or rerouting of both public and private utility lines and/or facilities. Utility relocation will require coordination with many entities, including regulatory agencies, public safety agencies, federal, state, and local government agencies, private and public utilities, and other transportation agencies and companies. This section describes the progress specific to the utility relocation process.

#### **Activity This Month**

- Continued work with all utilities on review of overhead utility line relocations based on the current design.
- Continued individual coordination with utility companies on relocation plans and schedule for incorporation with Master Program Schedule.
- Continued coordination work with communications utilities on review of relocation design.
- Continued to work with Verizon on relocation of aerial fiber, including identification
  of potential temporary relocation requirements. Relocation for the corridor is
  scheduled to be completed by the end of 2018. Communication data have been
  removed from sections of the line as reported by Verizon and removal of the fiber
  is planned for December.
- Continued to work on relocation design review for PG&E and coordinate with PG&E on permitting and work planning.
- Continued coordination of relocation by communication cable owners such as AT&T and Comcast.
- Continued PG&E relocations in Segments 2 and 4.
- Continued to perform verifications for relocated PG&E facilities.
- Began weekly utility coordination meeting to discuss overall status and areas of potential concern from the utilities.

- Continue to coordinate with utility owners on the next steps of relocations, including support of any required design information.
- Update the relocation schedule as information becomes available from the utility owners.
- Continue review of relocation design from PG&E and communications companies and coordinate with PG&E on permitting and work planning for relocations.
- Continue PG&E and communication relocations in Segments 2 and 4.
- Continue monthly and weekly utility meeting with utility owners.
- Continue coordination and scheduling with Verizon on relocation of aerial fiber.



#### 14.0 REAL ESTATE

The PCEP requires the acquisition of a limited amount of real estate. In general, Caltrain uses existing ROW for the PCEP, but in certain locations, will need to acquire small portions of additional real estate to expand the Right of Way (ROW) to accommodate installation of OCS supports (fee acquisitions or railroad easements) and associated Electrical Safety Zones (easements). There are two larger full acquisition areas required for wayside facilitates. The PCEP Real Estate team manages the acquisition of all property rights. Caltrain does not need to acquire real estate to complete the EMU procurement portion of the PCEP.

#### **Activity This Month**

- Appraisal was completed for Segment 1 parcel.
- Staff furthered pre-acquisition discussions for parcels in Segment 1.
- Staff continued to work with BBII to identify potential new property acquisitions.
- Received FTA approval for an administrative settlement in Segment 3.
- Finalized the appraisal map for one new parcel.
- Two parcel acquisitions closed escrow.

- Negotiations for all outstanding offers will continue.
- Design will continue on one parcel in Segment 3 on design hold with the hope of finalizing design.
- Staff will continue to work with PG&E and Central Concrete as design progresses.
- Staff will continue to assist Title Co. to close existing parcels in escrow.
- Staff will continue to oversee legal efforts for parcels in condemnation.

### **Monthly Progress Report**

Table 14-1 below provides a brief summary of the Real Estate acquisition overview for the project.

**Table 14-1 Real Estate Acquisition Overview** 

Segment				Offers Accepted	Acquisition Status		
		No. of Appraisals Completed			Escrow Closed	Eminent Domain Action Filed	Parcel Possession*
Segment 1	7***	0	0	0	0	0	0
Segment 2	27	26	25	22	21	3	25
Segment 3	10	9	8	5	6	0	6
Segment 4	8	8	8**	1	0	1	2
Additional Parcels*	4	0	0	0	0	0	0
Total	56	43	41	28	27	4	33

Note:

During design development, the real estate requirements may adjust to accommodate design refinements. Parcel requirements will adjust accordingly. The table in this report reflects the current property needs for the Project. \*Possession obtained either through acquisition of parcel, possession date in contract or Order for Possession through condemnation action.

<sup>\*\*</sup>PG&E covers 4 parcels.

<sup>\*\*\*</sup>Covers one ownership.

#### 15.0 THIRD PARTY AGREEMENTS

Third-party coordination is necessary for work impacting public infrastructure, utilities, ROW acquisitions, and others. Table 15-1 below outlines the status of necessary agreements for the PCEP.

**Table 15-1 Third-Party Agreement Status** 

Туре	Agreement	Third-Party	Status
		City & County of San Francisco	Executed
		City of Brisbane	Executed
		City of South San Francisco	Executed
		City of San Bruno	
		City of Millbrae	Executed
		City of Burlingame	Executed
		City of San Mateo	Executed
		City of Belmont	Executed
		City of San Carlos	Executed
	Construction & Maintenance	City of Redwood City	Executed
Governmental	iviairiteriarice	City of Atherton	In Process
Jurisdictions		County of San Mateo	Executed
		City of Menlo Park	Executed
		City of Palo Alto	In Process
		City of Mountain View	Executed
		City of Sunnyvale	Executed
		City of Santa Clara	Executed
		County of Santa Clara	Executed
		City of San Jose	Executed
		San Francisco	In Process
	Condemnation Authority	San Mateo	Executed
		Santa Clara	Executed
Utilities	Infrastructure	PG&E	Executed
	Operating Rules	CPUC	Executed
	Construction & Maintenance	Bay Area Rapid Transit	Executed <sup>2</sup>
Transportation	Construction & Maintenance	California Dept. of Transportation (Caltrans)	Not needed <sup>3</sup>
& Railroad	Trackage Rights	UPRR	Executed <sup>2</sup>

Notes regarding table above:

<sup>1.</sup> Agreements memorialize the parties' consultation and cooperation, designate respective rights and obligations and ensure cooperation between the JPB and the 17 cities and three counties along the Caltrain ROW and within the PCEP limits in connection with the designand construction of the PCEP.

Utilizing existing agreements.

<sup>3.</sup> Caltrans Peer Process utilized. Formal agreement not needed.



#### 16.0 GOVERNMENT AND COMMUNITY AFFAIRS

The Community Relations and Outreach team coordinates all issues with all jurisdictions, partner agencies, government organizations, businesses, labor organizations, local agencies, residents, community members, other interested parties, and the media. In addition, the team oversees the BBII's effectiveness in implementing its Public Involvement Program. The following PCEP-related external affairs meetings took place this month:

#### **Presentations/Meetings**

- San Mateo Community Meeting
- San Francisco Station Outreach
- San Jose Station Outreach
- Redwood City Station Outreach

#### Third Party/Stakeholder Actions

- Issued for Construction OCS Foundation and Pole Layouts Atherton
- Issued for Construction OCS Foundation and Pole Layouts Belmont



## 17.0 DISADVANTAGED BUSINESS ENTERPRISE (DBE) PARTICIPATION AND LABOR STATISTICS

BBII proposed that 5.2% of the total DB contract value (\$36,223,749) would be subcontracted to DBEs. As expressed in Figure 17-1 below, to date:

\$13,153,232 has been paid to DBE subcontractors.

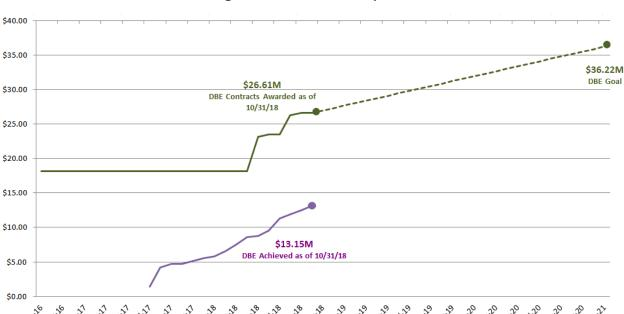


Figure 17-1 DBE Participation

In order to reach the 5.2% DBE participation goal, BBII has proposed the following key actions:

"In the month of November, 2018, we continue to anticipate increasing our DBE commitments to firms who we are currently negotiating pricing on proposed work or Professional Services Agreements. We also anticipate that the existing project work will increase resulting in expanded work for current DBE subcontractors."



#### **18.0 PROCUREMENT**

Invitation for Bid (IFB)/Request for Qualifications (RFQ)/ Request for Proposals (RFP) Issued this Month:

None

Bids, Proposals, Quotes in Response to IFB/RFQ/RFP Received this Month:

Bids received for CEMOF

#### **Contract Awards this Month:**

- RFP 18-J-P-114 Special Inspection & Testing Services
- IFB 18-J-C-070 Tunnel Modifications OCS Option

#### Work Directive (WD)/Purchase Order (PO) Awards & Amendments this Month:

Multiple WDs & POs issued to support the program needs

#### In Process IFB/RFQ/RFP/Contract Amendments:

None

#### **Upcoming Contract Awards:**

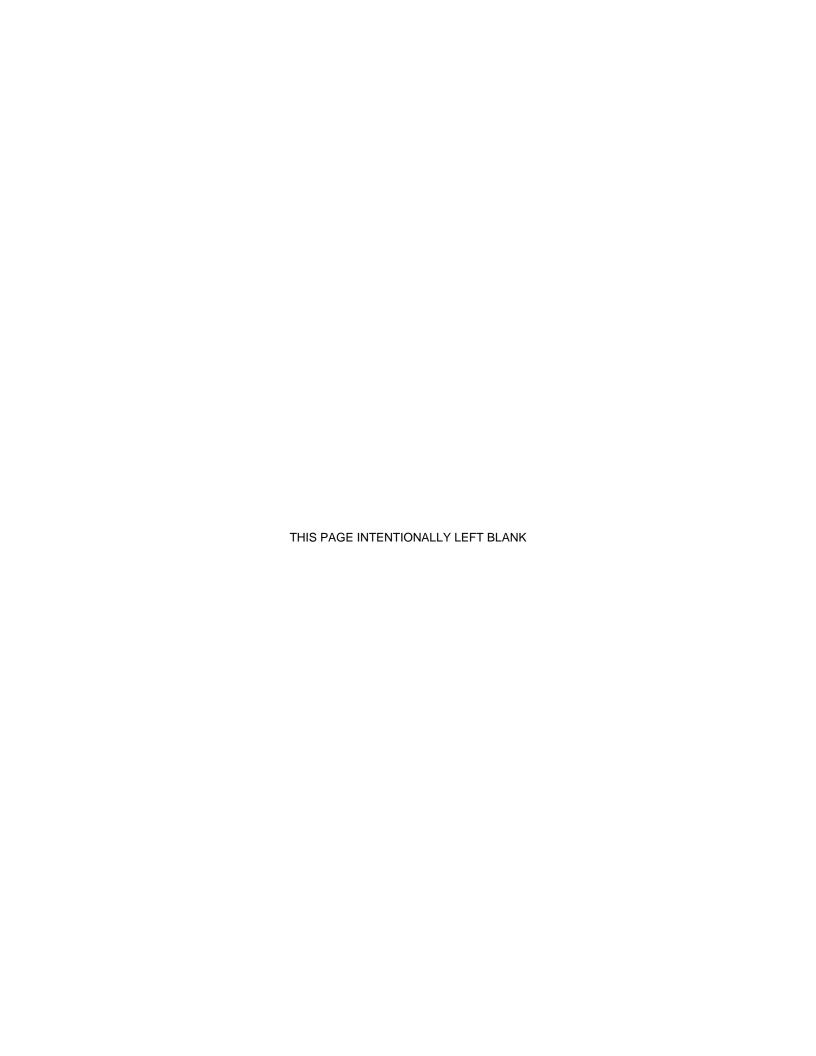
- RFP 18-J-P-115 On-Call Construction Management Services for PCEP
- RFP 18-J-P-072 On-Call Safety & Security Services for PCEP
- IFB 18-J-C-071 CEMOF Facility Modifications for PCEP

#### **Upcoming IFB/RFQ/RFP to be Issued:**

RFQ – Manlifts

#### **Existing Contracts Amendments Issued:**

None



#### 19.0 TIMELINE OF MAJOR PROJECT ACCOMPLISHMENTS

Below is a timeline showing major project accomplishments from 2001 to 2017:


<b>Date</b> 2001	Milestone  Began federal National Environmental Policy Act (NEPA) Environmental Assessment (EA) / state EIR clearance process
2002	Conceptual Design completed
2004	Draft NEPA EA/EIR
2008	35% design complete
2009	Final NEPA EA/EIR and Finding of No Significant Impact (FONSI)
2014	RFQ for electrification RFI for EMU
2015	JPB approves final CEQA EIR  JPB approves issuance of RFP for electrification  JPB approves issuance of RFP for EMU  Receipt of proposal for electrification  FTA approval of Core Capacity Project Development
2016	JPB approves EIR Addendum #1: PS-7 FTA re-evaluation of 2009 FONSI Receipt of electrification best and final offers Receipt of EMU proposal Application for entry to engineering to FTA Completed the EMU Buy America Pre-Award Audit and Certification Negotiations completed with Stadler for EMU vehicles Negotiations completed with BBII, the apparent best-value electrification firm JPB approves contract award (LNTP) to BBII JPB approves contract award (LNTP) to Stadler FTA approval of entry into engineering for the Core Capacity Program Application for FFGA
2017	FTA finalized the FFGA for \$647 million in Core Capacity funding, met all regulatory requirements including end of Congressional Review Period (February)  FTA FFGA executed, committing \$647 million to the project (May)  JPB approves \$1.98 billion budget for PCEP (June)  Issued NTP for EMUs to Stadler (June 1)  Issued NTP for electrification contract to BBII (June 19)  Construction began (August)  EMU manufacturing began (October)  Issued NTP for SCADA to Rockwell Collins (ARINC) (October)  Issued NTP for CEMOF Facility Upgrades to HNTB (November)

Date	Milestone
2018	Completed all PG&E agreements
	JPB approves contract award to Mitsui for the purchase of electric locomotives and Amtrak for overhaul services, storage, acceptance testing, training, and shipment of locomotive to CEMOF
	JPB approves authorization for the Executive Director to negotiate final contract award to ProVen for tunnel modifications and track rehabilitation project
	JPB approves contract award (LNTP) to ProVen for tunnel modifications
	Issued NTP to ProVen for tunnel modifications (October)

October 31, 2018 Timeline 19-2

#### **APPENDICES**

Appendices October 31, 2018



Appendix A – Acronyms

Appendix A - Acronyms October 31, 2018



AIM	Advanced Information Management	EIR	Environmental Impact Report	
ARINC	Aeronautical Radio, Inc.	EOR	Engineer of Record	
BAAQMD	Bay Area Air Quality	EMU	Electric Multiple Unit	
DDU	Management District	ESA	<b>Endangered Species Act</b>	
BBII	Balfour Beatty Infrastructure, Inc.	ESA	Environmental Site Assessments	
CAISO	California Independent System Operator	FAI	First Article Inspection	
CalMod	Caltrain Modernization Program	FEIR	Final Environmental Impact Report	
Caltrans	California Department of	FNTP	Full Notice to Proceed	
CDFW	Transportation  California Department of	FFGA	Full Funding Grant Agreement	
CEMOF	Fish and Wildlife Centralized Equipment	FONSI	Finding of No Significant Impact	
	Maintenance and Operations Facility	FRA	Federal Railroad Administration	
CEQA	California Environmental Quality Act (State)	FTA	Federal Transit Administration	
CHSRA	California High-Speed Rail Authority	GO	General Order	
CIP	Capital Improvement Plan	HSR	High Speed Rail	
CPUC	California Public Utilities Commission	ICD	Interface Control Document	
СТС	Centralized Traffic Control	IFC	Issued for Construction	
DB	Design-Build	ITS	Intelligent Transportation System	
DBB	Design-Bid-Build	JPB	Peninsula Corridor Joint	
DBE	Disadvantaged Business Enterprise		Powers Board	
DEMP	•	LNTP	Limited Notice to Proceed	
	Design, Engineering, and Management Planning	MMRP	Mitigation, Monitoring, and Reporting Program	
EA	Environmental Assessment	MOU	Memorandum of Understanding	
EAC	Estimate at Completion		-	

MPS	Master Program Schedule	ROCS	Rail Operations Center	
NCR	Non Conformance Report	D.014/	System	
NEPA	National Environmental	ROW	Right of Way	
	Policy Act (Federal)	RRP	Railroad Protective Liability	
NHPA	National Historic Preservation Act	RSD	Revenue Service Date	
NMFS	National Marine Fisheries Service	RWP	Roadway Worker Protection	
NTP	Notice to Proceed	SamTrans	San Mateo County Transit	
ocs	Overhead Contact System		District	
PCEP	Peninsula Corridor Electrification Project	SCADA	Supervisory Control and Data Acquisition	
PCJPB	Peninsula Corridor Joint	SCC	Standard Cost Code	
1 001 B	Powers Board	SPUR	San Francisco Bay Area	
PG&E	Pacific Gas and Electric		Planning and Urban Research Association	
PHA	Preliminary Hazard Analysis	SFBCDC	San Francisco Bay Conservation Development Commission	
PMOC	Project Management Oversight Contractor	SFCTA		
	•		San Francisco County Transportation Authority	
PS	Paralleling Station	SFMTA	San Francisco Municipal Transportation Authority	
PTC	Positive Train Control			
QA	Quality Assurance	SFRWQCB	San Francisco Regional	
QC	Quality Control		Water Quality Control Board	
QMP	<b>Quality Management Plan</b>	SOGR	State of Good Repair	
QMS	Quality Management	SS	Switching Station	
	System		_	
RAMP	Real Estate Acquisition Management Plan	SSCP	Safety and Security Certification Plan	
RE	Real Estate	SSMP	Safety and Security Management Plan	
RFI	Request for Information	SSWP	Site Specific Work Plan	
RFP	Request for Proposals	TASI	Transit America Services	
RFQ	Request for Qualifications	<del>-</del>	Inc.	

To Be Determined **TBD** 

**TPS Traction Power Substation** 

**Threat and Vulnerability** TVA

Assessment

**UPRR Union Pacific Railroad** 

**United States Army Corp of USACE** 


**Engineers** 

**USFWS** U.S. Fish and Wildlife

Service

**VTA** 

Santa Clara Valley Transportation Authority



	Peninsula Corridor Electrification Project  Monthly Progress Report		
	Monthly Progress Report		
Appendix B – Fundin	g Partner Meetings		
Appoint D T diffair	g r armor weetings		




# Funding Partner Meeting Representatives Updated July 25, 2017

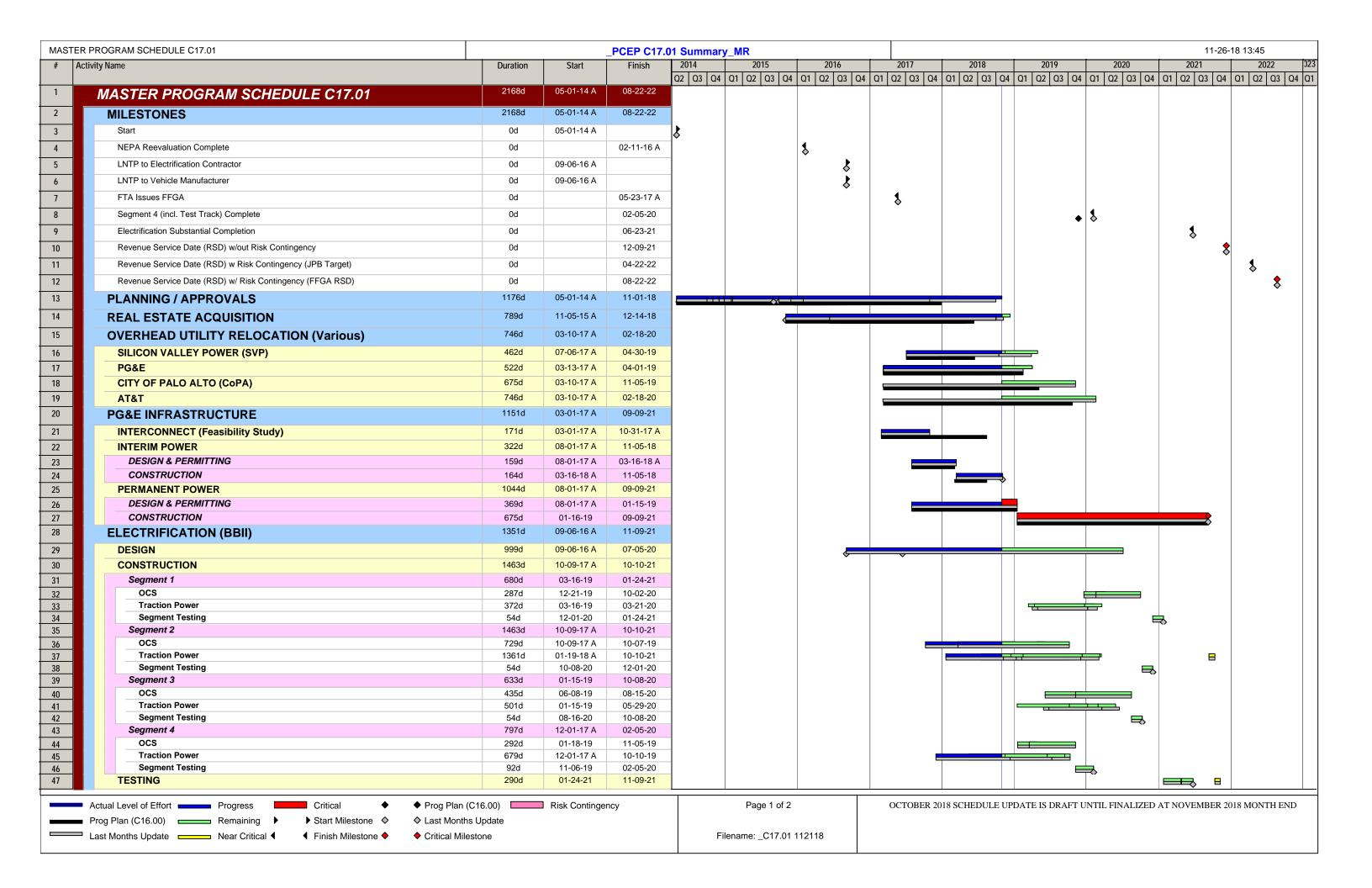
Agency	CHSRA	МТС	SFCTA/SFMTA/CCSF	SMCTA	VTA
FTA Quarterly Meeting	<ul> <li>Bruce Armistead</li> <li>Boris Lipkin</li> <li>Ian Ferrier (info only)</li> <li>Wai Siu (info only)</li> </ul>	<ul><li>Anne Richman</li><li>Glen Tepke</li></ul>	Luis Zurinaga	<ul><li>April Chan</li><li>Peter Skinner</li></ul>	Jim Lawson
Funding Partners Quarterly Meeting	Bruce Armistead     Boris Lipkin     John Popoff	Trish Stoops	Luis Zurinaga	April Chan     Peter Skinner	Krishna Davey
Funding Oversight (monthly)	Ben Tripousis     Kelly Doyle	<ul><li>Anne Richman</li><li>Glen Tepke</li><li>Kenneth Folan</li></ul>	<ul><li>Anna LaForte</li><li>Maria Lombardo</li><li>Luis Zurinaga</li><li>Monique Webster</li><li>Ariel Espiritu Santo</li></ul>	April Chan     Peter Skinner	Jim Lawson     Marcella Rensi     Michael Smith
Change Management Board (monthly)	Bruce Armistead     Boris Lipkin	Trish Stoops Kenneth Folan	Luis Zurinaga     Tilly Chang     (info only)	Joe Hurley	<ul> <li>Krishna Davey</li> <li>Jim Lawson</li> <li>Carol Lawson</li> <li>Nuria Fernandez (info only)</li> </ul>
Master Program Schedule Update (monthly)	Ian Ferrier     Wai Siu	Trish Stoops	Luis Zurinaga	Joe Hurley	Jim Lawson
Risk Assessment Committee (monthly)	Ian Ferrier     Wai Siu	Trish Stoops	Luis Zurinaga	Joe Hurley	Krishna Davey
PCEP Delivery Coordination Meeting (bi-weekly	lan Ferrier	Trish Stoops	Luis Zurinaga	Joe Hurley	Krishna Davey
Systems Integration Meeting (bi-weekly	Ian Ferrier     Wai Siu	Trish Stoops	Luis Zurinaga	Joe Hurley	Krishna Davey




Appendix C – Schedule

Appendix C – Schedule October 31, 2018







Appendix D – Standard Cost Codes

Appendix D – SCC October 31, 2018



		A I Bl	Constitution and	C17- D-1-	Follows to To Complete	Follows A.
		Approved Budget (A)	Cost This Month (B)	Cost To Date (C)	Estimate To Complete (D)	Estimate At Completion
Descrip	otion of Work	(A)	(6)	(C)	(0)	(E) = (C) + (D)
10 - GU	IDEWAY & TRACK ELEMENTS	\$27,781,170	\$3,947,857	\$6,850,017	\$21,031,153	\$27,881,170
	Guideway: At-grade semi-exclusive (allows cross-traffic)	\$2,500,000	\$0	\$0,030,017	\$2,600,000	\$2,600,000
	Guideway: Underground tunnel	\$25,281,170	\$3,947,857	\$6,850,017	\$18,431,152	\$25,281,170
	Allocated Contingency	\$0	\$0	\$0,030,017	\$0	\$0
	PPORT FACILITIES: YARDS, SHOPS, ADMIN. BLDGS	\$2,265,200	\$0	\$0	\$2,265,200	\$2,265,200
	Heavy Maintenance Facility	\$1,344,000	\$0	\$0	\$1,344,000	\$1,344,000
30.03	Allocated Contingency	\$421,200	\$0	\$0	\$421,200	\$421,200
30.05	Yard and Yard Track	\$500,000	\$0	\$0	\$500,000	\$500,000
40 - SIT	EWORK & SPECIAL CONDITIONS	\$267,064,916	\$2,179,785	\$82,475,082	\$199,516,298	\$281,991,380
	Demolition, Clearing, Earthwork	\$3,077,685	\$537,000	\$1,787,000	\$1,582,131	\$3,369,131
	Site Utilities, Utility Relocation	\$92,728,599	\$651,675	\$26,613,899	\$80,813,719	\$107,427,617
	Allocated Contingency	(\$0)	\$0	\$0	(\$0)	(\$0)
40.03	Haz. mat'l, contam'd soil removal/mitigation, ground water	ć2 200 000	ćo	ćo	ća 200 000	ća 200 000
40.04	treatments Environmental mitigation, e.g. wetlands, historic/archeologic,	\$2,200,000	\$0	\$0	\$2,200,000	\$2,200,000
40.04	parks	\$32,679,208	\$136,500	\$949,125	\$31,730,083	\$32,679,208
40.05	Site structures including retaining walls, sound walls	\$568,188	\$136,300	\$949,123	\$568,188	\$568,188
	Pedestrian / bike access and accommodation, landscaping	\$804,933	\$0	\$0		\$740,933
	Automobile, bus, van accessways including roads, parking lots	\$284,094	\$0	\$0	\$284,094	\$284,094
	Temporary Facilities and other indirect costs during construction	\$114,187,209	\$854,610	\$53,125,059	\$61,262,150	\$114,387,209
	Allocated Contingency	\$20,535,000	\$0	\$0	\$20,335,000	\$20,335,000
50 - SYS	STEMS	\$502,689,544	\$4,664,812	\$48,410,166	\$464,924,347	\$513,334,513
50.01	Train control and signals	\$96,789,149	\$219,947	\$4,912,413	\$94,571,255	\$99,483,668
50.01	Allocated Contingency	\$2,451,000	\$0	\$0	\$0	\$0
	Traffic signals and crossing protection	\$23,879,905	\$0	\$0	\$23,879,905	\$23,879,905
	Allocated Contingency	\$1,140,000	\$0	\$0	\$1,140,000	\$1,140,000
	Traction power supply: substations	\$70,984,821	\$1,338,047	\$12,199,917	\$58,834,905	\$71,034,821
	Allocated Contingency	\$28,150,860	\$0	\$0	\$28,100,860	\$28,100,860
	Traction power distribution: catenary and third rail	\$253,711,929	\$3,106,818	\$31,297,836	\$240,488,042	\$271,785,878
	Allocated Contingency  Communications	\$18,018,581	\$0 \$0	\$0 \$0	\$10,346,081	\$10,346,081
	Central Control	\$5,455,000 \$2,090,298	\$0	\$0	\$5,455,000 \$2,090,298	\$5,455,000 \$2,090,298
	Allocated Contingency	\$18,000	\$0	\$0	\$18,000	\$18,000
	W, LAND, EXISTING IMPROVEMENTS	\$35,675,084	\$763,937	\$13,960,526	\$21,714,558	\$35,675,084
	Purchase or lease of real estate	\$25,927,074	\$763,937	\$13,882,091	\$12,044,984	\$25,927,074
	Allocated Contingency	\$8,748,010	\$0	\$0	\$8,748,010	\$8,748,010
	Relocation of existing households and businesses	\$1,000,000	\$0	\$78,435	\$921,565	\$1,000,000
70 - VE	HICLES (96)	\$625,755,807	\$5,326,243	\$122,551,061	\$503,204,746	\$625,755,807
70.03	Commuter Rail	\$588,301,135	\$5,326,243	\$122,281,061	\$466,956,075	\$589,237,135
70.03	Allocated Contingency	\$10,550,740	\$0	\$0	\$9,614,740	\$9,614,740
70.06	Non-revenue vehicles	\$8,140,000	\$0	\$270,000	\$7,870,000	\$8,140,000
	Spare parts	\$18,763,931	\$0	\$0	\$18,763,931	\$18,763,931
	OFESSIONAL SERVICES (applies to Cats. 10-50)	\$328,451,444	\$6,473,361	\$236,676,516		\$332,987,914
	Project Development	\$130,350	\$0	\$280,180	(\$149,830)	\$130,350
	Engineering (not applicable to Small Starts)	\$185,495,676	\$4,255,288	\$174,221,961	\$15,896,304	\$190,118,266
	Allocated Contingency	\$435,919	\$0	\$0	\$349,800	\$349,800
	Project Management for Design and Construction	\$72,987,401	\$1,726,828	\$49,410,879	\$23,576,522	\$72,987,401
80.03 80.04	Allocated Contingency Construction Administration & Management	\$9,270,000 <b>\$22,557,063</b>	\$0 \$448,174	\$0 \$5,641,492	\$9,270,000 \$24,614,042	\$9,270,000 \$30,255,534
	Allocated Contingency	\$20,657,886	\$448,174 \$0	\$5,641,492 \$0	\$12,959,415	\$12,959,415
	Professional Liability and other Non-Construction Insurance	\$4,305,769	\$0	\$3,430,769		\$4,305,769
	Legal; Permits; Review Fees by other agencies, cities, etc.	\$6,341,599	\$40,665	\$3,673,890	\$2,667,709	\$6,341,599
	Allocated Contingency	\$556,000	\$0	\$0	\$556,000	\$556,000
	Surveys, Testing, Investigation, Inspection	\$3,287,824	\$2,405	\$17,344	\$3,270,480	\$3,287,824
80.08	Start up	\$1,797,957	\$0	\$0		\$1,797,957
80.08	Allocated Contingency	\$628,000	\$0	\$0	\$628,000	\$628,000
	al (10 - 80)	\$1,789,683,165	\$23,355,995	\$510,923,368		\$1,819,891,068
	ALLOCATED CONTINGENCY	\$133,989,131	\$0	\$0	. , ,	\$103,781,228
	al (10 - 90)	\$1,923,672,296	\$23,355,995	\$510,923,368		\$1,923,672,296
100 - FI	NANCE CHARGES	\$6,998,638 \$1,930,670,934	\$169,313 \$23,525,307	\$4,360,556 \$515,283,924		\$6,998,638 \$1,930,670,934
	roject Cost (10 - 100)					



	Peninsula Corridor Electrification Project  Monthly Progress Report
	Monthly Progress Report
Appendix E – Cha	ange Order Logs



## Change Order Logs

## **Electrification Contract**

Change Order Authority (5% of BBII Contract)				5% x \$696,610,558	= \$34,830,528
Date	Change Number	Description	CCO Amount	Change Order Authority Usage <sup>1</sup>	Remaining Authority
08/31/17	BBI-053-CCO-001	Track Access Delays Q4 2016	\$85,472	0.25%	\$34,745,056
02/28/18	BBI-053-CCO-003	Deletion of Signal Cable Meggering (Testing)	(\$800,000)	(2.30%)	\$35,545,056
02/21/18	BBI-053-CCO-004	Field Order for Differing Site Condition Work Performed on 6/19/17	\$59,965	0.17%	\$35,485,091
03/12/18	BBI-053-CCO-006	Track Access Delays for Calendar Quarter 1 2017	\$288,741	0.83%	\$35,196,350
04/24/18	BBI-053-CCO-002	Time Impact 01 Associated with Delayed NTP	\$9,702,667	$0.00\%^{2}$	-
04/24/18	BBI-053-CCO-008	2016 Incentives (Safety, Quality, and Public Outreach)	\$750,000	0.00%2	-
05/31/18	BBI-053-CCO-009	16th St. Grade Crossing Work Removal from BBII Contract	(\$685,198)	(1.97%)	\$35,881,548
05/31/18	BBI-053-CCO-012	2017 Incentives (Safety, Quality, and Public Outreach)	\$1,025,000	$0.00\%^{2}$	-
06/25/18	BBI-053-CCO-010	Pothole Change Of Shift	\$300,000	0.86%	\$35,581,548
06/25/18	BBI-053-CCO-013	Field Order for Signal Cable Relocation (FO# 31)	\$95,892	0.28%	\$35,485,656
06/25/18	BBI-053-CCO-015	TASI Pilot Transportation 2017	\$67,345	0.19%	\$35,418,311
06/26/18	BBI-053-CCO-005	Field Orders for Signal Cable Relocation (FO#s 26, 30)	\$191,836	0.55%	\$35,226,475
06/28/18	BBI-053-CCO-014	Field Orders for Signal Cable Relocation (FO-36 & FO-38)	\$145,694	0.42%	\$35,080,781
06/29/18	BBI-053-CCO-007	Track Access Delays for Calendar Quarter 2 2017	\$297,512	0.85%	\$34,783,269
06/29/18	BBI-053-CCO-011	Field Orders for Differing Site Condition (FO#s Partial 07A, 08-14)	\$181,013	0.52%	\$34,602,256
06/29/18	BBI-053-CCO-017	Field Order for NorCal Utility Potholing (FO# 27)	\$93,073	0.27%	\$34,509,183
06/29/18	BBI-053-CCO-018	Field Order for NorCal Utility Potholing (FO# 29)	\$76,197	0.22%	\$34,432,986
06/29/18	BBI-053-CCO-020	Field Orders for Differing Site Condition (FO#s 15-19)	\$118,364	0.34%	\$34,314,622
7/19/2018	BBI-053-CCO-019	Field Order for NorCal Utility Potholing (FO-032)	\$88,956	0.26 %	\$34,225,666
7/19/2018	BBI-053-CCO-021	As In-Service (AIS) Drawings for Segment 2 and 4 Signal Design (CN-009)	\$105,000	0.30 %	\$34,120,666
7/25/2018	BBI-053-CCO-022	CEMOF Yard Traction Power Feed (CN-008)	\$332,700	0.96 %	\$33,787,966
7/31/2018	BBI-053-CCO-028	Sonic Echo Impulse Testing	\$4,541	0.01 %	\$33,783,425
7/31/2018	BBI-053-CCO-026	TASI Pilot Transportation 2018 (CNC-0022)	\$50,409	0.14%	\$33,733,016
7/31/2018	BBI-053-CCO-027	Signal Cable Relocation (FOs-040 & 051)	\$196,114	0.56%	\$33,536,902
9/27/2018	BBI-053-CCO-030	Delete Spare 115k Disconnect Switches	(\$19,000)	(0.05)%	\$33,555,902
9/28/2018	BBI-053-CCO-031	Bldg A HVAC and FOB Card Reader Systems	\$76,500	0.22 %	\$33,479,402
9/28/2018	BBI-053-CCO-025A	Addition of Shunt Wire at Transverse Utility Crossing Locations - Design	\$925,000	2.66 %	\$32,554,402
9/28/2018	BBI-053-CCO-016A	UPRR MT-1 Pole Relocation - Design Changes	\$903,000	0.00%2	-
9/28/2018	BBI-053-CCO-024A	PG&E Utility Feed Connection to TPS#1 and TPS#2 (Design Only)	\$727,000	0.00%2	-
		Total	\$15,383,793	6.53 %	\$32,554,402

### Notes:

<sup>&</sup>lt;sup>1.</sup> When the threshold of 75% is reached, staff may return to the Board to request additional authority.

<sup>&</sup>lt;sup>2.</sup> Change approved by the Board of Directors – not counted against the Executive Director's Change Order Authority.

## **Monthly Progress Report**

### **EMU Contract**

Change Ord	er Authority (5% of Stac		5% x \$550,899,459	= \$27,544,973	
Date	Change Number	Description	CCO Amount	Change Order Authority Usage <sup>1</sup>	Remaining Authority
09/22/2017	STA-056-CCO 001	Contract General Specification and Special Provision Clean-up	\$0	0.00%2	-
10/27/2017	STA-056-CCO 002	Prototype Seats and Special Colors	\$55,000	0.20%	\$27,489,973
11/02/2017	STA-056-CCO 003	Car Level Water Tightness Test	\$0	0.00%2	-
12/05/2017	STA-056-CCO-004	Onboard Wheelchair Lift 800 Pound Capacity Provisions	\$848,000	3.08%	\$26,641,973
11/03/2017	STA-056-CCO 005	Design Progression (multiple)	\$0	0.00%2	-
12/12/2017	STA-056-CCO 006	Prototype Seats and Special Colors	(\$27,500)	(0.10%)	\$26,669,473
01/17/2018	STA-056-CCO 007	Multi-Color Destination Signs	\$130,760	0.47%	\$26,538,713
02/09/2018	STA-056-CCO-008	Adjustment to Delivery and LDs due to delayed FNTP	\$490,000	1.78%	\$26,048,713
02/12/2018	STA-056-CCO-009	Ship Cab Mock-up to Caltrain	\$53,400	0.19%	\$25,995,313
04/17/2018	STA-056-CCO-010	Onboard Wheelchair Lift Locations	(\$1,885,050)	(6.84%)	\$27,880,363
04/17/2018	STA-056-CCO-011	Multiple Change Group 3 and Scale Models	\$0	0.00%2	-
10/29/2018	STA-056-CCO-012	Multiple Change Group 4	\$0	0.00% <sup>2</sup>	-
10/29/2018	STA-056-CCO-013	Wheelchair Lift Installation Redesign	\$228,400	0.83%	\$27,651,963
		Total	(\$106,990)	(1.22%)	\$27,651,963

#### Notes:

### **SCADA Contract**

Change Order Authority (15% of ARINC Contract)					15% x \$3,446,9	17 = \$517,038
Date	Change Number	Description	cco	Amount	Change Order Authority Usage <sup>1</sup>	Remaining Authority
	None to date					
			Total	\$0	0.00%	\$517,038

### Notes:

## **Tunnel Modifications Contract**

Change Order Authority (10% of ProVen Contract)				10% x \$38,477,777	7 = \$3,847,778
Date	Change Number	Description	CCO Amount	Change Order Authority Usage <sup>1</sup>	Remaining Authority
	None to date				•
			Total \$0	0.00%	\$3 847 778

#### Notes:

- 1. Tunnel modifications contract (\$38,477,777) includes: Notching (\$25,281,170), and Drainage (\$13,196,607).
- <sup>2.</sup> When the threshold of 75% is reached, staff may return to the Board to request additional authority.
- <sup>3.</sup> Change approved by the Board of Directors not counted against the Executive Director's Change Order Authority.

<sup>1.</sup> When the threshold of 75% is reached, staff may return to the Board to request additional authority.

<sup>2.</sup> Change approved by the Board of Directors - not counted against the Executive Director's Change Order Authority.

<sup>1.</sup> When the threshold of 75% is reached, staff may return to the Board to request additional authority.

<sup>&</sup>lt;sup>2.</sup> Change approved by the Board of Directors – not counted against the Executive Director's Change Order Authority.

Peninsula Corridor	<b>Electrification Project</b>
Mo	nthly Progress Report

Appendix F – Risk Table



# Listing of PCEP Risks and Effects in Order of Severity

ID	RISK DESCRIPTION	EFFECT(S)
279	BBII may be unable to develop grade crossing modifications that meet regulatory requirements prior to scheduled testing and commissioning of the system.	Crossing operations will not be acceptable to CPUC and FRA and therefore delay commissioning.
223	A complex and diverse collection of major program elements and current Caltrain capital works projects may not be successfully integrated with existing operations and infrastructure.	Proposed changes resulting from electrification may not be fully and properly integrated into existing system.  Rework resulting in cost increases and schedule delays.
257	Potential that modifications to the PTC database and signal software are not completed in time for cutover and testing.	Failure to follow the DB Management process will result in major interruption to train service and overall capital projects delay.
242	Track access may not meet expectations contributing to a prolonged construction schedule.	Contractor claims for delays, schedule delays and associated costs to owner's representative staff.
263	Collaboration across multiple disciplines to develop a customized rail activation program may fail to comprehensively address the full scope of issues required to operate and maintain an electrified railroad and decommission the current diesel fleet.	Delay in testing of EMUs. Delay in Revenue Service Date. Additional costs for Stadler and BBII due to overall schedule delays.
276	BBII may be unable to get permits required by jurisdictions for construction in a timely manner.	Additional cost and time resulting from delays to construction
298	Cost and schedule of BBII contract could increase as a result of this change in PTC system	Balfour contract: changes in datafiles could affect what Balfour provides; could delay timing for testing; could change books that FRA had to review. Delay in testing and increased costs
209	Number of staff requested of TASI may be insufficient	<ul> <li>Testing delayed. Additional construction costs.</li> <li>Change order for extended vehicle acceptance.</li> </ul>

ID	RISK DESCRIPTION	EFFECT(S)
295	Contractor may not be able to complete tunnel work within contractual requirement to complete within the 20 scheduled weekends due to the extent and complexity of the work and need to coordinate civil/structural work with electrical work.  • Contractor may not be able to complete notching and grouting work during 24 weekend shutdowns  • Notching work could adversely affect radio communication equipment in the tunnels; solution to avoid impact may not be developed in time to implement.  • Extent of grouting is unknown and work could require more grout than was initially budgeted.  • Presence of bio-hazards and homeless population around the tunnels could interfere with the project.	Delays to completion of construction and associated claims costs.
302	May not have a 110-mph electrified section of track that will be ready for testing for final acceptance of vehicle.	Requires negotiation with Stadler as to what is included in current contract; Delay in testing and increased costs Delays and associated claims.
304	FRA raises objections to locating bikes in front of emergency window exits.	Protracted negotiations with FRA to achieve original design
241	Permanent power may not be installed prior to scheduled date for testing and commissioning of OCS system.  - Balfour Beatty needs to build TPS2 and Interconnection in time for PG&E to supply power  - PG&E needs to complete interconnection	Delay in testing and acceptance of OCS system resulting in increased costs
247	Timely resolution of 3rd party design review comments to achieve timely approvals	Delay to completion of design and associated additional labor costs.
267	Additional property acquisition is necessitated by design changes.	New project costs and delays to schedule.
268	Potential that vehicles will not receive timely notification of compliance from FRA. Most significant issues include:  • High Level Doors in lieu of windows as emergency exits  • Compliance with acceptable alternate crash management standards	Delays to completion of construction and additional cost to changes in design.

October 31, 2018

ID	RISK DESCRIPTION	EFFECT(S)
303	Delays in resolving differing site conditions delay completion of electrification.	Delay in potholing can lead to delays in readiness of the holes for foundation installation. This can lead to overall delay and additional cost due to the delay.
240	Property not acquired in time for contractor to do work.  Property Acquisition not complete per contractor availability date <>Fee <>Easement <>Contract stipulates that if parcels are not available by contract date, there is only a delay if parcels are not available by the time contractor completes the Segment	Potential delays in construction schedule
64	OCS conflicts may require additional ROW or relocation of underground utilities by others, which could result in delays to the schedule and associated costs.	Delay in installation of catenary poles resulting in claims and schedule delay  CBOSS FOC conflicts additional costs and delays include:  1. Potholing 2. Design 3. OCS materials 4. Encasement 5. ROW  JPB Signal Cable conflicts additional costs and delays include:  1. Trenching 2. Splicing 3. Cable
67	Relocation of overhead utilities must precede installation of catenary wire and connections to TPSs. Relocation work will be performed by others and may not be completed to meet BBII's construction schedule.	Delay in progress of catenary installation resulting in claims and schedule delay
115	Other capital improvement program projects compete with PCEP for track access allocation and requires design coordination (design, coordination, integration).	Schedule delay as resources are allocated elsewhere, won't get track time, sequencing requirements may delay PCEP construction, track access requirements must be coordinated.
136	UP reviews of BBI design may extend project duration.	Delays to completion of design and claims for delay.

ID	RISK DESCRIPTION	EFFECT(S)
174	Installation of electrification infrastructure may require the relocation of signals, which would affect the block design.	Cost and schedule impacts resulting from the design, construction, and testing of modified signal system and review of revised block design.
261	EMU electromechanical emissions and track circuit susceptibility are incompatible.	Changes on the EMU and/or signal system require additional design and installation time and expense.
277	Inadequate D-B labor to support multiple work segments	Additional cost and time
280	Field equipment installed by D/B contractor may not communicate with the Central Control Facility (CCF), the Back-Up Central Control Facility (BCCF) through SCADA and function as designed.	Could require the acquisition and installation of additional equipment at BCCF and CCF. Could therefore require additional cost and time
281	Additional work in the form of signal/pole adjustments may be required to remedy sight distance impediments arising from modifications to original design.	Add repeater signals, design duct bank would result in increased design and construction costs.
285	Potential for inflation, (except with respect to Maintenance Option) to increase contractor costs.	Higher cost
286	Potential for wage escalation, (except for Maintenance Option) to increase contractor costs.	Higher cost
287	Design changes may necessitate additional implementation of environmental mitigations not previously budgeted.	Increased cost for environmental measures and delays to construct and overall delay in construction schedule
296	BBII needs to complete interconnection and traction power substations be sufficiently complete to accept interim power	Delay in testing and increased costs
297	Cost and schedule of Stadler contract could increase as a result of this change in PTC system	Full integrated testing between EMU and wayside cannot be conducted without PTC in place.
	Delay of PTC may delay acceptance of EMUs.	2) Delay in EMU final design for PTC and potential PTC interfaces. Need to finalize braking system sequence priority.
	Lack of O&M support for testing and/or vehicle operations.	Testing delayed.
56	Includes operational readiness and personnel hired and scheduled to be trained.	Change order for extended vehicle acceptance.

ID	RISK DESCRIPTION	EFFECT(S)
88	Construction safety program fails to sufficiently maintain safe performance.	Work stoppages due to safety incidents resulting in schedule delay and additional labor costs.
161	Unanticipated costs to provide alternate service (bus bridges, etc.) during rail service disruptions.	Cost increase.
179	Risk that municipal reviews take additional time due to absence of municipal agreement.	Possible delay to: (1) to design review; (2) permit issuance; (3) construction within local jurisdiction right-of-way
183	Installation and design of new duct bank takes longer because of UP coordination	Schedule - Delay. May need to use condemnation authority to acquire easement.  Cost - Additional cost for PG&E to make connections increasing project costs
259	Work on 25th Avenue Grade Separation Project could delay Balfour construction schedule.	<ul> <li>Increased cost for BBI as catenary construction in this section was anticipated to be constructed under the 25th Avenue Grade Separation Project.</li> <li>Potential delays in construction schedule</li> <li>Risk is delay to BBI</li> </ul>
270	OCS poles or structures as designed by Contractor fall outside of JPB row	Additional ROW Take, additional cost and time
294	UP does not accept catenary pole offsets from centerline of track necessitating further negotiation or relocation of poles	Delay to construction and additional costs for redesign and ROW acquisition.
82	Unexpected restrictions could affect construction progress: <> night work <> noise <> local roads <> local ordinances	Reduced production rates.     Delay
119	Coordination of electrification design with Operations	<ul><li>Qualified individuals may not be available.</li><li>Training may take longer than anticipated.</li></ul>

ID	RISK DESCRIPTION	EFFECT(S)
253	Risk that existing conditions of Caltransowned bridges will not support bridge barriers. The existing bridge conditions and structural systems are unknown and may not support mounting new work  Design will need to prove new barriers will not impact existing capacity of the bridges prior to Caltrans's approval for construction. Without approval of design and issuance of permit, there is risk to the schedule for the work and also budget if during design existing bridge will require some upgrades due to the introduction of new attachments.	Delays to issuance of permit for construction while negotiating and executing an operation and maintenance agreement for equipment installed on bridges; existing bridge deficiencies could result in additional costs to PCEP.
78	Need for unanticipated, additional ROW for new signal enclosures.	Delay while procuring ROW and additional ROW costs.
154	Potential for encountering unidentified or unknown underground utility crossings along the corridor.  Could impose unanticipated rights or requirements on the design.	Additional cost and time to acquire ROW by condemnation
171	Electrification facilities could be damaged during testing.	Delay in commencing electrified operations.
195	Introduction of electrified train service will require training of first responders in working in and around the rail corridor. The new vehicles will be considerably quieter than the existing fleet and the presence of high voltage power lines will require new procedures for emergency response. A new training program will need to be developed and disseminated for:  • Fire, police, and first responders  • Local communities  • Schools	Safety hazards resulting in incidents that delay construction and increase labor cost. Delays in RSD until training is completed as requirement of safety certification process.
250	Potential for municipalities to request betterments as part of the electrification project.	Delay to project schedule in negotiating betterments as part of the construction within municipalities and associated increased cost to the project as no betterments were included in the project budget.
251	Subcontractor and supplier performance to meet aggressive schedule <>Potential issue meeting Buy America requirements	Delay to production schedule resulting in increased soft costs and overall project schedule delay.

ID	RISK DESCRIPTION	EFFECT(S)		
265	PG&E must deliver interim power in time for Balfour testing	Delay in testing and increased costs		
271	Need for additional construction easements beyond that which has been provided for Contractor proposed access and staging	Additional cost and time		
272	Final design based upon actual Geotech conditions	Could require changes		
288	Independent checker finds errors in signal design and technical submittals	Additional cost and time		
289	Coordination and delivery of permanent power for power drops for everything except traction power substations along alignment	Can't test resulting in delays to schedule and associated additional project costs.		
291	Order/manufacture of long lead items prior to 100% IFC design document that proves to be incorrect	Design change and/or delays		
292	Potential that UPS will not fit in the spaces allotted to communications work within the buildings.	Requisite backup capacity units under design criteria could result in the need larger unit than originally planned resulting in design and fabrication changes and associated schedule dela and costs.		
19	Potential for vehicle delivery to be hampered by international conflict; market disruption; labor strikes at production facility.	Delay in production of vehicle with associated cost implications.		
42	Full complement of EMUs not available upon initiation of electrified revenue service	Late delivery impacts revenue service date.		
101	PG&E may not be able to deliver permanent power for the project within the existing budget and in accordance with the project schedule	Additional project costs; potential delay to revenue service date		
150	Number of OCS pole installation is significant. Any breakdown in sequencing of operations or coordination of multiple crews will have a substantial effect on the project.	Delay.		
245	Failure of BBI to submit quality design and technical submittals in accordance with contract requirements • \$3-\$5M/month burn rate for Owner's team during peak	Delays to project schedule and additional costs for preparation and review of submittals.		

ID	RISK DESCRIPTION	EFFECT(S)		
252	Failure of BBI to order/manufacture long lead items prior to 100% IFC design document approval by JPB	Delays to project schedule and additional cost for contractor and JPB staff time.		
266	Relocation of Verizon must precede installation of foundations and connections to TPSs. Relocation work will be performed by others and may not be completed to meet BBII's construction schedule.	Delay in progress of catenary installation resulting in claims and schedule delay		
306	Possible legal challenge and injunction to any changes in PCEP requiring subsequent CEQA or NEPA environmental clearance documentation/actions.	Worst case: a judge issues an injunction, which would prohibit any work ONLY on the project scope of the environmental document. Impact to the project from cost and schedule impact depends on if work is on the critical or becomes on the critical path.		
10	Delays in parts supply chain result in late completion of vehicles.	<ul> <li>Delay in obtaining parts / components.</li> <li>Cost increases. (See Owner for allocation of costs)</li> <li>Schedule increase - 3 months (See Owner for allocation of damages associated with this Risk)</li> </ul>		
12	Potential for electromagnetic interference (EMI) to private facilities with sensitive electronic equipment caused by vehicles.	<ul> <li>Increased cost due to mitigation</li> <li>Potential delay due to public protests or environmental challenge.</li> </ul>		
50	Leadership and / or key personnel changes with car builder results in delays to completion of design and manufacture of vehicles.	Cost Increase     Schedule Increase – not supported by a TIA		
51	Damage during delivery of first six EMUs.	Schedule delay		
54	Infrastructure not ready for vehicles (OCS, TPS, Commissioning site / facility).	Increases cost if done off property		
69	Potential need for additional construction easements. Especially for access and laydown areas.  Contractor could claim project is not constructible and needs more easements after award.	Increased cost Delay		
87	Unanticipated HazMat or contaminated hot spots encountered during foundation excavations for poles, TPSS, work at the yards.	Increased cost for clean-up and handling of materials and delay to schedule due to HazMat procedures.		
93	Unanticipated subsurface conditions affecting pole or TPSS installation.	<ul> <li>Delay taking actions to remedy conditions or relocate foundations.</li> <li>Increased cost for design and construction of remediation</li> </ul>		

October 31, 2018

ID	RISK DESCRIPTION	EFFECT(S)
106	Potential that DB contractor will have insufficient field resources (personnel or equipment) to maintain aggressive schedule.  Multiple segments will need to be under design simultaneously.  Labor pool issue. 32 qualified linemen will be needed. Potential there is not enough available. Big storm damage anywhere in US will draw from the pool to make line repairs.  Possible shortages with other specialty	Delay.
146	crafts as well.  Wayside signal / pole adjustments to avoid sighting distance problems.	Change order.
148	Potential impact to advancing construction within the vicinity of any cultural finds that are excavated.	Minor disruption of the construction work
151	Public could raise negative concerns regarding wheel/rail noise.	Increased cost to mitigate: <> grind rails <> reprofile wheels <> sound walls
182	Compliance with Buy America requirements for 3rd party utility relocations.  <>Utility relocations covered under existing Caltrain agreements that require utilities to move that will not have effect on project cost - will not be Buy America <>Installation of new equipment inside PG&E substations that will provide all PG&E customers, about 1/6 of that provides power to our system - is upgrade that benefits all customers subject to Buy America requirements, is it 1/6th, or 100% <>Risk is substation not relocations <>Substation equipment is available domestically, has 6 month longer lead time and increased cost of 20%	Increased cost     Delay
189	EMUs will need I-ITCS equipment that is compatible with wayside equipment. Same supplier thereby reducing the risk.	Could drive up price because the car builder may not be a priority customer.

ID	RISK DESCRIPTION	EFFECT(S)		
	Environmental compliance during	, ,		
192	construction. Failure to meet the	Delay		
102	commitments contained within the PCEP	Cost increase		
	EA, FEIR and permit conditions			
	JPB needs an agreement with each city in which catenary will be strung over an			
	existing grade crossing (17 in all) under			
	GO 88 (grade crossings). These	Not completing the grade crossing		
007	agreements must be executed	diagnostics and getting agreement from		
237	subsequent to installing overhead	the cities on the results can result in		
	catenary. JPB is preparing a response to	delays to necessary approvals for the project and revenue service.		
	CPUC while working with the cities.	project and revenue service.		
	Delays in reaching agreement could have			
	impacts on schedule and budget.			
244	Determine that there is sufficient storage for both EMU and Diesel fleets while	Potential delay in completion of Test &		
244	maintaining Yard/Vehicle operability.	Commissioning due to vehicle		
	Thankaning raid/vernele operability.	movements & logistics		
	3rd party coordination			
	<>Jurisdictions, Utilities, UP, Contractors			
248	<>D/B needs to provide timely	Delays in approvals resulting in project		
2.10	information to facilitate 3rd party	schedule delays and associated costs.		
	coordination <>Risk is for construction			
	Coordination and delivery of permanent	Delays in completion of construction and		
249	power for power drops along alignment	testing with associated increase in costs.		
	Potential that bridge clearance data are	Results in additional design and		
254	inaccurate and that clearances are not	construction to create sufficient		
	sufficient for installation of catenary.	clearance.		
	Potholing unearths the fact that pole			
	locations conflict with utilities. OCS pole			
269	or structure locations as designed by Contractor conflict with utilities where	Additional cost and time		
	conflict could have been avoided by			
	allowable final design adjustments.			
	Contractor generates new hazardous	Delay to construction while removing and		
	materials, necessitates proper removal	disposing of hazardous materials		
273	and disposal of existing hazardous	resulting in schedule delay, increased		
	materials identified in the Contract for D-	construction costs, and schedule delay		
	B remediation.	costs.		
274	JPB as-built dwgs and existing	Additional cleanup of as-builts after		
274	infrastructure to be used as basis of final design and construction is not correct	PCEP construction		
	DB fails to verify as-built dwgs and	Additional cleanup of as-builts after		
275	existing infrastructure	PCEP construction		
	Failure of D/B contractor and	Delays while acceptable materials are		
278	subcontractors and suppliers to meet Buy	procured and additional costs for delays		
	America requirements	and purchase of duplicative equipment.		

ID	RISK DESCRIPTION	EFFECT(S)
282	Failure to maintain dynamic envelope and existing track clearances consistent with requirements.	Redesign entailing cost and schedule impacts.
283	Fluctuation in foreign currency v US dollar	Increase in costs
284	Compliance with project labor agreement could result in inefficiencies in staffing of construction.	Increase in labor costs and less efficient construction resulting in schedule delays.
290	Delays in agreement and acceptance of initial VVSC requirements database.	Delay to design acceptance
293	Readiness of 115kV interconnect for temporary power to support testing	Delay in testing
307	Potential for Stadler's sub-suppliers to fall behind schedule	Late delivery of vehicles, which could delay testing of the electrification system, commissioning of the vehicles, and RSD.



Peninsula Corridor Electrification Project Monthly Progress Report	<u>t</u>
Monthly Progress Report	[
Appendix G – MMRP Status Log	
, μροτιών ο τουνών ±03	



Reporting	Miti	gatio	n Tim	ing		
Mitigation Measure	Pre- Construction	Construction	Post- Construction	Operation	Status	Status Notes
AES-2a: Minimize OCS construction activity on residential and park areas outside the Caltrain ROW.	x	x			Ongoing	The OCS proposed construction schedule has been provided to the JPB. OCS construction began the week of October 2, 2017. The D-B has used the potholing process to assist in locating conflicts in the 35% design and attempting to relocate OCS pole locations within the ROW, thereby avoiding parks and residential areas.
AES-2b: Aesthetic treatments for OCS poles, TPFs in sensitive visual locations, and Overbridge Protection Barriers.	x				Ongoing	The design requirements indicated in the measure have been implemented as described, and coordination with the specific jurisdictions regarding pole colors and design, TPFs, and Overbridge Protection Barriers, is ongoing.
AES-4a: Minimize spillover light during nighttime construction.		х			Ongoing	OCS construction began the week of October 2, 2017. The BBI community relations lead has notified nearby residents of upcoming construction. During construction, lighting is faced inward, towards the railroad tracks, and any complaints will be documented and addressed by the BBI community relations lead.
AES-4b: Minimize light spillover at TPFs.	x				Upcoming	The design requirements indicated in the measure are being used in the design process of the TPFs.
AQ-2a: Implement BAAQMD basic and additional construction mitigation measures to reduce construction- related dust.	x	х			Ongoing	The Dust Mitigation Plan was submitted to the JPB. The requirements in the Dust Mitigation Plan will be implemented throughout the construction period and documented in daily reports.

**Mitigation Timing** Construction Construction Sonstruction Operation Post-**Status Notes Mitigation Measure Status** AQ-2b: Implement The Equipment Emissions Control **BAAQMD** basic and Plan was submitted to the JPB. The requirements in the Equipment additional construction Χ Χ Emissions Control Plan will be mitigation measures to Ongoing implemented throughout the control constructionrelated ROG and NOX construction period and documented emissions. in daily reports. The Equipment Emissions Control Plan was submitted to the JPB. The AQ-2c: Utilize clean dieselpowered equipment during requirements in the Equipment construction to control Χ X Ongoing Emissions Control Plan will be construction-related ROG implemented throughout the and NOX emissions. construction period and documented in daily reports. Worker Environmental Awareness Training is provided to all projectrelated personnel before they work BIO-1a: Implement general Χ biological impact Χ Ongoing on the project. All measures as described will be implemented avoidance measures. throughout the construction period and documented in daily reports. Not applicable. Subsequent habitat BIO-1b: Implement specialassessment and avoidance of status plant species Χ Χ X Complete Communication Hill eliminated any avoidance and potential to affect special-status plant revegetation measures. species. The measure is not needed.

Reporting	Mitigation Timing			ing		
Mitigation Measure	Pre- Construction	Construction	Post- Construction	Operation	Status	Status Notes
BIO-1c: Implement California red-legged frog and San Francisco garter snake avoidance measures.	X	X			Ongoing	Pre-construction surveys are occurring no more than 7 days prior to the initiation of construction activities nearby/adjacent to potential habitat for CRLF and SFGS. The Wildlife Exclusion Fencing Plan for Segments 2 and 4 was submitted and approved by the wildlife agencies, and installation and monitoring of wildlife exclusion fencing is ongoing. No CRLF / SFGS or sign of each species has been observed to date on the Project. A separate Wildlife Exclusion Fencing Plan will be submitted for Segments 1 and 3, prior to initiation of construction activities in those segments.
BIO-1d: Implement western pond turtle avoidance measures.	х	x			Ongoing	Pre-construction surveys are occurring no more than 7 days prior to the initiation of construction activities nearby/adjacent to potential habitat for WPT. No WPT or WPT sign have been observed to date on the Project.
BIO-1e: Implement Townsend's big-eared bat, pallid bat, hoary bat, and fringed myotis avoidance measures.	x	X			Ongoing	Pre-construction surveys are occurring no more than 7 days prior to the initiation of construction activities with the potential to disturb bats or their habitat. No special-status bats or sign have been observed to date on the Project.

Reporting	Mitigation Timing			ing		
Mitigation Measure	Pre- Construction	Construction	Post- Construction	Operation	Status	Status Notes
BIO-1f: Implement western burrowing owl avoidance measures.	X	X			Ongoing	Protocol surveys for Western Burrowing Owl were conducted from April 2017 through July 2017 at previously identified potentially suitable habitat locations. Note that all of these locations are in Construction Segment 4 (southern Santa Clara and San Jose). No Burrowing Owls were observed during the surveys. Construction in Segment 4 is anticipated to occur in 2018. Prior to construction activities in Segment 4, pre-construction surveys of the potential habitat areas will occur no more than 7 days prior to the onset of construction activities. In addition, protocol surveys were initiated in March 2018, and were completed in June 2018, at the previously identified potentially suitable habitat locations, which will allow work to occur during the 2019 breeding season, if necessary. No Burrowing Owls were observed during the 2018 surveys.
BIO-1g: Implement northern harrier, white- tailed kite, American peregrine falcon, saltmarsh common yellowthroat, purple martin, and other nesting bird avoidance measures.	x	x			Ongoing	Nesting Bird surveys were conducted from February 1 through September 15, 2017 prior to project-related activities with the potential to impact nesting birds. No active nests were observed during this reporting period. Nesting Bird surveys were initiated on February 1, 2018 and continued throughout the reporting period. Active nests were observed during this reporting period, and nodisturbance buffers were implemented to avoid any impacts to active nests, and all project activities which occurred nearby active nests were monitored by agency-approved

g	Mitigation Timing			ing		
Mitigation Measure	Pre- Construction	Construction	Post- Construction	Operation	Status	Status Notes
						biological monitors.
BIO-1h: Conduct biological resource survey of future contractor-determined staging areas.	x	x			Ongoing	The agency-approved Qualified Biologist has conducted surveys of the staging areas currently being used for construction activities. No special-status species or other potentially sensitive biological resources were observed. The agency-approved Qualified Biologist will continue to survey ahead of the initiation of activities at planned staging areas as the Project moves into new construction areas.
BIO-1i: Minimize impacts on Monarch butterfly overwintering sites.	x	х			Ongoing	The agency-approved Qualified Biologist has periodically monitored the project limits to evaluate the presence of Monarch butterfly overwintering sites. No Monarch butterfly overwintering sites have been observed on the Project to date.
BIO-1j: Avoid nesting birds and bats during vegetation maintenance.				x	Upcoming	To be completed during Project operation.
BIO-2: Implement serpentine bunchgrass avoidance and revegetation measures.	х	x	х		Complete	Not applicable. Subsequent habitat assessment and avoidance of Communication Hill eliminated any potential to affect serpentine bunchgrass. This measure is no longer needed.

Reporting	Mitigation Timing			ing			
Mitigation Measure		Construction	Post- Construction	Operation	Status	Status Notes	
BIO-3: Avoid or compensate for impacts on wetlands and waters.	x	x	x		Complete	The JPB has compensated for unavoidable wetland impacts by purchasing adequate credits from a wetlands mitigation bank approved by USACE and SFRWQCB.	
BIO-5: Implement Tree Avoidance, Minimization, and Replacement Plan.	X	X	x		Ongoing	Tree removal and pruning activities were initiated in August 2017 under the guidance of the BBI Arborist, and in accordance with the Tree Avoidance, Minimization, and Replacement Plan. Tree Removal and Pruning status is provided to the JPB on a weekly basis.	
BIO-6: Pay <i>Santa Clara Valley Habitat Plan</i> land cover fee (if necessary).	X				Complete	Not applicable. The SCVHP does not apply to the Project because TPS2, Option 1 was not selected and OCS does not extend to Communication Hill. This measure is not needed.	
CUL-1a: Evaluate and minimize impacts on structural integrity of historic tunnels.	x				Upcoming	To be implemented prior to construction in tunnels.	
CUL-1b: Minimize impacts on historic decorative tunnel material.	x				Upcoming	To be implemented prior to construction in tunnels. Historic American Engineering Record (HAER) documentation is anticipated to be completed in October 2018, pursuant to this measure.	

	Mitigation Timing					
Mitigation Measure	Pre- Construction	Construction	Post- Construction	Operation	Status	Status Notes
CUL-1c: Install project facilities in a way that minimizes impacts on historic tunnel interiors.	x				Upcoming	To be implemented prior to construction in tunnels.
CUL-1d: Implement design commitments at historic railroad stations	x				Complete	The Qualified Architectural Historian completed and submitted the HABS Level III documents to the JPB for all seven of the historic stations. Pole placement has been designed to minimize the visual impact to historic stations and all design changes are reviewed by the Environmental Compliance Lead to ensure the mitigation measure is being implemented as the design of the project progresses.
CUL-1e: Implement specific tree mitigation considerations at two potentially historic properties and landscape recordation, as necessary.	х	x			Complete	It was determined that the project is not acquiring any ROW at either of the subject properties so all tree effects would be within the JPB ROW. Therefore, the APE does not include these two historic properties. This measure is no longer needed.

**Mitigation Timing** Construction Construction Sonstruction Operation Post-**Mitigation Measure Status Status Notes** This measure is being implemented as described during the design process and will be incorporated into the final design. The four bridges that are included in the MMRP are rail bridges crossing over another feature. Design of the OCS system is **CUL-1f: Implement historic** bridge and underpass X Ongoing taking into account that there are design requirements. requirements that restrict the design. Thus far, the designs for Construction Segments 2 & 4 are in process and designs are not yet complete. The D-B will forward to the Architectural Historian once complete. CUL-2a: Conduct an archaeological resource Periodic inspections of ground survey and/or monitoring surface areas along the alignment, in of the removal of pavement conjunction with cultural monitoring or other obstructions to as-needed of project activities in X Ongoing determine if historical culturally sensitive areas are ongoing. The Archaeological Final resources under CEQA or unique archaeological Report will be provided at the conclusion of construction activities. resources under PRC **21083.2** are present. Exploratory trenching and subsurface testing of all potentially culturally sensitive areas occurred prior to the **CUL-2b: Conduct** exploratory trenching or initiation of construction activities in coring of areas where those areas. The results will be subsurface project included in the Archaeological Final Χ Ongoing disturbance is planned in Report. No cultural resources those areas with "high" or requiring the development of a "very high" potential for treatment plan were observed. A buried site. Native American monitor has been present for all exploratory trenching and subsurface testing work.

Mitigation			n Tim	ing		
Mitigation Measure	Pre- Construction	Construction	Post- Construction	Operation	Status	Status Notes
CUL-2c: Conduct limited subsurface testing before performing ground-disturbing work within 50 meters of a known archaeological site.	x				Ongoing	Exploratory trenching and subsurface testing of all potentially culturally sensitive areas occurred prior to the initiation of construction activities in those areas. The results will be included in the Archaeological Final Report. No cultural resources requiring the development of a treatment plan were observed. A Native American monitor has been present for all exploratory trenching and subsurface testing work.
CUL-2d: Conduct exploratory trenching or coring of areas within the three zones of special sensitivity where subsurface project disturbance is planned.	x				Ongoing	Exploratory trenching and subsurface testing of all potentially culturally sensitive areas occurred prior to the initiation of construction activities in those areas. The results will be included in the Archaeological Final Report. No cultural resources requiring the development of a treatment plan were observed. A Native American monitor has been present for all exploratory trenching and subsurface testing work.
CUL-2e: Stop work if cultural resources are encountered during ground-disturbing activities.	x	X			Ongoing	No prehistoric or historic-period cultural materials have been observed during cultural monitoring.
CUL-2f: Conduct archaeological monitoring of ground-disturbing activities in areas as determined by JPB and SHPO.		x			Ongoing	Cultural monitoring as-needed of project activities in culturally sensitive areas is ongoing. The Archaeological Final Report will be provided at the conclusion of construction activities.

Reporting	Mitigation Timing			ing		
Mitigation Measure	Pre- Construction	Construction	Post- Construction	Operation	Status	Status Notes
CUL-3: Comply with state and county procedures for the treatment of human remains discoveries.		X			Ongoing	No human remains have been observed to date on the Project.
EMF-2: Minimize EMI effects during final design, Monitor EMI effects during testing, commission and operations, and Remediate Substantial Disruption of Sensitive Electrical Equipment.	x	x	x		Ongoing	The design requirements indicated in the measure are being implemented through the final design as described. Designs are submitted and reviewed/commented on by JPB. Monitoring EMI effects will occur post construction.
GEO-1: Perform a site- specific geotechnical study for traction power facilities.	х				Ongoing	The design requirements indicated in the measure are being implemented through the final design as described. Geotechnical studies and results are submitted to JPB as completed.
GEO-4a: Identification of expansive soils.	X				Ongoing	The design requirements indicated in the measure are being implemented through the final design as described. Geotechnical studies and results are submitted to JPB as completed.

Reporting	Mitigation Timing					
Mitigation Measure	Pre- Construction	Construction	Post- Construction	Operation	Status	Status Notes
GEO-4b: Mitigation of expansive soils.	x				Ongoing	The design requirements indicated in the measure are being implemented through the final design as described. Geotechnical studies and results are submitted to JPB as completed.
HAZ-2a: Conduct a Phase II Environmental Site Assessment prior to construction.	x				Complete	A Phase II Environmental Assessment was completed prior to construction by the JPB consultant, and the results were provided to BBI, and the required mitigation is being implemented prior to the initiation of construction activities.
HAZ-2b: Implement engineering controls and best management practices during construction.	x	X			Ongoing	Field activities are being monitored daily for significant color changes or odors which may indicate contamination.
HYD-1: Implement construction dewatering treatment, if necessary.	x	X			Ongoing	Facilities & BMPs are in place to deal with this requirement should it arise in the OCS foundations.
HYD-4: Minimize floodplain impacts by minimizing new impervious areas for TPFs or relocating these facilities.	x				Ongoing	The design requirements indicated in the measure are being implemented through the final design as described. The TPFs in Construction Segments 2 & 4 are currently in final design and design for TPFs in Construction Segments 1 & 3 has begun. The design minimizes hardscape only to required structure foundations; yard areas are to receive a pervious material.

Reporting	Mitigation Timing			ing		
Mitigation Measure	Pre- Construction	Construction	Post- Construction	Operation	Status	Status Notes
HYD-5: Provide for electrical safety at TPFs subject to periodic or potential flooding.	x			х	Ongoing	The design requirements indicated in the measure are being implemented through the final design as described. The TPFs in Construction Segments 2 & 4 are currently in final design and design for TPFs in Construction Segments 1 & 3 has begun. The design plan currently raises the TPFs above the floodplain.
HYD-7: Implement sea level rise vulnerability assessment and adaptation plan.				x	Ongoing	The JPB has initiated this measure and preparation of the sea level rise vulnerability assessment and adaptation plan is underway.
NOI-1a: Implement Construction Noise Control Plan.	x	X			Ongoing	The Noise and Vibration Control Plan has been submitted and is being implemented. Field activity is monitored per the Plan. If allowable noise levels are near or exceed allowable noise levels, mitigation such as blankets are used from that point forward.
NOI-1b: Conduct site- specific acoustical analysis of ancillary facilities based on the final mechanical equipment and site design and implement noise control treatments where required.	x				Ongoing	The design requirements indicated in the measure are being implemented through the final design as described. Design is still in process and a noise study is currently being performed.
NOI-2a: Implement Construction Vibration Control Plan.	x	x			Ongoing	The Noise and Vibration Control Plan has been submitted and is being implemented. Field activity is monitored per the Plan.

	Mitigation Timing					
Mitigation Measure	Pre- Construction	Construction	Post- Construction	Operation	Status	Status Notes
PSU-8a: Provide continuous coordination with all utility providers.	х	x			Ongoing	The design requirements indicated in the measure will be implemented through the final design as described. Coordination with utility providers is ongoing and there have not been any service interruptions thus far.
PSU-8b: Adjust OCS pole foundation locations.	x				Ongoing	The design requirements indicated in the measure are being implemented through the final design as described.
PSU-8c: Schedule and notify users about potential service interruptions.	x	X			Ongoing	The design requirements indicated in the measure are being implemented through the final design as described. There have not been any service interruptions thus far.
PSU-9: Require application of relevant construction mitigation measures to utility relocation and transmission line construction by others.	х	x			Ongoing	JPB has initiated coordination with PG&E regarding transmission line construction. PG&E is currently raising overcrossing lines in Segment 2.
TRA-1a: Implement Construction Road Traffic Control Plan.	x	x			Ongoing	The D-B has begun traffic control design and permit applications with cities in Segments 2 and 4. Designs have been completed and approved for all cross-over bridges in Segments 2 and 4.
TRA-1c: Implement signal optimization and roadway geometry improvements at impacted intersections for	x	X			Upcoming	This measure has not started

**Mitigation Timing** Construction Construction Sonstruction Operation Post-**Status Notes Mitigation Measure Status** the 2020 Project Condition. Minimization of railway disruption is being coordinated by the Site TRA-2a: Implement Specific Work Plan. A Construction construction railway Χ X Ongoing Railway Disruption Control Plan was disruption control plan. prepared to document the measures that are being implemented. TRA-3b: In cooperation with the City and County of San Francisco, implement surface pedestrian facility improvements to address the Proposed Project's Χ Χ X Upcoming This measure has not started. additional pedestrian movements at and immediately adjacent to the San Francisco 4th and King Station. The JPB adopted the Caltrain Bicycle Parking Management Plan in TRA-4b: Continue to November 2017, and staff have been improve bicycle facilities at working to implement the Plan's Caltrain stations and recommendations to improve partner with bike share X Ongoing wayside bike parking facilities along programs where available the corridor. Staff have also been following guidance in coordinating with local jurisdictions Caltrain's Bicycle Access that have launched bikeshare pilot and Parking Plan. programs to safely site bicycles near Caltrain stations.

Reporting	Miti	gatio	n Tim	ing		
Mitigation Measure	Pre- Construction	Construction	Post- Construction	Operation	Status	Status Notes
NOI-CUMUL-1: Implement a phased program to reduce cumulative train noise along the Caltrain corridor as necessary to address future cumulative noise increases over FTA thresholds				х	Upcoming	This measure will be implemented during project operation.
NOI-CUMUL-2: Conduct project-level vibration analysis for Blended System operations and implement vibration reduction measures as necessary and appropriate for the Caltrain corridor				x	In Progress	CHSRA is conducting this analysis as part of the EIR/EIS for the San Francisco to San Jose section.
TRA-CUMUL-1: Implement a phased program to provide traffic improvements to reduce traffic delays near at-grade crossings and Caltrain stations				x	Upcoming	This measure will be implemented during project operation.
TRA-CUMUL-2: Implement technical solution to allow electric trolley bus transit across 16 <sup>th</sup> Street without OCS conflicts in cooperation with SFMTA.	х				Complete	Not applicable. SFMTA has elected to not electrify the 16 <sup>th</sup> Street crossing. This measure no longer applies.
Mitigation Measure TRA-CUMUL-3: As warranted, Caltrain and freight operators will partner to provide Plate H clearance as feasible between San Jose and Bayshore.				X	Upcoming	This measure will be implemented during project operation.

Reporting	Miti	gatio	n Tim	ing		
Mitigation Measure	Pre- Construction	Construction	Post- Construction	Operation	Status	Status Notes
AES-2a: Minimize OCS construction activity on residential and park areas outside the Caltrain ROW.	x	x			Ongoing	The OCS proposed construction schedule has been provided to the JPB. OCS construction began the week of October 2, 2017. The D-B has used the potholing process to assist in locating conflicts in the 35% design and attempting to relocate OCS pole locations within the ROW, thereby avoiding parks and residential areas.
AES-2b: Aesthetic treatments for OCS poles, TPFs in sensitive visual locations, and Overbridge Protection Barriers.	x				Ongoing	The design requirements indicated in the measure have been implemented as described, and coordination with the specific jurisdictions regarding pole colors and design, TPFs, and Overbridge Protection Barriers, is ongoing.
AES-4a: Minimize spillover light during nighttime construction.		х			Ongoing	OCS construction began the week of October 2, 2017. The BBI community relations lead has notified nearby residents of upcoming construction. During construction, lighting is faced inward, towards the railroad tracks, and any complaints will be documented and addressed by the BBI community relations lead.
AES-4b: Minimize light spillover at TPFs.	x				Upcoming	The design requirements indicated in the measure are being used in the design process of the TPFs.
AQ-2a: Implement BAAQMD basic and additional construction mitigation measures to reduce construction- related dust.	x	X			Ongoing	The Dust Mitigation Plan was submitted to the JPB. The requirements in the Dust Mitigation Plan will be implemented throughout the construction period and documented in daily reports.

	Miti	gatio	n Tim	ing		
Mitigation Measure	Pre- Construction	Construction	Post- Construction	Operation	Status	Status Notes
AQ-2b: Implement BAAQMD basic and additional construction mitigation measures to control construction- related ROG and NOX emissions.	x	X			Ongoing	The Equipment Emissions Control Plan was submitted to the JPB. The requirements in the Equipment Emissions Control Plan will be implemented throughout the construction period and documented in daily reports.
AQ-2c: Utilize clean diesel- powered equipment during construction to control construction-related ROG and NOX emissions.	x	x			Ongoing	The Equipment Emissions Control Plan was submitted to the JPB. The requirements in the Equipment Emissions Control Plan will be implemented throughout the construction period and documented in daily reports.
BIO-1a: Implement general biological impact avoidance measures.	X	X			Ongoing	Worker Environmental Awareness Training is provided to all project- related personnel before they work on the project. All measures as described will be implemented throughout the construction period and documented in daily reports.
BIO-1b: Implement special- status plant species avoidance and revegetation measures.	x	X	x		Complete	Not applicable. Subsequent habitat assessment and avoidance of Communication Hill eliminated any potential to affect special-status plant species. The measure is not needed.

**Mitigation Timing** Construction Construction Sonstruction Operation Post-**Status Notes Mitigation Measure Status** Pre-construction surveys are occurring no more than 7 days prior to the initiation of construction activities nearby/adjacent to potential habitat for CRLF and SFGS. The Wildlife Exclusion Fencing Plan for Segments 2 and 4 was submitted **BIO-1c: Implement** and approved by the wildlife California red-legged frog agencies, and installation and and San Francisco garter Χ Χ Ongoing monitoring of wildlife exclusion snake avoidance fencing is ongoing. No CRLF / measures. SFGS or sign of each species has been observed to date on the Project. A separate Wildlife Exclusion Fencing Plan will be submitted for Segments 1 and 3, prior to initiation of construction activities in those segments. Pre-construction surveys are occurring no more than 7 days prior to the initiation of construction **BIO-1d: Implement western** pond turtle avoidance Χ Χ activities nearby/adjacent to potential Ongoing measures. habitat for WPT. No WPT or WPT sign have been observed to date on the Project. Pre-construction surveys are occurring no more than 7 days prior **BIO-1e: Implement** Townsend's big-eared bat, to the initiation of construction pallid bat, hoary bat, and Χ X Ongoing activities with the potential to disturb fringed myotis avoidance bats or their habitat. No specialmeasures. status bats or sign have been observed to date on the Project.

**Mitigation Timing** Sonstruction Construction construction Operation Post-**Status Notes Mitigation Measure Status** Protocol surveys for Western Burrowing Owl were conducted from April 2017 through July 2017 at previously identified potentially suitable habitat locations. Note that all of these locations are in Construction Segment 4 (southern Santa Clara and San Jose). No Burrowing Owls were observed during the surveys. Construction in Segment 4 is anticipated to occur in BIO-1f: Implement western 2018. Prior to construction activities burrowing owl avoidance Χ X Ongoing in Segment 4, pre-construction measures. surveys of the potential habitat areas will occur no more than 7 days prior to the onset of construction activities. In addition, protocol surveys were initiated in March 2018, and were completed in June 2018, at the previously identified potentially suitable habitat locations, which will allow work to occur during the 2019 breeding season, if necessary. No Burrowing Owls were observed during the 2018 surveys. Nesting Bird surveys were conducted from February 1 through September 15, 2017 prior to project-related activities with the potential to impact **BIO-1q: Implement** nesting birds. No active nests were observed during this reporting period. northern harrier, white-Nesting Bird surveys were initiated tailed kite, American on February 1, 2018 and continued peregrine falcon, saltmarsh Χ X Ongoing common yellowthroat, throughout the reporting period. purple martin, and other Active nests were observed during nesting bird avoidance this reporting period, and nomeasures. disturbance buffers were implemented to avoid any impacts to active nests, and all project activities which occurred nearby active nests were monitored by agency-approved

**Mitigation Timing** Construction Construction Sonstruction Operation Post-**Mitigation Measure Status Status Notes** biological monitors. The agency-approved Qualified Biologist has conducted surveys of the staging areas currently being used for construction activities. No **BIO-1h: Conduct biological** special-status species or other resource survey of future potentially sensitive biological X X Ongoing contractor-determined resources were observed. The staging areas. agency-approved Qualified Biologist will continue to survey ahead of the initiation of activities at planned staging areas as the Project moves into new construction areas. The agency-approved Qualified Biologist has periodically monitored the project limits to evaluate the **BIO-1i: Minimize impacts** presence of Monarch butterfly on Monarch butterfly Χ X Ongoing overwintering sites. No Monarch overwintering sites. butterfly overwintering sites have been observed on the Project to date. **BIO-1**i: Avoid nesting birds To be completed during Project and bats during vegetation X Upcoming operation. maintenance. Not applicable. Subsequent habitat **BIO-2: Implement** assessment and avoidance of serpentine bunchgrass Communication Hill eliminated any Χ Χ Χ Complete avoidance and potential to affect serpentine revegetation measures. bunchgrass. This measure is no longer needed.

Reporting								
Mitig		gatio	n Tim	ing				
Mitigation Measure	Pre- Construction	Construction	Post- Construction	Operation	Status	Status Notes		
BIO-3: Avoid or compensate for impacts on wetlands and waters.	x	x	x		Complete	The JPB has compensated for unavoidable wetland impacts by purchasing adequate credits from a wetlands mitigation bank approved by USACE and SFRWQCB.		
BIO-5: Implement Tree Avoidance, Minimization, and Replacement Plan.	x	X	x		Ongoing	Tree removal and pruning activities were initiated in August 2017 under the guidance of the BBI Arborist, and in accordance with the Tree Avoidance, Minimization, and Replacement Plan. Tree Removal and Pruning status is provided to the JPB on a weekly basis.		
BIO-6: Pay <i>Santa Clara Valley Habitat Plan</i> land cover fee (if necessary).	x				Complete	Not applicable. The SCVHP does not apply to the Project because TPS2, Option 1 was not selected and OCS does not extend to Communication Hill. This measure is not needed.		
CUL-1a: Evaluate and minimize impacts on structural integrity of historic tunnels.	x				Upcoming	To be implemented prior to construction in tunnels.		
CUL-1b: Minimize impacts on historic decorative tunnel material.	x				Upcoming	To be implemented prior to construction in tunnels.		

#### **Monthly Progress Report**

Reporting	Miti	gatio	n Tim	ing		
Mitigation Measure	Pre- Construction	Construction	Post- Construction	Operation	Status	Status Notes
CUL-1c: Install project facilities in a way that minimizes impacts on historic tunnel interiors.	x				Upcoming	To be implemented prior to construction in tunnels.
CUL-1d: Implement design commitments at historic railroad stations	x				Complete	The Qualified Architectural Historian completed and submitted the HABS Level III documents to the JPB for all seven of the historic stations. Pole placement has been designed to minimize the visual impact to historic stations and all design changes are reviewed by the Environmental Compliance Lead to ensure the mitigation measure is being implemented as the design of the project progresses.
CUL-1e: Implement specific tree mitigation considerations at two potentially historic properties and landscape recordation, as necessary.	х	x			Complete	It was determined that the project is not acquiring any ROW at either of the subject properties so all tree effects would be within the JPB ROW. Therefore, the APE does not include these two historic properties. This measure is no longer needed.

**Mitigation Timing** Construction Construction Sonstruction Operation Post-**Status Notes Mitigation Measure Status** This measure is being implemented as described during the design process and will be incorporated into the final design. The four bridges that are included in the MMRP are rail bridges crossing over another feature. Design of the OCS system is **CUL-1f: Implement historic** bridge and underpass X Ongoing taking into account that there are design requirements. requirements that restrict the design. Thus far, the designs for Construction Segments 2 & 4 are in process and designs are not yet complete. The D-B will forward to the Architectural Historian once complete. CUL-2a: Conduct an archaeological resource Periodic inspections of ground survey and/or monitoring surface areas along the alignment, in of the removal of pavement conjunction with cultural monitoring or other obstructions to as-needed of project activities in X Ongoing determine if historical culturally sensitive areas are ongoing. The Archaeological Final resources under CEQA or unique archaeological Report will be provided at the resources under PRC conclusion of construction activities. **21083.2** are present. Exploratory trenching and subsurface testing of all potentially culturally sensitive areas occurred prior to the **CUL-2b: Conduct** exploratory trenching or initiation of construction activities in coring of areas where those areas. The results will be subsurface project included in the Archaeological Final X Ongoing disturbance is planned in Report. No cultural resources those areas with "high" or requiring the development of a "very high" potential for treatment plan were observed. A buried site. Native American monitor has been present for all exploratory trenching and subsurface testing work.

**Mitigation Timing** Construction Construction Sonstruction Operation Post-**Status Notes Mitigation Measure Status** Exploratory trenching and subsurface testing of all potentially culturally sensitive areas occurred prior to the initiation of construction activities in **CUL-2c: Conduct limited** subsurface testing before those areas. The results will be performing groundincluded in the Archaeological Final X Ongoing disturbing work within 50 Report. No cultural resources meters of a known requiring the development of a treatment plan were observed. A archaeological site. Native American monitor has been present for all exploratory trenching and subsurface testing work. Exploratory trenching and subsurface testing of all potentially culturally sensitive areas occurred prior to the **CUL-2d: Conduct** initiation of construction activities in exploratory trenching or those areas. The results will be coring of areas within the included in the Archaeological Final three zones of special Χ Ongoing Report. No cultural resources sensitivity where requiring the development of a subsurface project treatment plan were observed. A disturbance is planned. Native American monitor has been present for all exploratory trenching and subsurface testing work. CUL-2e: Stop work if cultural resources are No prehistoric or historic-period Χ Χ Ongoing cultural materials have been encountered during observed during cultural monitoring. ground-disturbing activities. **CUL-2f: Conduct** Cultural monitoring as-needed of archaeological monitoring project activities in culturally sensitive of around-disturbing X Ongoing areas is ongoing. The Archaeological activities in areas as Final Report will be provided at the determined by JPB and conclusion of construction activities. SHPO.

Reporting	Miti	gatio	n Tim	ing		
Mitigation Measure	Pre- Construction	Construction	Post- Construction	Operation	Status	Status Notes
CUL-3: Comply with state and county procedures for the treatment of human remains discoveries.		X			Ongoing	No human remains have been observed to date on the Project.
EMF-2: Minimize EMI effects during final design, Monitor EMI effects during testing, commission and operations, and Remediate Substantial Disruption of Sensitive Electrical Equipment.	x	x	x		Ongoing	The design requirements indicated in the measure are being implemented through the final design as described. Designs are submitted and reviewed/commented on by JPB. Monitoring EMI effects will occur post construction.
GEO-1: Perform a site- specific geotechnical study for traction power facilities.	x				Ongoing	The design requirements indicated in the measure are being implemented through the final design as described. Geotechnical studies and results are submitted to JPB as completed.
GEO-4a: Identification of expansive soils.	x				Ongoing	The design requirements indicated in the measure are being implemented through the final design as described. Geotechnical studies and results are submitted to JPB as completed.

Reporting	Miti	gatio	n Tim	ing		
Mitigation Measure	Pre- Construction	Construction	Post- Construction	Operation	Status	Status Notes
GEO-4b: Mitigation of expansive soils.	x				Ongoing	The design requirements indicated in the measure are being implemented through the final design as described. Geotechnical studies and results are submitted to JPB as completed.
HAZ-2a: Conduct a Phase II Environmental Site Assessment prior to construction.	x				Complete	A Phase II Environmental Assessment was completed prior to construction by the JPB consultant, and the results were provided to BBI, and the required mitigation is being implemented prior to the initiation of construction activities.
HAZ-2b: Implement engineering controls and best management practices during construction.	x	X			Ongoing	Field activities are being monitored daily for significant color changes or odors which may indicate contamination.
HYD-1: Implement construction dewatering treatment, if necessary.	x	X			Ongoing	Facilities & BMPs are in place to deal with this requirement should it arise in the OCS foundations.
HYD-4: Minimize floodplain impacts by minimizing new impervious areas for TPFs or relocating these facilities.	x				Ongoing	The design requirements indicated in the measure are being implemented through the final design as described. The TPFs in Construction Segments 2 & 4 are currently in final design and design for TPFs in Construction Segments 1 & 3 has begun. The design minimizes hardscape only to required structure foundations; yard areas are to receive a pervious material.

Reporting	Miti	gatic	n Tim	ing		
Mitigation Measure	Pre- Construction	Construction	Post- Construction	Operation	Status	Status Notes
HYD-5: Provide for electrical safety at TPFs subject to periodic or potential flooding.	x			х	Ongoing	The design requirements indicated in the measure are being implemented through the final design as described. The TPFs in Construction Segments 2 & 4 are currently in final design and design for TPFs in Construction Segments 1 & 3 has begun. The design plan currently raises the TPFs above the floodplain.
HYD-7: Implement sea level rise vulnerability assessment and adaptation plan.				x	Ongoing	The JPB has initiated this measure and preparation of the sea level rise vulnerability assessment and adaptation plan is underway.
NOI-1a: Implement Construction Noise Control Plan.	x	x			Ongoing	The Noise and Vibration Control Plan has been submitted and is being implemented. Field activity is monitored per the Plan. If allowable noise levels are near or exceed allowable noise levels, mitigation such as blankets are used from that point forward.
NOI-1b: Conduct site- specific acoustical analysis of ancillary facilities based on the final mechanical equipment and site design and implement noise control treatments where required.	x				Ongoing	The design requirements indicated in the measure are being implemented through the final design as described. Design is still in process and a noise study is currently being performed.
NOI-2a: Implement Construction Vibration Control Plan.	x	x			Ongoing	The Noise and Vibration Control Plan has been submitted and is being implemented. Field activity is monitored per the Plan.

**Mitigation Monitoring and** 

Reporting

Reporting	Miti	gatio	n Tim	ing		
Mitigation Measure	Pre- Construction	Construction	Post- Construction	Operation	Status	Status Notes
PSU-8a: Provide continuous coordination with all utility providers.	х	x			Ongoing	The design requirements indicated in the measure will be implemented through the final design as described. Coordination with utility providers is ongoing and there have not been any service interruptions thus far.
PSU-8b: Adjust OCS pole foundation locations.	x				Ongoing	The design requirements indicated in the measure are being implemented through the final design as described.
PSU-8c: Schedule and notify users about potential service interruptions.	x	X			Ongoing	The design requirements indicated in the measure are being implemented through the final design as described. There have not been any service interruptions thus far.
PSU-9: Require application of relevant construction mitigation measures to utility relocation and transmission line construction by others.	х	x			Ongoing	JPB has initiated coordination with PG&E regarding transmission line construction. PG&E is currently raising overcrossing lines in Segment 2.
TRA-1a: Implement Construction Road Traffic Control Plan.	x	x			Ongoing	The D-B has begun traffic control design and permit applications with cities in Segments 2 and 4. Designs have been completed and approved for all cross-over bridges in Segments 2 and 4.
TRA-1c: Implement signal optimization and roadway geometry improvements at impacted intersections for	х	X			Upcoming	This measure has not started

Reporting	N/1:4:	astic	n Tim	inc		
Mitigation Measure	Pre-	Construction	Post- Construction	Operation	Status	Status Notes
the 2020 Project Condition.						
TRA-2a: Implement construction railway disruption control plan.	x	x			Ongoing	Minimization of railway disruption is being coordinated by the Site Specific Work Plan. A Construction Railway Disruption Control Plan was prepared to document the measures that are being implemented.
TRA-3b: In cooperation with the City and County of San Francisco, implement surface pedestrian facility improvements to address the Proposed Project's additional pedestrian movements at and immediately adjacent to the San Francisco 4th and King Station.	x	x	x		Upcoming	This measure has not started.
TRA-4b: Continue to improve bicycle facilities at Caltrain stations and partner with bike share programs where available following guidance in Caltrain's Bicycle Access and Parking Plan.				x	Ongoing	The JPB adopted the Caltrain Bicycle Parking Management Plan in November 2017, and staff have been working to implement the Plan's recommendations to improve wayside bike parking facilities along the corridor. Staff have also been coordinating with local jurisdictions that have launched bikeshare pilot programs to safely site bicycles near Caltrain stations.

**Mitigation Timing** Pre-Construction Construction Sonstruction Operation Post-**Status Notes Mitigation Measure Status NOI-CUMUL-1: Implement a** phased program to reduce cumulative train noise along the Caltrain corridor This measure will be implemented Χ Upcoming as necessary to address during project operation. future cumulative noise increases over FTA thresholds **NOI-CUMUL-2: Conduct** project-level vibration analysis for Blended CHSRA is conducting this analysis System operations and as part of the EIR/EIS for the San X In Progress implement vibration Francisco to San Jose section. reduction measures as necessary and appropriate for the Caltrain corridor TRA-CUMUL-1: Implement a phased program to provide traffic This measure will be implemented improvements to reduce X Upcoming during project operation. traffic delays near at-grade crossings and Caltrain stations TRA-CUMUL-2: Implement technical solution to allow Not applicable. SFMTA has elected electric trolley bus transit to not electrify the 16<sup>th</sup> Street X Complete across 16<sup>th</sup> Street without crossing. This measure no longer **OCS** conflicts in applies. cooperation with SFMTA. Mitigation Measure TRA-CUMUL-3: As warranted, Caltrain and freight This measure will be implemented

operators will partner to

provide Plate H clearance as feasible between San Jose and Bayshore.

Upcoming

X

during project operation.