

Bike Board First Pilot Program

Bicycle Advisory Committee 1/18/2018 Rail Operations



Agenda

- I. Background
- **II.** Pilot Description
- **III. Pilot Findings & Challenges**
- **IV. Next Steps**
- V. Questions

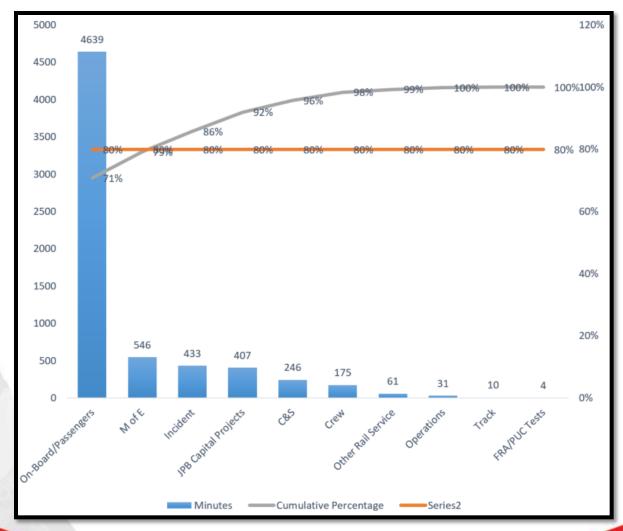


Delay Minutes by Type

| Calendar Year 2017 | | |
|---|----------------|--------------|
| <u>Type</u> | <u>Minutes</u> | Percentage |
| C&S | 1688 | 2% |
| Commercial Outage | 13 | Less than 1% |
| Crew | 2188 | 2.6% |
| FRA/PUC Tests | 176 | Less than 1% |
| Incident | 10012 | 11.9% |
| JPB Capital Projects | 3305 | 3.9% |
| MofE | 6774 | 8% |
| On-Board/Passengers (Bikes, Luggage, PNAs) | 55465 | 66% |
| Operations | 620 | Less than 1% |
| Other Rail Service | 2355 | 2.8% |
| Track | 384 | Less than 1% |
| Vandalism | 65 | Less than 1% |
| Weather/Nature | 864 | 1% |
| Grand Total 83909 Minutes of Delay | | |

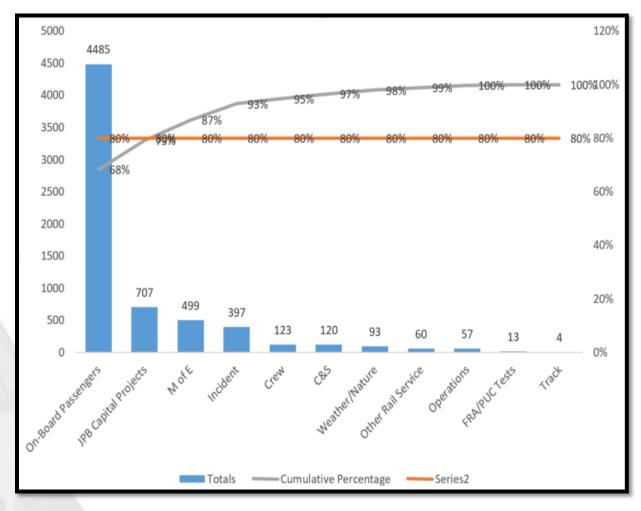


November Delays





December Delays





Pilot Description

Pre-Implementation Data Review

- Top Station Bike Delays
- On Site Observations
- **Pilot Stations**
- Mountain View
- Sunnyvale
- Redwood City



Pilot Description

Implementation

- TASI & JPB Representatives on the platforms to inform passengers prior to train arriving
- Live/Automated Messages on Station Intercom System
- VMS Messages
- Conductors and Assistant Conductors on the platforms





Pilot Description

Duration

- Initial Kickoff through last three weeks in December 2017
- Discussing adjustments for future



Initial Findings & Challenges

Findings

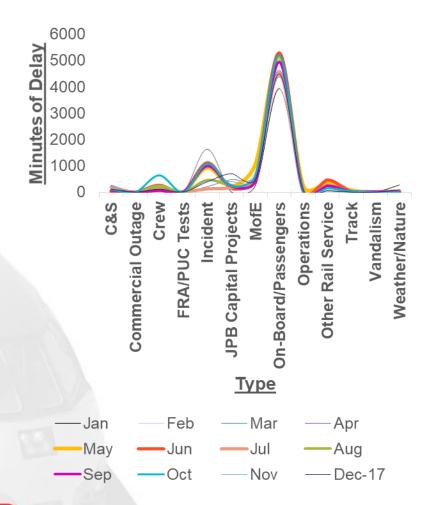
- October Bike Delay Minutes: 1369
- November Bike Delay Minutes: 1437
- December Bike Delay Minutes: 1352

Challenges

- Participation
- Communication
- Holiday and cold-weather season



Calendar Year 2017



| On-Board/Passengers | | |
|----------------------------|---------|--|
| Month | Minutes | |
| Jan | 3926 | |
| Feb | 3953 | |
| Mar | 4380 | |
| Apr | 4424 | |
| May | 5115 | |
| Jun | 5287 | |
| Jul | 4545 | |
| Aug | 4942 | |
| Sep | 4571 | |
| Oct | 5192 | |
| Nov | 4645 | |
| Dec | 4485 | |
| | | |



Next Steps

- Run pilot in April for one month at same three stations
- Change methodology
- Collect hard data
- Use venues such as Twitter, Facebook and Caltrain website to promote process, in conjunction to existing apparatuses
- Examine possibility of increasing manpower for pilot implementation





12

QUESTIONS?