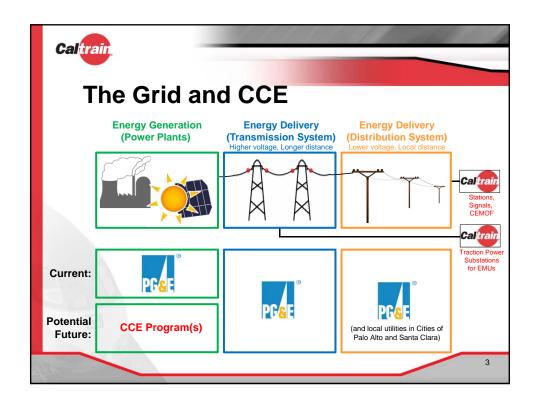


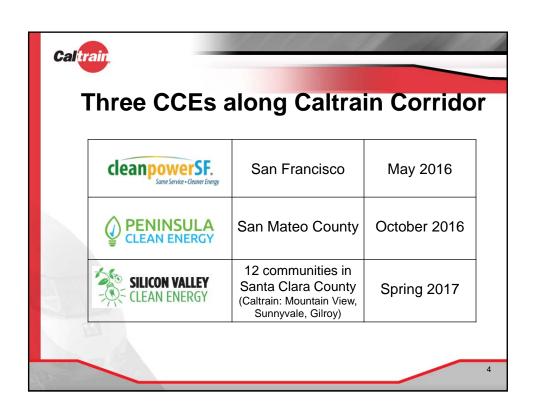


Community Choice Energy (CCE) Programs: Motivation

- Enable local municipalities to aggregate power demand and procure electricity on behalf of their communities
- Allow more local control over cost and source of electricity supply
- Aim to provide higher-renewable, lower-greenhouse gas emissions electricity

2







Community Choice Energy (CCE) Programs: Administrative

- Customers are automatically enrolled into CCE
- Customers can "opt-out" back to PG&E at any time; administrative fee applies after initial enrollment period
- PG&E continues to provide electricity delivery, line maintenance, repairs, customer service, and billing

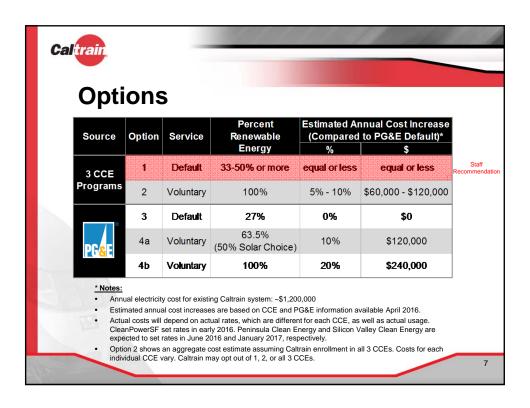


Caltrain

Options

- 1. Stay enrolled in CCEs, at default 33+% renewable
- 2. Stay enrolled in CCEs, choose 100% renewable
- 3. Opt-out back to PG&E, at default 27% renewable
- 4. Opt-out back to PG&E, choose 50+ or 100% renewable

6



Next Steps June 2016 | Present formalized recommendations for Board action 2016 | Conduct Technical Evaluation Early 2017 | Update Board 2018 | Evaluate 1 year actual CCE billing data; update Board

Caltrain

Technical Evaluation Criteria

- Reliability
 - Generation / supply
 - Infrastructure / grid
- Environmental benefits
 - % renewable
 - % greenhouse gas emissions-free
- Cost
- Administrative procedures
- Compatibility with electrified Caltrain
- · Other?

9

