# Adoption of Caltrain FY23-28 Short-Range Transit Plan

**Work Program-Legislative-Planning Committee** 

November 16, 2022





## Agenda

- Purpose, Requirements, and Deliverables
- Key Operations-Related Changes Since Pandemic
- Scenarios Overview
- Next Steps



## Purpose, Requirements, and Deliverable

- The Metropolitan Transportation Commission (MTC), in cooperation with the Federal Transit Administration (FTA) Region IX office, requires public transit operators in the region that are FTA grantees to prepare and regularly update a Short-Range Transit Plan (SRTP), as input to regional transportation planning and programming activities.
- MTC has required all of the region's transit operators to submit a Board-adopted SRTP by December 29, 2022.
- Adoption of the SRTP today will ensure Caltrain complies with MTC's requirements and remains eligible for funding.

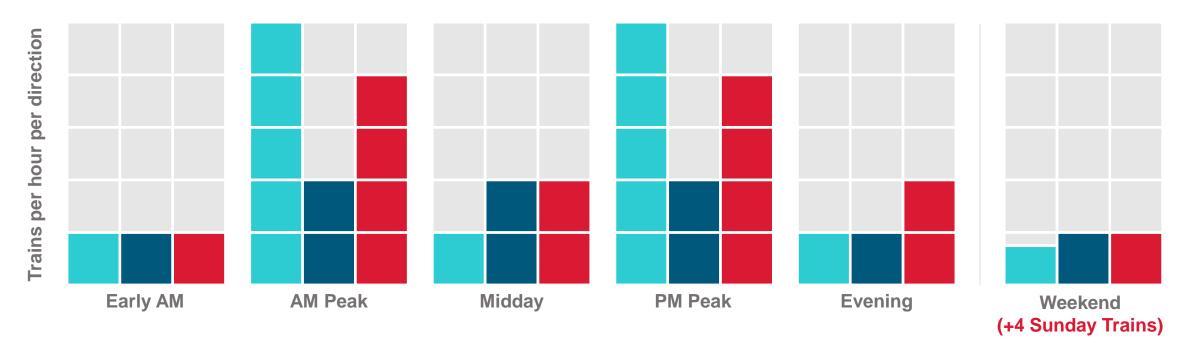


## Purpose, Requirements, and Deliverable

MTC Requirements	Previous Caltrain SRTPs	2022 Caltrain SRTP
Time horizon	10-year	5-year
Operations plan	Yes	Yes
Operating scenarios	No	Yes – three MTC scenarios + one Caltrain scenario
Capital plan	Yes	No
Budgets must balance	Yes	No
Service and ridership overview	Yes	Yes
Other requirements	Goals, Strategies, Fleet Index, etc.	Pre-pandemic service vs. current service; key operating statistics by Scenario
Deliverable	~100 page document	~25 page document

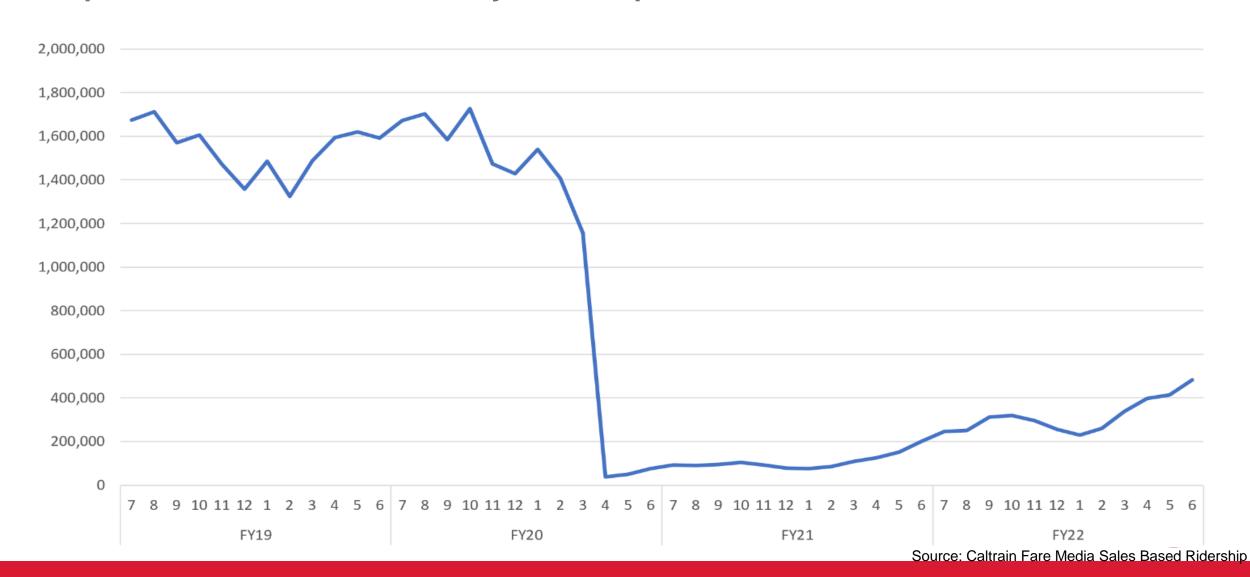
#### **Recent Service Changes**

Caltrain adjusted its service numerous times since the start of the pandemic. Current service, shown in red, has been in place since fall 2021 and offers an expanded peak period and evening frequency as well as adjusted stopping patterns. Sunday service expanded to match Saturday Service.

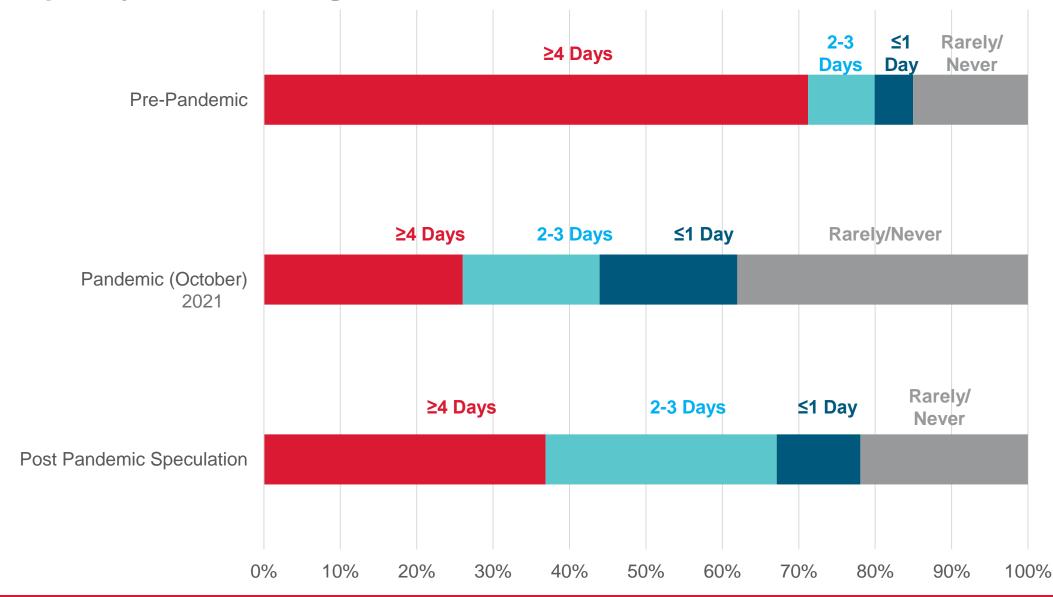


Pre-Pandemic Service: 92 trains per day (tpd) | Spring/Summer 2021 Service: 70tpd | Fall 2021 - Present Service: 104tpd

#### **Pre-pandemic and Recent Monthly Ridership**



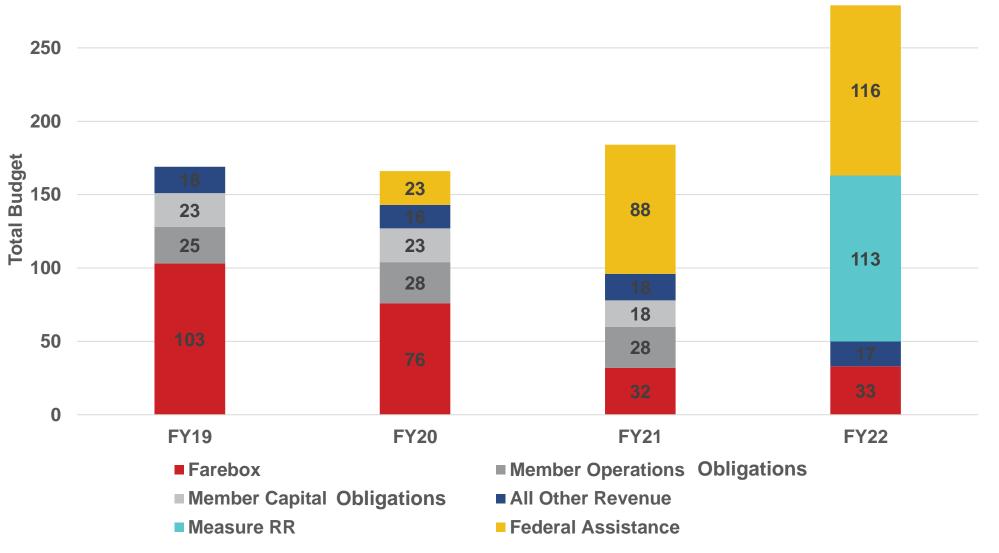
**Frequency of Commuting** 



Source: Caltrain Ridership Survey Fall 2021



Change in Operating and Capital Funding Sources, FY19-FY22



Caltrair

## SRTP FY23-28: MTC Scenarios 1-3

- MTC provided three operating scenarios with operating budget amounts based on FTA data from FY19 with the addition of Measure RR revenue (passed by voters in 2020).
  - Within each of these operating budget maximums, MTC asked how much train service could be provided by Caltrain.
- These three MTC scenarios do not show Caltrain's anticipated costs and revenue for the levels of service in each scenario for FY24-28.
  - These three MTC scenarios do not align with Caltrain's current financial projections.

 All scenarios do not show the railroad's significant and separate long-term capital program needs.

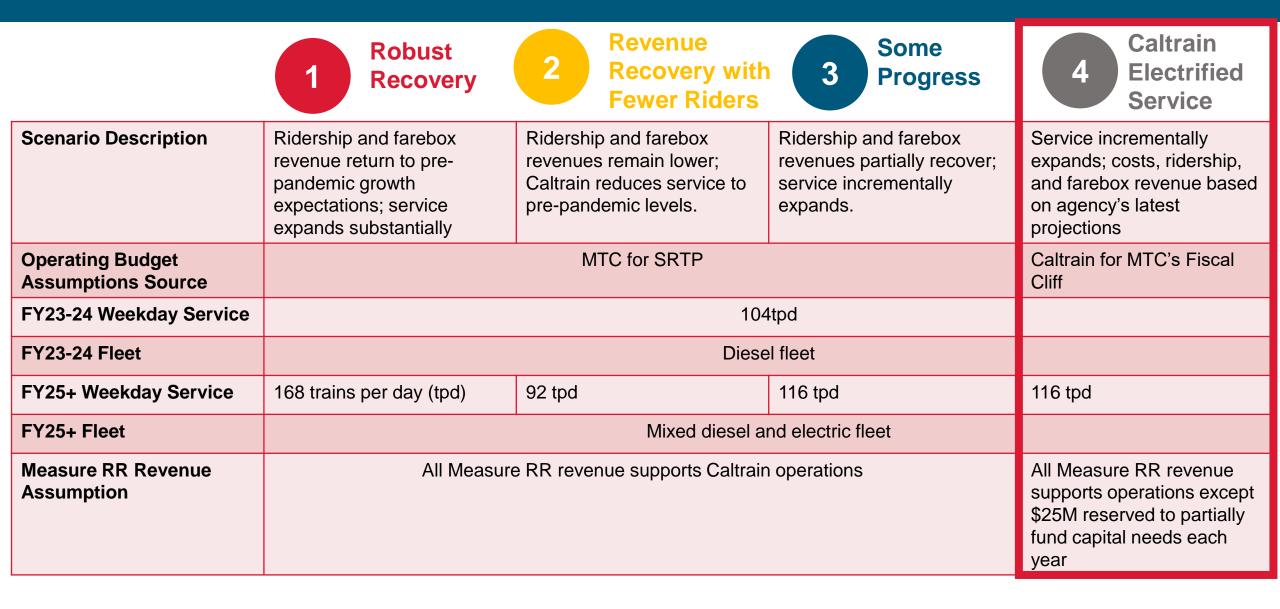


## SRTP FY23-28: Scenario 4

- Caltrain developed a fourth scenario the Caltrain Electrified Service Scenario - based on internal updated financial projections.
- Fundamental challenges with MTC's three scenarios:
  - They did not include capital plans.
  - They did not distinguish between operating costs and revenues – simply provided a total operating budget amount.
- Scenario 4 presents a more complete financial picture of the railroad's planned operations – with forecasted costs and revenues.
  - Used for a separate MTC exercise in September 2022 regarding the regional "fiscal cliff" for transit operators.
  - Does *not* show the railroad's significant and separate long-term capital program needs.



## **SRTP Scenarios**



## Scenario 4: Interplay between Operating and Capital

In prior years, Caltrain's operating and capital budgets were highly siloed based on funding source. With Measure RR, the two budgets have become more interlinked:

#### Measure RR

Scenario 4 projections assume \$25 million annually out of approximately \$100 million total from Measure RR dedicated to capital budget

Currently, these funds are needed in the capital budget to support basic state of good repair and routine capital expenditures as well as to match federal funds



## Scenario 4: Projected Deficits (in \$ millions)

Scenario 4 – Caltrain Electrified Service	FY23	FY24	FY25	FY26	FY27	FY28
Total Projected Revenue	179	170	180	193	201	210
Total Projected Expenditures	179	195	229	240	252	265
Projected Deficits	0	-25	-49	-47	-51	-55
Level of Weekday Train Service	104tpd	104tpd		116tp	od	

#### **Assumptions:**

- Reserves a portion of Measure RR for capital needs: \$16M in FY24, \$25M in FY25 FY28 to support
  upcoming capital needs.
- Excludes operating member obligations, low carbon fuel credits, and increased debt service for Measure RR bonds; assumes no future fare increases.
- Does not include potential future increased annual cost for any additional new financing that may be needed to support Electrification project.

## **SRTP Scenarios**

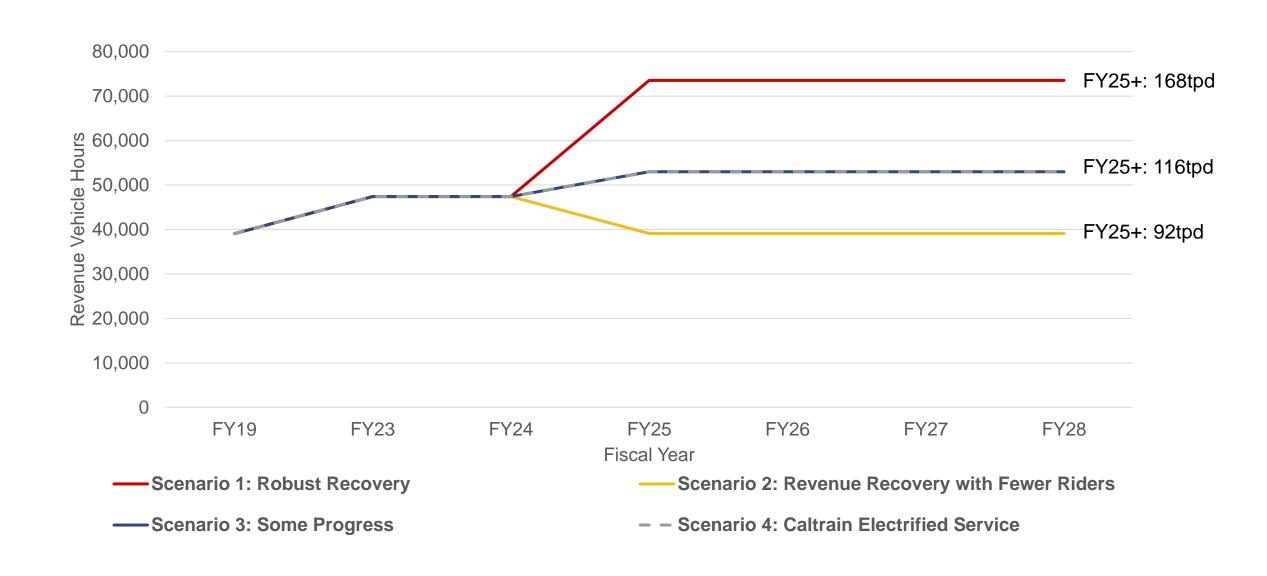
	1 Robust Recovery	Revenue Recovery with Fewer Riders	Some Progress	Caltrain Electrified Service	
Scenario Description	Ridership and farebox revenue return to prepandemic growth expectations; service expands substantially	Ridership and farebox revenues remain lower; Caltrain reduces service to pre-pandemic levels.	Ridership and farebox revenues partially recover; service incrementally expands.	Service incrementally expands; costs, ridership, and farebox revenue based on agency's latest projections	
Operating Budget Assumption Source	MTC for SRTP			Caltrain for MTC's Fiscal Cliff	
FY23-24 Weekday Service	104tpd				
FY23-24 Fleet	Diesel fleet				
FY25+ Weekday Service	168 trains per day (tpd)	92 tpd	116 tpd	116 tpd	
FY25+ Fleet	Mixed diesel and electric fleet				
Measure RR Revenue Assumption	All Measure RR revenue supports Caltrain operations			All Measure RR revenue supports operations except \$25M reserved to partially fund capital needs each year	

## Key Differences: Operating Budget (in \$ millions)

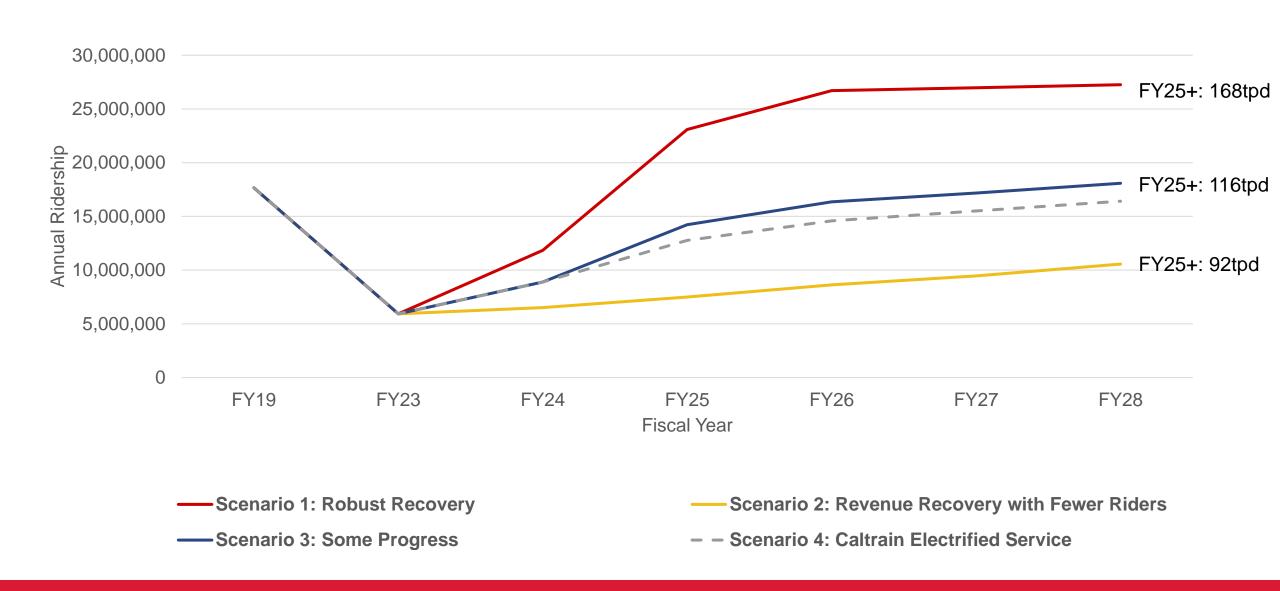
#### Scenarios 1-3: Amount of Annual Operating Budgets Provided by MTC (Assumed to Balance Costs/Revenues)

MTC SCENARIO	FY19	FY23	FY24	FY25	FY26	FY27	FY28
Scenario 1: Robust Reco	overy						
Annual Operating Budget Amount from MTC	147	179	273	281	288	294	300
Level of Train Service	92 tpd	104 tpd	104 tpd		168 tpd		
Scenario 2: Revenue Re	covery with Fev	ver Riders					
Annual Operating Budget Amount from MTC	147	179	216	222	228	233	237
Level of Train Service	92 tpd	104 tpd	104 tpd		92 tpd		
Scenario 3: Some Progre	ess						
Annual Operating Budget Amount from MTC	147	179	232	239	244	249	255
Level of Train Service	92 tpd	104 tpd	104 tpd	116 tpd			

## Key Differences: Revenue Vehicle Hours



## Key Differences: Ridership



## **Next Steps**

#### **SRTP Next Steps:**

- Staff recommend that WPLP recommend the Board adopt the SRTP on December 1, 2022
- Staff will submit the adopted SRTP to MTC by December 29, 2022

#### **On Financial Projections:**

- Caltrain staff will continue to update and refine financial projections for Caltrain operations as part of the FY24-25 budget process, to be presented at a planned Spring 2023 Board workshop
- Caltrain staff is commencing the CIP process to identify long-term capital plan



## Thank you!

FOR MORE INFORMATION

WWW.CALTRAIN.COM

