#### Caltrain Electrification Update

Sunnyvale Council Meeting November 13, 2018

Callod



Caltrain



### Agenda


- Caltrain System Overview
- Project Overview
- Electric Train Design
- Sunnyvale Construction Activities
- Questions

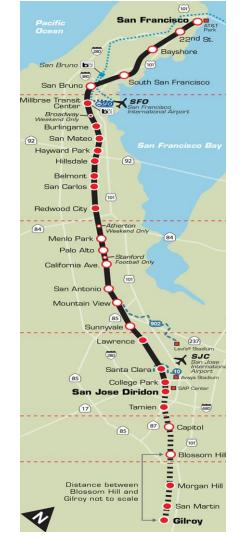






#### **Caltrain System**



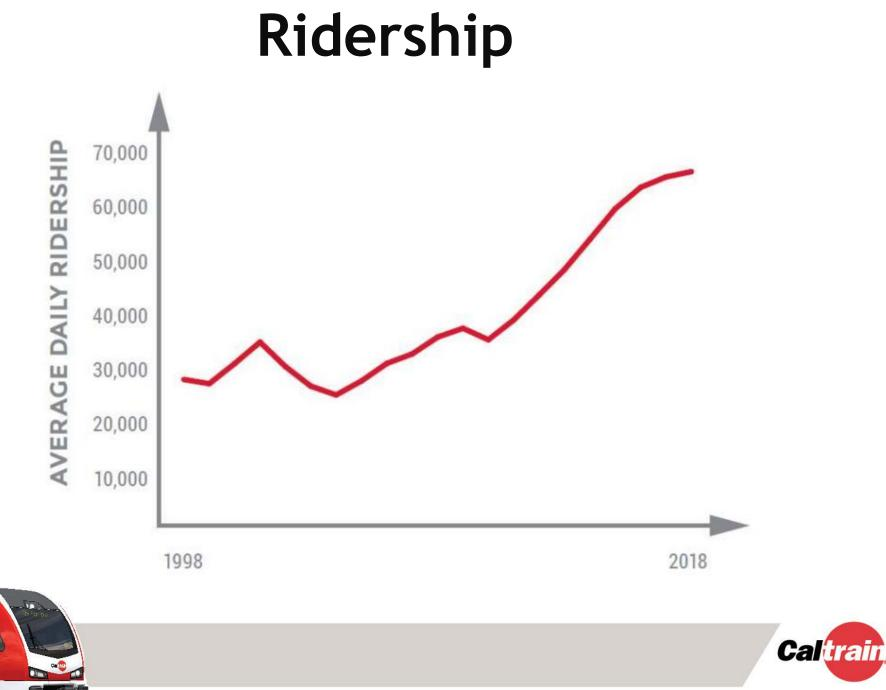


- 32 Stations Gilroy to San Francisco
- 92 Weekday Trains
- At-Grade Crossings, viaducts, and bridges
- Intermodal Connections
- Bike Commuters











#### At Capacity Today







Bi-directional commute with riders standing on trains going southbound and northbound

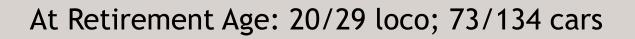




#### **Aging Fleet**

SERIES	QUANTITY	NUMBER OF SEATS	YEAR OF MANUFACTURE	MAKE	RETIRE DATE
Locamotives					
F40 PH-2	5	na	1985	GM - EMD	2015
F40PH-2-CAT	15	na	1985-1987	GM - EMD	2015-2017
F40 PH-2C	3	na	1998	Boise Locomotiv	e 2028
MP36PH-3C	6	na	2003	Motive Power	2033
Passenger Cars					
Gallery Trailer	26	142	1985-1987	Nippon Sharyo	2015-2017
Gallery Trailer	16	148	1985-1987	Nippon Sharyo	2015-2017
Gallery Trailer	14	120	1999-2000	Nippon Sharyo	2030
Gallery Cab (Bike)	10	108	1985-1987	Nippon Sharyo	2015-2017
Gallery Cab (Bike)	6	78	1999-2000	Nippon Sharyo	2030
Gallery Cab (Bike)	21	97	1985	Nippon Sharyo	2015
Bi-Level Trailer*	16	149	1997	Bombardier	2027
Bi-Level Trailer	9	144	2002	Bombardier	2032
Bi-level Trailer (Bike)	2	114	2002	Bombardier	2032
Bi-level Trailer (Bike)	5	114	2001-2002	Bombardier	2031-2032
Bi-level Trailer (Bike)	2	114	2008	Bombardier	2038
Bi-level Trailer (Bike)	1	127	2002	Bombardier	2032
Bi-Level Trailer	6	140	2008	Bombardier	2038

\*Trailers recently acquired from Metrolink with refurbishment ongoing.







# **Regional Transportation Needs**

- US 101 and Interstate 280 Congested
- Corridor supports growing economy
- 75% Caltrain riders commute to work
- 60% are choice riders





### **Project Description**

Area	Project	Service
51 miles	Electrification:	Up to 79 mph
San Francisco to San Jose (Tamien Station)	<ul> <li>Overhead Contact System (OCS)</li> <li>Traction Power Facilities</li> <li>Electric Trains</li> <li>75 percent of fleet</li> </ul>	<ul> <li>Service Increase</li> <li>6 trains / hour / direction</li> <li>More station stops / reduced travel time</li> <li>Restore Atherton &amp; Broadway service</li> <li>Mixed-fleet service (interim period)</li> <li>Continue tenant service</li> <li>ACE, Capital Corridor, Amtrak, Freight</li> </ul>







#### **Service Benefits**

Metric	Today	PCEP		
Example Baby Bullet Train				
Retain 5-6 stops	60 minutes	45 minutes		
Retain SF to SJ 60 minutes	6 stops	13 stops		
Example Redwood City Station				
Train stops / peak hour	3	5		

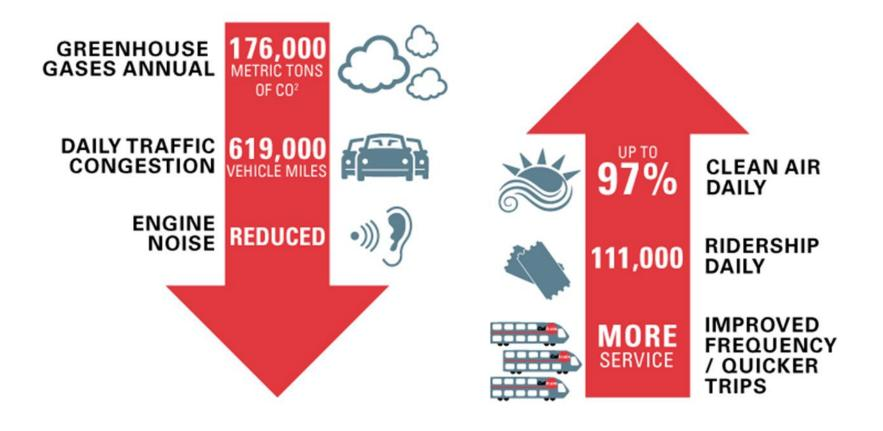


Note: Prototypical Train and Schedule





# Key Regional Benefits (2040)





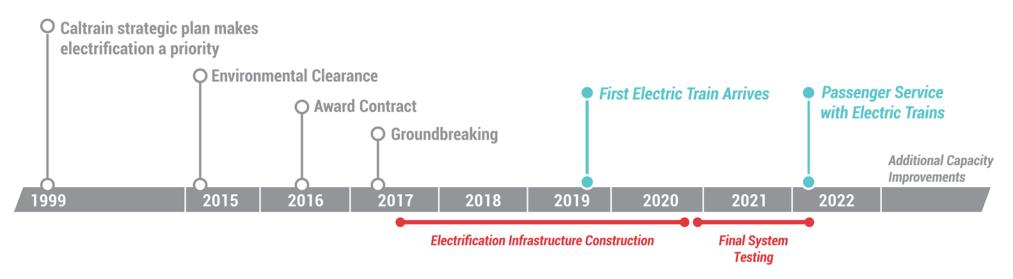
Note: 2013 BAC Report, generates \$2.5B economic activity and 9,600 jobs





#### Schedule

#### **MILESTONES**



\*Please keep in mind that testing and construction will overlap as each Segment will be tested individually, prior to final system testing.



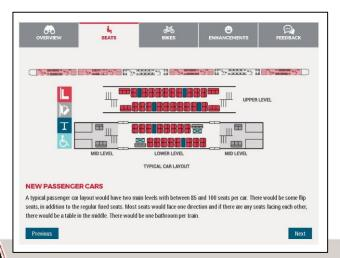
Note: Schedule Subject to Change





#### **Electric Train**

- 2016 Capacity Board Decision (bike to seat ratio, onboard bathrooms, upper doors 'not precluded')
- 2017 Design Progressing w/ Additional Public Input
  - Completed: Exterior design, Seat colors, Bike Storage, ADA restroom
- 2019 Virtual Reality 360 Tour

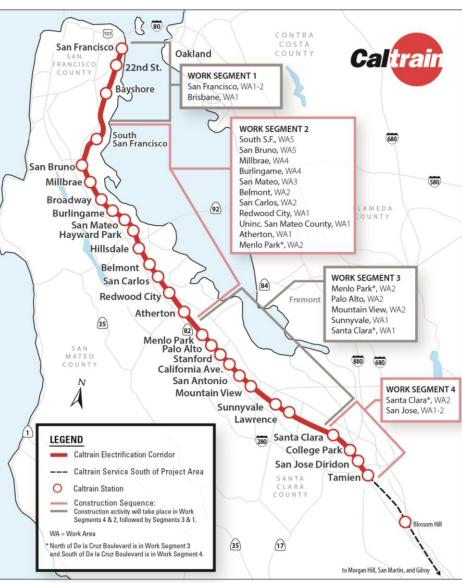






# **Cal** Mod Construction Phasing

- 51 Miles Corridor
- 4 Work Segments
- 3,000 Poles
- 10 Traction Power Facilities







#### Sunnyvale – Work Segment 3



Sunnyvale Work Area 4 miles





#### **Field Work Status**

Pre-Construction Work Completed	<ul> <li>Utility Survey</li> <li>Geotechnical Investigations</li> <li>Disposal of Soil from Geotechnical Investigations</li> <li>Soil Resistivity Testing</li> <li>Site Surveys</li> <li>Signal Cable Inspections</li> </ul>
Pre-Construction Work In Progress	<ul><li>Foundation Potholing</li><li>Tree Pruning and Removal</li></ul>
Future Work	<ul> <li>Foundation Installation</li> <li>Overhead Contact System Pole Installation</li> <li>Overhead Contact System Wire Installation</li> <li>Paralleling Station</li> </ul>







# **Future Construction Activities**

#### Sunnyvale

Date	Work Activity	Expected Duration*
Summer/Fall 2018	Potholing	2-3 months
Fall 2018	Tree Pruning/Removal	2-3 months
Early 2019	Paralleling Station Construction	4-6 months
Summer/Fall 2019	Pole/Wire Installation	4-5 months
Summer/Fall 2019	Foundation Installation	2-4 months



\*Expected duration indicates first and last day of activity. Number of actual work days will be fewer.





#### Potholing

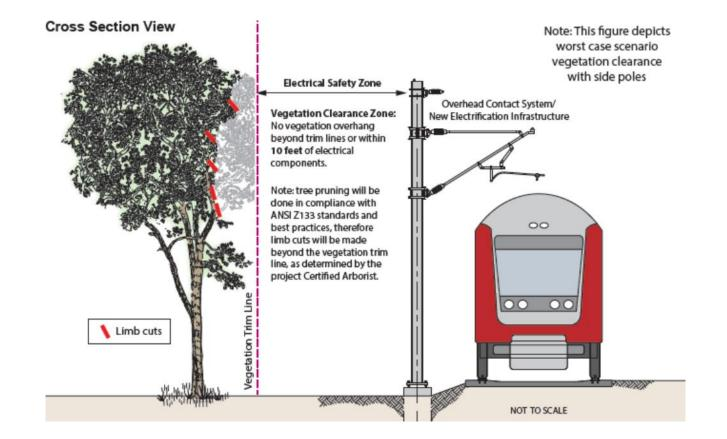


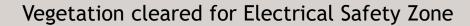
Approx. 325 Potholes Sunnyvale





#### **Tree Pruning and Replacement**





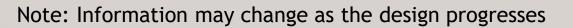




#### City of Sunnyvale: Tree Pruning and Replacement Plan

City of Sunnyvale				
	Caltrain Right of Way	Public Property	Private Property	
Trees Removed	85	1	45	
Trees Pruned >25%	133	2	38	
Trees Pruned <25%	148	5	101	

304 Trees will be replaced per the Sunnyvale Tree Replacement Plan








### Foundation Construction

- Excavation
- Rebar and Anchor Installation
- Electrical Grounding
- Concrete Fill









On Track Equipment





#### **Pole Installation**

- 3,000 Installed throughout Corridor
  - Approx. 250 Poles in Sunnyvale
- Pole Height: 30-45.5'
- Pole Spacing: ~180' apart







#### **Example Pole Types**



Single Track Cantilever

Two Track Cantilever


Portals







#### **Pole Installation**





**Current Pole Installation** 





#### **Stringing Wire**







**On-track Equipment** 





### **Traction Power Facilities**

- 10 Traction Power Facilities Installed throughout Corridor
- Facility Components
  - Transformer
  - Gantries (up to 50')
  - Control House
- Provides electrical power to trains through the Overhead Contact System
- Unmanned secure station







# Paralleling Station 6

- Located at the Sunnyvale Caltrain Station Parking Lot
  - Coordination with City on location during EIR
  - Approx. 21 parking spots permanently taken
- Vegetation Screening will be implemented with review and input from City Staff
- Additional parking spaces needed during construction
- Majority of work done during the day









Layout subject to change as design progresses





#### **Example Paralleling Station**





Example from Amtrak Northeast Corridor





# **Overall Construction Information**

- Work will occur during day and night
- Some 24 hour weekend work
- Crews will utilize acoustical barrier blankets and position lights away from homes
- Dedicated hotline for construction complaints







#### SF Weekend Caltrain Closures

- Weekends Oct 6, 2018 to Late Spring 2019
  - Caltrain service north of the Bayshore Station will be suspended on the weekends
  - Bus service will be provided from Bayshore to 4<sup>th</sup> and King and 22<sup>nd</sup> Street stations
- Weekday service will remain unchanged
- Caltrain service south of Bayshore will remain unchanged
  - Bus schedule available at caltrain.com





### **Public Outreach**

• Subscribe to Weekly Updates

- Visit <a href="http://www.calmod.org/get-involved">www.calmod.org/get-involved</a>

- Additional Community Meetings
  - Pole and Wire Installation
  - Paralleling Station Construction
- Social Media
- Construction Outreach Office







Peninsula Corridor Electrification

SCOTT STREET CLOSURE NOTICE | March 2018

#### Public Outreach

#### **Physical Notices**

#### **Cal**Mod

#### Caltrain Neighbor

e next three months, Caltrain will be performing work on the railroad corridor in your area to improve Caltrain service as pay DAY TIME WORK Peninsula Corridor Electrification Project. The anticipated activities during this time include locating underground utilities 08/28/17 - 09/1/17 soil conditions, inspecting signal/communication equipment, and tree trimming/removal to prepare the corridor for the d operation of modernized transit service. After tree trimming/removal occurs, crews will begin work on the foundatio ANTICIPATED WORK HOURS ad contact system.

C<sub>a</sub>

luction Activit

place during the day and at night. Night activities will occur between 8:00 p.m. and 6:00 a.m. We apologiz CREWS CONDUCTING WORK IN YOUR AREA this may cause. To mitigate noise and other impacts during nighttime activities, the field team will utilize CREWS CONDUCTING WORK IN YOUR AREA TO INSTALL AND TEST FOUNDATION PILES and will position lights away from residential, roadways, and business areas.

project will allow Caltrain to operate quieter, cleaner, more frequent and/or faster train service to m nd improved service will help Caltrain meet the increasing ridership demand and alleviate regiona ric trains are scheduled to be operational in 2021.

convenience you might experience while we work to deliver these critical benefits to our c

Para traducción llama al 1-800-660

ate your patience Instruction

Call

www.caltrain.com/PCEP for weekly construction notice updates. Thank you for your patie

650-399-9659 (B) Caltrain.com/PCEP calmod@caltrain.com





#### **CALMOD CONTACT INFORMATION**

# WEBSITE (a) CalMod.org EMAIL (c) CalMod@caltrain.com PHONE (c) 650-399-9659 800-660-4287 (Toll Free)

OFFICE (2) 2121 S. El Camino, Suite A-100 San Mateo, CA 94403 9 a.m. - 5 p.m. Monday - Friday **FACEBOOK ()** www.facebook.com/caltrain



