

FY2021 3rd and 4th Quarter Operating Budget and Amendment to the FY2021 Capital Budget

JPB Finance Commitee
November 23, 2020
Agenda Item #7



Introduction

Budget Overview

- Measure RR provides much needed breathing room
- Substantial shortfall for FY21
- Adjusted service levels, minimal ridership recovery, continued GoPass
- Implementation of gap closing measures previously discussed with Board



Introduction

Areas of Uncertainty

- Additional federal relief
- Path of the pandemic
- Challenges for FY2022

Options

- Cost containment (beyond existing measures)
- Reprioritization of existing resources
- Leveraging Measure RR



Changes from FY2021 Q1 and Q2 Adopted Budget

	Q1 and Q2 Adopted	Q3 and Q4 Proposed	FY2021 Revised
Revenue	\$39.8	\$40.9	\$80.7
Expense	<u>78.1</u>	66.4	144.5
Surplus (Deficit)	(\$38.3)	(\$25.5)	(\$63.8)
CARES Act	<u>41.5</u>	0	41.5
Adj Surplus (Deficit)	\$3.2	(\$25.5)	(\$22.3)
Reserve	0	0	7.0
Line of Credit Net Surplus	0	0	<u>15.3</u>
(Deficit)	<u>\$3.2</u>	<u>(\$25.5)</u>	<u>\$0</u>



FY21 Revenue Assumptions

FAREBOX

- Extension of Go Pass thru March 2021
- No further reduction in CY2020 Go Pass revenue
- Budget assumes current ridership levels
- Budget assumes 50% reduction in Go Pass revenue at renewal



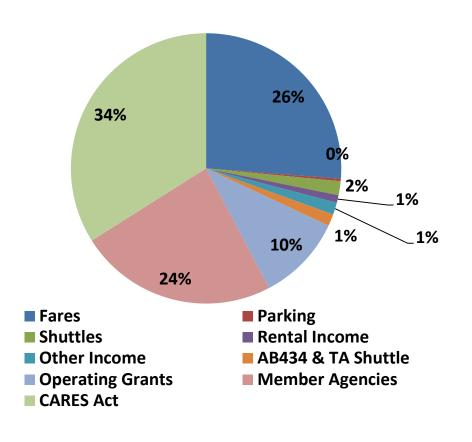
Implementation of Gap Closing Measures

- Savings associated with new service plan and associated staffing levels (~\$1.3 million/month)
- Application of FY21 SRA Funds and prior year carryover (\$5.8 million)
- Deallocation of Capital Budget (\$2.2 million)
- Application of Reserve Fund balances (\$7 million)



FY2021 Proposed Revenues

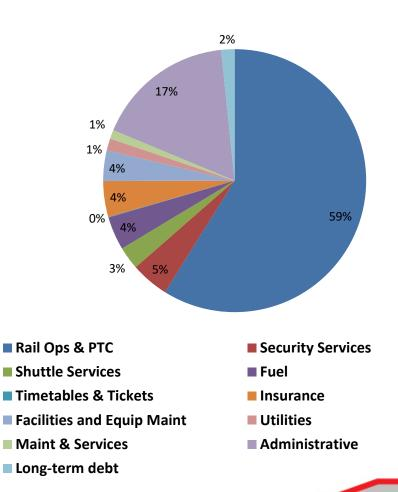
Fares	\$32.0
Parking	0.4
Shuttles	2.0
Rental Income	1.1
Other Income	1.8
AB434 & TA Shuttle	1.8
Operating Grants	12.6
Member Agencies	29.0
CARES Act	<u>41.5</u>
Total Revenue	\$122.2





FY2021 Proposed Expenses

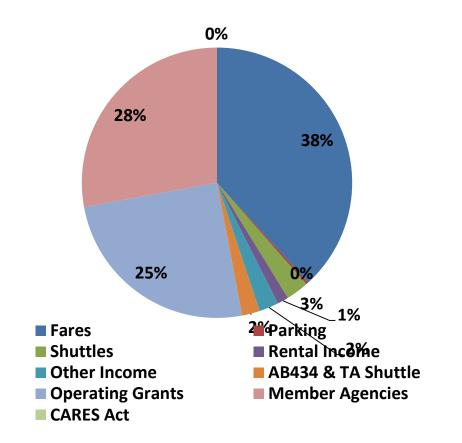
Rail Ops	\$85.1
Security Services	6.7
Shuttle Services	4.1
Fuel	5.9
Timetables & Tickets	0.1
Insurance	6.4
Facilities and Equip Maint	5.4
Utilities	2.1
Maint & Services	1.6
Administrative	24.7
Long-term debt	<u>2.4</u>
Total Expenses	\$144.5





FY2021 Q3 and Q4 Proposed Revenues

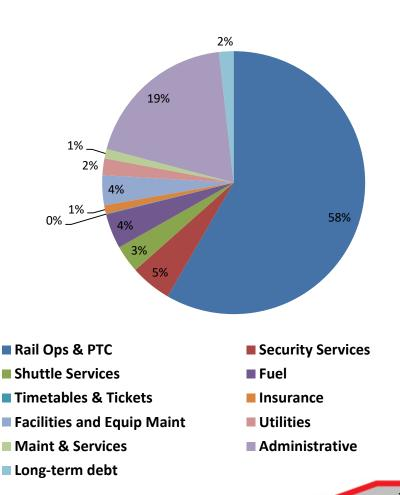
Fares	\$15.6
Parking	0.1
Shuttles	1.1
Rental Income	0.5
Other Income	1.0
AB434 & TA Shuttle	0.9
Operating Grants	10.3
Member Agencies	11.4
CARES Act	<u>0</u>
Total Revenue	\$40.9





FY2021 Q3 and Q4 Proposed Expenses

Rail Ops	\$38.8
Security Services	3.3
Shuttle Services	2.2
Fuel	2.9
Timetables & Tickets	0.1
Insurance	0.7
Facilities and Equip Maint	2.4
Utilities	1.4
Maint & Services	0.7
Administrative	12.7
Long-term debt	<u>1.2</u>
Total Expenses	\$66.4



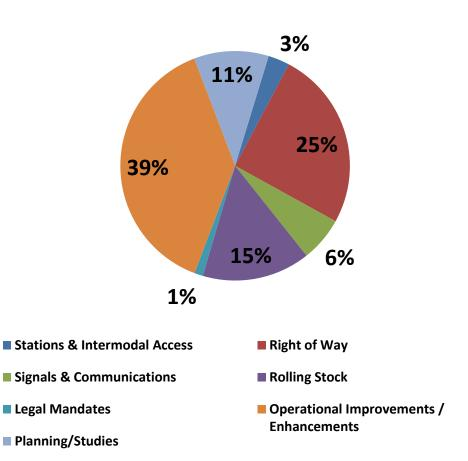


FY2021 Proposed Capital Budget

(in \$ millions)

SOGR

Stations & Intermodal Access	\$2.1
Right of Way	20.9
Signals & Communications	5.2
Rolling Stock	12.6
Legal Mandates Operational Improvements /	1.0
Enhancements	31.8
Planning/Studies	<u>8.7</u>
Total	\$82.3





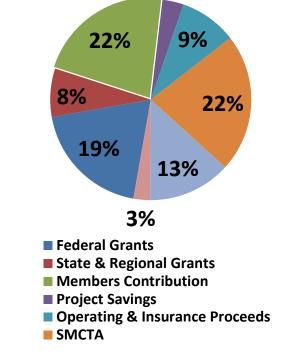
FY2021 Capital Projects with Federal Funds De-allocated to Operating (\$2.22 million)

- San Francisquito Creek Bridge Replacement \$400,000
- System-wide Track Rehab SOGR \$520,000
- Caltrain Communication System SOGR –\$700,000
- Rail Network Maintenance \$100,000
- Clipper Next Gen Validators Site Prep –\$500,000

Caltrain

Funding Plan for Proposed FY2021 Capital Budget (in \$ millions)

Federal Grants*	\$16.0
State & Regional Grants	6.4
Members Contribution**	18.0
Project Savings	2.8
Operating & Insurance Proceeds	7.6
SMCTA	18.3
Unfunded Board Authority	11.0
Other	<u>2.2</u>
Total	\$82.3



3%

^{*}Net of \$2.2 de-obligated federal fund to Operating

^{**\$6.0}M contribution from each member



Next Steps

- Adoption of Q3 and Q4 budget, balanced on implementation of gap closing measures and borrowing
- Service changes implemented in December
- Development of FY22 budget, heavily reliant on Measure RR
- Implementation of capital markets transactions
- Any additional federal/state funding relieves pressure on Measure RR as source of funds