



Caltrain

Caltrain Electrification Update

Bike Advisory Committee August 24, 2017



Construction Update

Peninsula Corridor Electrification Project





Field Work Status

| Work Completed to Date | Utility Survey Geotechnical Investigations Soil Resistivity Testing Site Surveys Disposal of Soil from Geotechnical Investigations Signal Cable Inspections |
|----------------------------------|--|
| Work In Progress and Upcoming | OCS Foundation Potholing Signal Cable Potholing Tree Pruning and Removal OCS Foundation Construction |
| Future Work | Overhead Utility Relocation OCS Pole Installation OCS Wire Installation |







Pole Foundation Work


Will take place on and off track



Above: DrillTech on track foundation train

Right: Drilltech offtrack OCS Drill Rig









OCS Wire Installation

Will take place on-track











Construction Impacts

- Daytime work and night work from 8 p.m.- 6 a.m.
- Some 24 hour weekend work
- Crews will utilize acoustical barrier blankets and position lights away from homes
- Dedicated hotline for construction complaints







Ongoing Public Outreach

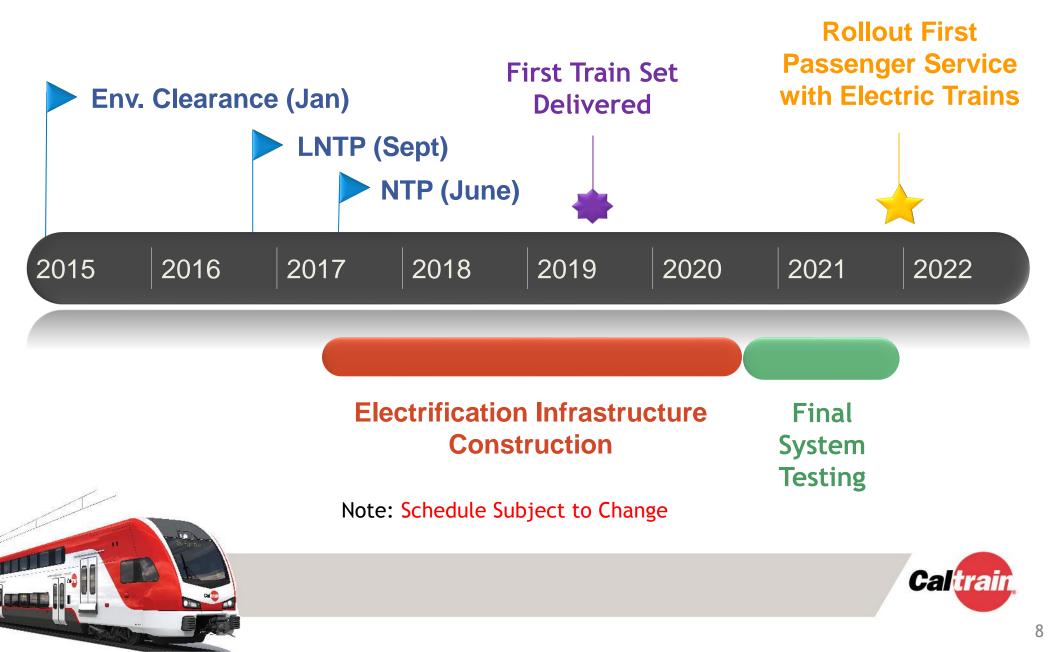
- Weekly Updates
 - Visit caltrain.com/pcepconstruction
- Pre-Construction Community Meetings
 - July 13: San Bruno and South San Francisco area
 - August 23: Millbrae and Burlingame area
- Hotline: 650-399-9659
- Construction Outreach Office, M-F, 9:00 am to 6:00 pm







Schedule



Electric Train Design Seats

Cal/lod

Peninsula Corridor Electrification Project



Caltrain



EMU Seat Outreach

- Public Poll from July 20 to July 28
- Over 2,500 votes
- Station Outreach with Seat Samples

| DATE | STATION | CITY |
|---------|------------------------|---------------|
| July 24 | 4 th & King | San Francisco |
| July 25 | San Mateo | San Mateo |
| July 28 | Diridon | San Jose |









Option A: 60.3% Option B: 39.7%



www.CalModTrains.com





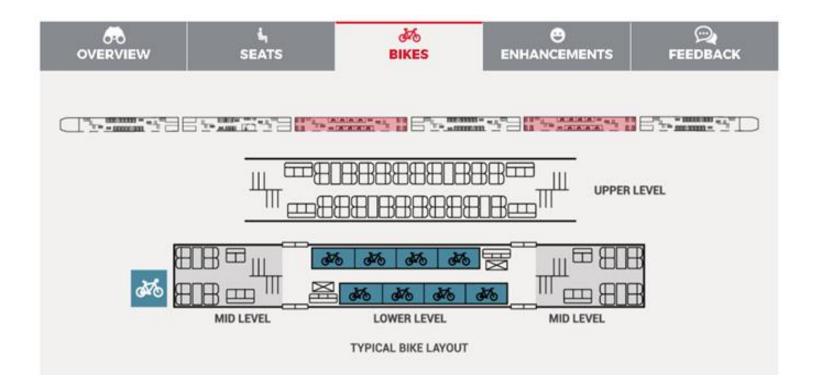
Electric Train Design Bike Car Configuration

Peninsula Corridor Electrification Project





Bike Car Configuration









Why Two Bike Cars v. Three Trainset Parameters

- 2 bike cars: 5' longer on lower level
- 2 cab cars: Smaller interior lower level seating area
- 1 passenger-only car: shorter than bike cars
 - not equal exchange of bike racks and seats (not seat neutral)





Why Two Bike Cars v. Three Trainset Parameters - Load

- Length of train/cars/configuration dependent on number of factors, including load
- 2 bike cars can be longer because no electrical equipment on either side of car
- 1 passenger car has denser weight with electrical equipment on both sides of car





Why Two Bike Cars v.Three Seat Loss

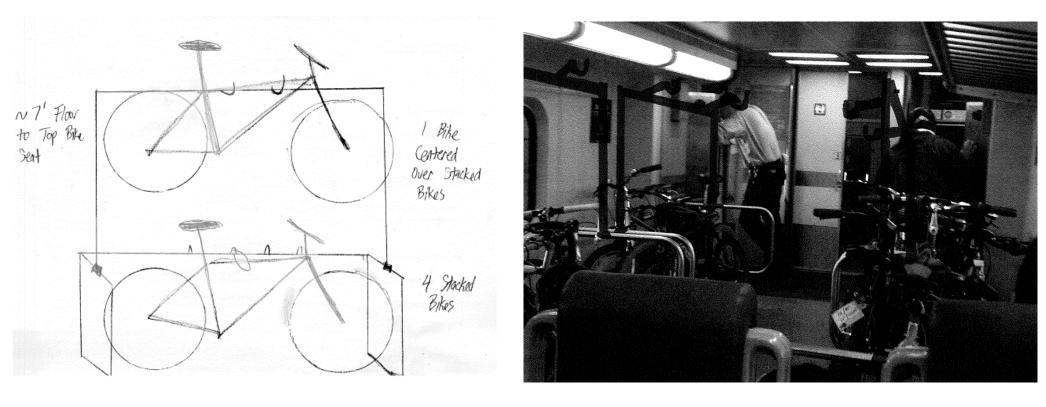
- Current trains at or above capacity at peak hour
- Federal funding dependent on 10% capacity increase
- 3 bike cars = loss of 10 seats per trainset
 > not meet requirement for funding







Exploration of Other Designs









Security Reported Bike Thefts: 2016

- 110 total bike theft cases reported.
- 31% of occurred at the Palo Alto Caltrain Station
- Only 1 occurred onboard a train
- Does not include unreported thefts.



Information furnished by Sheriff's Office, Transit Police Bureau





Bike Car Security

- 10 security cameras in lower and mid level of each car
- Staff exploring monitor capabilities: Fall
- Mock-up of closed loop possibility: Fall
- Locking bike
 - To train: No
 - To itself: will explore







Electric Train Design Onboard Bike Storage

Peninsula Corridor Electrification Project





Comparison Table for Poll

| Option | Capacity | Benefits | Constraints |
|------------------------|---|--|--|
| Option 1 - Stacking | 72 bikes/train set 12.5% increase from today (per peak hour, per direction) | More capacity Accommodates greater variety of bike types Similar to current system | Unless top bike, may need to move / shuffle others to access |
| Option 2 - Hybrid | 68 bikes/train set 8.3% increase from today (per peak hour, per direction) | Provides option that avoids stacking / shuffling of bikes | Less capacity New concept not currently in use May limit types of bikes accommodated |




From www.CalModTrains.com





EMU Onboard Bike Storage Outreach

- Public Poll from August 8 to September 1
- Station Outreach with Samples





EMU Onboard Bike Storage Outreach Events

| Date | Time | Event |
|-------------------------|---|---|
| August 8 | 9:00 a.m - 6:00 p.m. | Silicon Valley Bike Summit Mt. View |
| August 9 & 10 | 7:30 a.m 7:00 p.m. | 4 th & King Station outreach |
| August 14 | 4:30 p.m 6:30 p.m. | Redwood City Station outreach |
| August 15 | 4:30 p.m 7:00 p.m. | Palo Alto Station outreach |
| August 16 | 5:30 p.m 8:00 p.m. | Menlo Park Block Party |
| August 22 to Sept. 1 | 9:00 a.m 6:00 p.m. Monday through Friday | Project Outreach Office 2121 S. El Camino, San Mateo |
| August 24 | 5:45 p.m. | Bicycle Advisory Committee |



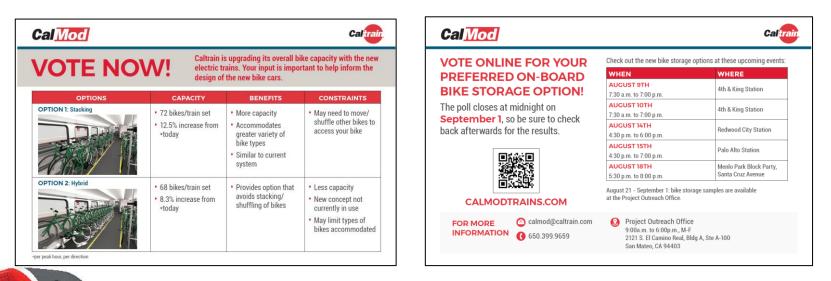




EMU Onboard Bike Storage Outreach Continued

- Coordination with Bike Coalitions
- Flyer for bike car and events
- Social Media

T







EMU Onboard Bike Storage Outreach

Videos of hybrid user experience



View @Caltrain Twitter





EMU Onboard Bike Storage Written Comments

- Hybrid preference = 24%
 - Voters who favored the hybrid option mostly preferred it because of easy storage.
 - A few commenters stated they do not like other riders handling their bikes or that their bikes get scratched with the stacking option.
- Stacked preference = 24%
 - Some people who chose the stacking option preferred it due to current capacity issues.
 - A few commented that it was easier to store their bikes with the bungees.







EMU Onboard Bike Storage Written Comments cont.

- Other = 36%
 - Some commenters inquired about hanging racks and if they will be part of either option.
 - Some people want a combination of both the hybrid and stacking options in different parts of the train.
- Bike theft = 16%
 - There is concern over bike theft in general and the effectiveness of cameras to prevent it.
 - A few commenters prefer to have seats in close proximity to bikes for added vigilance







Mid-Poll Update

- Option 1 (Stacking): 31.7%
- Option 2 (Hybrid): 68.3%
- Total voted: 1296

| Question: Which onboard bike storage option do you prefer? | | | | | |
|--|-------|---------|--|--|--|
| Answer | Votes | Percent | | | |
| Option 1 - Stacking | 411 | 31.7 % | | | |
| Option 2 - Hybrid | 885 | 68.3 % | | | |



As of August 23, 2017





Timeline Overview

- Samples Arrive: early August 2017
- Public feedback paired with technical analysis: ongoing
- Outreach Events. Poll, Social/Media: August 8 to September 1, 2017
- BAC Special Meeting: August 24, 2017
- Determination: September 2017







Test Samples & Outreach Discussion



